

## **FOREWORD**

#### By Dr. Rajiv Shah Administrator, USAID

This lune, we mark the second anniversary of the Child Survival Call to Action, when the world came together to craft a global goal to end preventable child deaths by 2035. In the last two years, we pioneered a new approach that has empowered partner countries to achieve this aspiration by leading with robust business plans and evidence-based report cards. With a strong foundation in place, now is the time for the global community to mobilize around results-oriented country action plans to realize a world where every child everywhere lives to celebrate his or her 5th birthday.

Since the beginning of the Obama Administration, the U.S. has invested \$13 billion in global child and maternal survival. Emblematic of the strong bipartisan legacy of American leadership in global health, this commitment represents a 56% increase in annual funding since 2008. Most importantly, we have aligned our resources in priority countries and toward life-saving interventions that have the greatest impact on mortality. We have focused on the 24 countries — primarily in sub-Saharan Africa and South Asia — that account for 70% of child and maternal deaths and half of the unmet need for family planning.

Over the last 18 months, we have undertaken an ambitious review of every dollar USAID spends preventing child and maternal mortality in these 24 countries to identify inefficiencies and accelerate reductions in child and maternal mortality. This report outlines

the results of this review. It demonstrates how we are advancing President Obama's commitment with a smart, strategic, and cost-effective approach that will bend the curve of progress, even in a time of global fiscal restraint.

Ending preventable child and maternal deaths will require more than resources. It requires a new model of development that harnesses the power of science and business to push the boundaries of possibility. In South Asia, for example, we supported randomized control trials and feasibility studies demonstrating that chlorhexidine could cut newborn mortality by 23%. We partnered with a local Nepali pharmaceutical company and community health workers to deliver the life-saving antiseptic to expectant mothers. Today, efforts to introduce it are underway in 15 other countries.

Through Saving Lives at Birth: A Grand Challenge for Development, we are investing in 59 global health innovations just like chlorhexidine that are already having an impact on the ground — from stopping the transmission of HIV/ AIDS to infants to helping newborns take their first breath.

The results worldwide have been extraordinary. In two years alone, we have helped achieve an eight percent reduction in under-five mortality in the 24 focus countries, saving 500,000 lives. Maternal mortality has fallen by half in these same countries over two decades. Global donor funding for child and maternal survival has increased at an annualized rate of 14% over the

past decade, while more than twothirds of the 24 priority countries spent a greater proportion of general government expenditure on health in 2012 than they did 10 years prior.

We are proud of this progress, but more must be done to ensure every child survives and thrives and no mother dies from preventable causes as a consequence of pregnancy and childbirth. We need our partners to join with us and align their investments with country-owned plans that focus on delivering results for the most vulnerable families in the most vulnerable communities. By accelerating our rate of progress together, we can save the lives of 15 million children and nearly 600,000 women by 2020.

Reaching this goal is only possible if we increase access to voluntary family planning, enabling couples to act on the choice to have smaller families and invest more in the health and well-being of each child. When couples have smaller families, children grow up healthier and economies flourish.

Two years in a row, President Obama has called upon us in his State of the Union address to join the world in ending extreme poverty and its most devastating consequences — child hunger and child death — in the next two decades. It is an ambitious but achievable vision. With a clear path for action, we can deliver on this fundamental human aspiration and usher in one of the greatest contributions to progress in history.


# **ACTING ON THE CALL:**

Ending Preventable Child and Maternal Deaths Report June 2014

#### **CONTENTS**

II.         Introduction: Issuing the Call         6           Child Survival: Call to Action and A Promise Renewed         6           III.         Acting on the Call: 24 Country Action Plans         14           Afghanistan         18           Bangladesh         20           Democratic Republic of Congo         22           Ethiopia         24           Ghana         26           Hait         28           India         30           Indonesia         30           Kenya         34           Liberia         36           Madagascar         36           Malawi         40           Mali         42           Mozambique         44           Nepal         46           Nigeria         48           Pakistan         50           Rwanda         52           Senegal         54           South Sudan         58           Tazania         58           Uganda         60           Yemen         52           Zambia         64           IV. Acting on the Call: Sharpening the Focus on Bottlenecks by UNICEF         66           V.	I.	List of Acronyms	5
III.       Acting on the Call: 24 Country Action Plans       14         Afghanistan       18         Bangladesh       20         Democratic Republic of Congo       22         Ethiopia       24         Ghana       26         Haiti       28         India       30         Indonesia       32         Kenya       34         Überia       36         Madagascar       36         Malawi       40         Mozambique       44         Nigeria       48         Pakistan       50         Rwanda       52         Senegal       54         South Sudan       56         Tanzania       58         Uganda       60         Yemen       62         Zambia       64         IV.       Acting on the Call: Sharpening the Focus on Bottlenecks by UNICEF       66         V.       Acting on the Call: Technical Approaches to Proven Interventions by USAID       80         Newborn       82         Immunization       86         Prevention and Treatment of Childhood Illness       99         Nutrition       93	II.		. 6
Bangladesh         20           Democratic Republic of Congo         22           Ethiopia         24           Ghana         26           Halti         28           India         30           Indonesia         32           Kenya         34           Liberia         36           Madagascar         38           Malawi         40           Mali         42           Mozambique         44           Nigeria         48           Pakistan         50           Rwanda         52           Senegal         54           South Sudan         56           Tanzania         58           Uganda         60           Yemen         62           Zambia         64           IV         Acting on the Call: Sharpening the Focus on Bottlenecks by UNICEF         66           V.         Acting on the Call: Technical Approaches to Proven Interventions by USAID         80           Newborn         80           Immunization         86           Prevention and Treatment of Childhood Illness         89           Nutrition         93	III.	Acting on the Call: 24 Country Action Plans	. 14
Democratic Republic of Congo         22           Ethiopia         24           Ghana         26           Haiti         28           India         30           Indonesia         32           Kenya         34           Liberia         36           Madagascar         38           Malawi         40           Mali         42           Mozambique         44           Nepal         46           Nigeria         48           Pakistan         50           Rwanda         52           Senegal         54           South Sudan         56           Tanzania         58           Uganda         60           Yemen         62           Zambia         64           IV. Acting on the Call: Sharpening the Focus on Bottlenecks by UNICEF         66           V. Acting on the Call: Technical Approaches to Proven Interventions by USAID         80           Newborn         82           Immunization         86           Prevention and Treatment of Childhood Illness         89           Nutrition         93           Maternal Health         97 <td></td> <td><u> </u></td> <td></td>		<u> </u>	
Ethiopia         24           Ghana         26           Halti         28           India         30           Indonesia         32           Kenya         34           Liberia         36           Madagascar         38           Malawi         40           Mozambique         44           Nepal         46           Nigeria         48           Pakistan         50           Rwanda         52           Senegal         54           South Sudan         56           Tanzania         58           Uganda         60           Yemen         62           Zambia         64           IV. Acting on the Call: Sharpening the Focus on Bottlenecks by UNICEF         66           V. Acting on the Call: Technical Approaches to Proven Interventions by USAID         80           Newborn         82           Immunization         86           Prevention and Treatment of Childhood Illness         89           Nutrition         93           Maternal Health         97           Family Planning         101           Ensuring Healthy Behaviors			
Ghana         26           Hafti         28           India         30           Indonesia         32           Kenya         34           Liberia         36           Madagascar         38           Malawi         40           Mali         42           Mozambique         44           Nigeria         48           Pakistan         50           Rwanda         52           Senegal         54           South Sudan         56           Tanzania         58           Uganda         60           Yemen         62           Zambia         64           IV. Acting on the Call: Sharpening the Focus on Bottlenecks by UNICEF         66           V. Acting on the Call: Technical Approaches to Proven Interventions by USAID         80           Newborn         82           Immunization         86           Prevention and Treatment of Childhood Illness         89           Nutrition         93           Maternal Health         97           Family Planning         101           Ensuring Healthy Behaviors         107           Water, Sanitation, an			
Haiti       28         India       30         Indonesia       32         Kerya       34         Liberia       36         Madagascar       38         Malawi       40         Mali       42         Mozambique       44         Nepal       46         Nigeria       48         Pakistan       50         Rwanda       52         Senegal       54         South Sudan       56         Tanzania       58         Uganda       60         Yemen       62         Zambia       64         IV. Acting on the Call: Sharpening the Focus on Bottlenecks by UNICEF       66         V. Acting on the Call: Sharpening the Focus on Bottlenecks by UNICEF       66         V. Acting on the Call: Technical Approaches to Proven Interventions by USAID       80         Newborn       82         Immunization       86         Prevention and Treatment of Childhood Illness       89         Nutrition       93         Maternal Health       97         Family Planning       101         Ensuring Healthy Behaviors       107         Wate			
India         30           Indonesia         32           Kenya         34           Liberia         36           Madagascar         38           Malawi         40           Mali         42           Mozambique         44           Nepal         46           Nigeria         48           Palsistan         50           Rwanda         52           Senegal         54           South Sudan         56           Tanzania         58           Uganda         60           Yemen         62           Zambia         64           IV.         Acting on the Call: Sharpening the Focus on Bottlenecks by UNICEF         66           V.         Acting on the Call: Technical Approaches to Proven Interventions by USAID         80           Newborn         82           Immunization         86           Prevention and Treatment of Childhood Illness         89           Nutrition         93           Maternal Health         97           Family Planning         101           Ensuring Healthy Behaviors         107           Water, Sanitation, and Hygiene			
Indonesia         32           Kerya         34           Liberia         36           Madagascar         38           Malawi         40           Mali         42           Mozambique         44           Nigeria         48           Pakistan         50           Rwanda         50           Senegal         52           Senegal         54           South Sudan         56           Tanzania         58           Uganda         60           Yemen         62           Zambia         64           IV. Acting on the Call: Sharpening the Focus on Bottlenecks by UNICEF         66           V. Acting on the Call: Technical Approaches to Proven Interventions by USAID         80           Newborn         82           Immunization         86           Prevention and Treatment of Childhood Illness         89           Nutrition         93           Maternal Health         97           Family Planning         101           Ensuring Healthy Behaviors         107           Water, Sanitation, and Hygiene         111           VI. Conclusion         111			
Kenya       34         Liberia       36         Madagascar       38         Malawi       40         Mali       42         Mozambique       44         Nepal       46         Nigeria       48         Pakistan       50         Rwanda       52         Senegal       54         South Sudan       56         Tanzania       58         Uganda       60         Yemen       62         Zambia       64         IV. Acting on the Call: Sharpening the Focus on Bottlenecks by UNICEF       66         V. Acting on the Call: Technical Approaches to Proven Interventions by USAID       80         Newborn       82         Immunization       86         Prevention and Treatment of Childhood Illness       89         Nutrition       93         Maternal Health       97         Family Planning       101         Ensuring Healthy Behaviors       107         Water, Sanitation, and Hygiene       111         VI. Conclusion       114         Acknowledgements       116			
Libéria       36         Madagascar       38         Malawi       40         Mali       42         Mozambique       44         Nepal       46         Nigeria       48         Pakistan       50         Rwanda       52         Senegal       54         South Sudan       56         Tanzania       58         Uganda       60         Yemen       62         Zambia       64         IV. Acting on the Call: Sharpening the Focus on Bottlenecks by UNICEF       66         V. Acting on the Call: Technical Approaches to Proven Interventions by USAID       80         Newborn       82         Immunization       86         Prevention and Treatment of Childhood Illness       89         Nutrition       93         Maternal Health       97         Family Planning       101         Ensuring Healthy Behaviors       107         Water, Sanitation, and Hygiene       111         VI. Conclusion       114         Acknowledgements       116			
Madagascar       38         Malawi       40         Mali       42         Mozambique       44         Nepal       46         Nigeria       48         Pakistan       50         Rwanda       52         Senegal       54         South Sudan       56         Tanzania       58         Uganda       60         Yemen       62         Zambia       64         IV. Acting on the Call: Sharpening the Focus on Bottlenecks by UNICEF       66         V. Acting on the Call: Technical Approaches to Proven Interventions by USAID       80         Newborn       82         Immunization       86         Prevention and Treatment of Childhood Illness       89         Nutrition       93         Maternal Health       97         Family Planning       101         Ensuring Healthy Behaviors       107         Water, Sanitation, and Hygiene       111         VI. Conclusion       114         Acknowledgements       116			
Malawi       40         Mali       42         Mozambique       44         Nepal       46         Nigeria       48         Pakistan       50         Rwanda       52         Senegal       54         South Sudan       56         Tanzania       58         Uganda       60         Yemen       62         Zambia       64         IV. Acting on the Call: Sharpening the Focus on Bottlenecks by UNICEF       66         V. Acting on the Call: Technical Approaches to Proven Interventions by USAID       80         Newborn       82         Immunization       86         Prevention and Treatment of Childhood Illness       89         Nutrition       93         Maternal Health       97         Family Planning       101         Ensuring Healthy Behaviors       107         Water, Sanitation, and Hygiene       111         VI. Conclusion       114         Acknowledgements       116			
Mali       42         Mozambique       44         Nepal       46         Nigeria       48         Pakistan       50         Rwanda       52         Senegal       54         South Sudan       56         Tanzania       58         Uganda       60         Yemen       62         Zambia       64         IV. Acting on the Call: Sharpening the Focus on Bottlenecks by UNICEF       66         V. Acting on the Call: Technical Approaches to Proven Interventions by USAID       80         Newborn       82         Immunization       86         Prevention and Treatment of Childhood Illness       89         Nutrition       93         Maternal Health       97         Family Planning       101         Ensuring Healthy Behaviors       107         Water, Sanitation, and Hygiene       111         VI. Conclusion       114         Acknowledgements       116		<u> </u>	
Mozambique       44         Nepal       46         Nigeria       48         Pakistan       50         Rwanda       52         Senegal       54         South Sudan       56         Tanzania       58         Uganda       60         Yemen       62         Zambia       64         IV. Acting on the Call: Sharpening the Focus on Bottlenecks by UNICEF       66         V. Acting on the Call: Technical Approaches to Proven Interventions by USAID       80         Newborn       82         Immunization       82         Prevention and Treatment of Childhood Illness       89         Nutrition       93         Maternal Health       97         Family Planning       101         Ensuring Healthy Behaviors       107         Water, Sanitation, and Hygiene       111         VI. Conclusion       114         Acknowledgements       116			
Nepal       46         Nigeria       48         Pakistan       50         Rwanda       52         Senegal       54         South Sudan       56         Tanzania       58         Uganda       60         Yemen       62         Zambia       64         IV. Acting on the Call: Sharpening the Focus on Bottlenecks by UNICEF       66         V. Acting on the Call: Technical Approaches to Proven Interventions by USAID       80         Newborn       82         Immunization       86         Prevention and Treatment of Childhood Illness       89         Nutrition       93         Maternal Health       97         Family Planning       101         Ensuring Healthy Behaviors       107         Water, Sanitation, and Hygiene       111         VI. Conclusion       114         Acknowledgements       116			
Nigeria       48         Pakistan       50         Rwanda       52         Senegal       54         South Sudan       56         Tanzania       58         Uganda       60         Yemen       62         Zambia       64         IV. Acting on the Call: Sharpening the Focus on Bottlenecks by UNICEF       66         V. Acting on the Call: Technical Approaches to Proven Interventions by USAID       80         Newborn       82         Immunization       86         Prevention and Treatment of Childhood Illness       89         Nutrition       93         Maternal Health       97         Family Planning       101         Ensuring Healthy Behaviors       107         Water, Sanitation, and Hygiene       111         VI. Conclusion       114         Acknowledgements       116		·	
Pakistan         50           Rwanda         52           Senegal         54           South Sudan         56           Tanzania         58           Uganda         60           Yemen         62           Zambia         64           IV. Acting on the Call: Sharpening the Focus on Bottlenecks by UNICEF         66           V. Acting on the Call: Technical Approaches to Proven Interventions by USAID         80           Newborn         82           Immunization         86           Prevention and Treatment of Childhood Illness         89           Nutrition         93           Maternal Health         97           Family Planning         101           Ensuring Healthy Behaviors         107           Water, Sanitation, and Hygiene         111           VI. Conclusion         114           Acknowledgements         116			
Rwanda       52         Senegal       54         South Sudan       56         Tanzania       58         Uganda       60         Yemen       62         Zambia       64         IV. Acting on the Call: Sharpening the Focus on Bottlenecks by UNICEF       66         V. Acting on the Call: Technical Approaches to Proven Interventions by USAID       80         Newborn       82         Immunization       86         Prevention and Treatment of Childhood Illness       89         Nutrition       93         Maternal Health       97         Family Planning       101         Ensuring Healthy Behaviors       101         Water, Sanitation, and Hygiene       111         VI. Conclusion       114         Acknowledgements       116			
Senegal       54         South Sudan       56         Tanzania       58         Uganda       60         Yemen       62         Zambia       64         IV. Acting on the Call: Sharpening the Focus on Bottlenecks by UNICEF       66         V. Acting on the Call: Technical Approaches to Proven Interventions by USAID       80         Newborn       82         Immunization       86         Prevention and Treatment of Childhood Illness       89         Nutrition       93         Maternal Health       97         Family Planning       101         Ensuring Healthy Behaviors       107         Water, Sanitation, and Hygiene       111         VI. Conclusion       114         Acknowledgements       116			
South Sudan         56           Tanzania         58           Uganda         60           Yemen         62           Zambia         64           IV. Acting on the Call: Sharpening the Focus on Bottlenecks by UNICEF         66           V. Acting on the Call: Technical Approaches to Proven Interventions by USAID         80           Newborn         82           Immunization         86           Prevention and Treatment of Childhood Illness         89           Nutrition         93           Maternal Health         97           Family Planning         101           Ensuring Healthy Behaviors         107           Water, Sanitation, and Hygiene         111           VI. Conclusion         114           Acknowledgements         116			
Tanzania       58         Uganda       60         Yemen       62         Zambia       64         IV. Acting on the Call: Sharpening the Focus on Bottlenecks by UNICEF       66         V. Acting on the Call: Technical Approaches to Proven Interventions by USAID       80         Newborn       82         Immunization       86         Prevention and Treatment of Childhood Illness       89         Nutrition       93         Maternal Health       97         Family Planning       101         Ensuring Healthy Behaviors       107         Water, Sanitation, and Hygiene       111         VI. Conclusion       114         Acknowledgements       116		<u> </u>	
Uganda       60         Yemen       62         Zambia       64         IV. Acting on the Call: Sharpening the Focus on Bottlenecks by UNICEF       66         V. Acting on the Call: Technical Approaches to Proven Interventions by USAID       80         Newborn       82         Immunization       86         Prevention and Treatment of Childhood Illness       89         Nutrition       93         Maternal Health       97         Family Planning       101         Ensuring Healthy Behaviors       107         Water, Sanitation, and Hygiene       111         VI. Conclusion       114         Acknowledgements       116			
Yemen62Zambia64IV. Acting on the Call: Sharpening the Focus on Bottlenecks by UNICEF66V. Acting on the Call: Technical Approaches to Proven Interventions by USAID80Newborn82Immunization86Prevention and Treatment of Childhood Illness89Nutrition93Maternal Health97Family Planning101Ensuring Healthy Behaviors107Water, Sanitation, and Hygiene111VI. Conclusion114Acknowledgements116			
Zambia64IV. Acting on the Call: Sharpening the Focus on Bottlenecks by UNICEF66V. Acting on the Call: Technical Approaches to Proven Interventions by USAID80Newborn82Immunization86Prevention and Treatment of Childhood Illness89Nutrition93Maternal Health97Family Planning101Ensuring Healthy Behaviors107Water, Sanitation, and Hygiene111VI. Conclusion114Acknowledgements116		<u> </u>	
IV.Acting on the Call: Sharpening the Focus on Bottlenecks by UNICEF66V.Acting on the Call: Technical Approaches to Proven Interventions by USAID80Newborn82Immunization86Prevention and Treatment of Childhood Illness89Nutrition93Maternal Health97Family Planning101Ensuring Healthy Behaviors107Water, Sanitation, and Hygiene111VI.Conclusion114Acknowledgements116			
V. Acting on the Call: Technical Approaches to Proven Interventions by USAID80Newborn82Immunization86Prevention and Treatment of Childhood Illness89Nutrition93Maternal Health97Family Planning101Ensuring Healthy Behaviors107Water, Sanitation, and Hygiene111VI. Conclusion114Acknowledgements116			
Newborn 82 Immunization 86 Prevention and Treatment of Childhood Illness 89 Nutrition 93 Maternal Health 97 Family Planning 101 Ensuring Healthy Behaviors 107 Water, Sanitation, and Hygiene 111  VI. Conclusion 114 Acknowledgements 116	IV.		
Immunization86Prevention and Treatment of Childhood Illness89Nutrition93Maternal Health97Family Planning101Ensuring Healthy Behaviors107Water, Sanitation, and Hygiene111VI. Conclusion114Acknowledgements116	V.		
Prevention and Treatment of Childhood Illness 89 Nutrition 93 Maternal Health 97 Family Planning 101 Ensuring Healthy Behaviors 107 Water, Sanitation, and Hygiene 111  VI. Conclusion 114 Acknowledgements 116			
Nutrition       93         Maternal Health       97         Family Planning       101         Ensuring Healthy Behaviors       107         Water, Sanitation, and Hygiene       111         VI. Conclusion       114         Acknowledgements       116			
Maternal Health97Family Planning101Ensuring Healthy Behaviors107Water, Sanitation, and Hygiene111VI. Conclusion114Acknowledgements116			
Family Planning Ensuring Healthy Behaviors Water, Sanitation, and Hygiene  VI. Conclusion Acknowledgements  101  107  107  107  108  109  109  110  110  110  110  110			
Ensuring Healthy Behaviors 107 Water, Sanitation, and Hygiene 111  VI. Conclusion 114 Acknowledgements 116			
Water, Sanitation, and Hygiene III  VI. Conclusion II4  Acknowledgements II6			
VI. Conclusion   114 Acknowledgements   116			
Acknowledgements		Water, Sanitation, and Hygiene	
· ·	VI.	Conclusion	114
VII. Annex A: Data Sources and Methodology		Acknowledgements	116
0/	VII.	Annex A: Data Sources and Methodology	117
VIII. Annex B:Award Data: Tables on Principal USAID Awards by Country	VIII		177

































































## **ACRONYMS**

**APR** A Promised Renewed

**ARV** Antiretroviral

**CATS** Community Approaches to Total Sanitation

**CDC** Centers for Disease Control and Prevention

**CHWs** Community health workers

**CPR** Contraceptive prevalence rate

**DHS** Demographic and Health Surveys

DTP3 Diphtheria, tetanus, pertussis

**EPCMD** Ending preventable child and maternal deaths

FTF Feed the Future

**iCCM** Integrated community case management

**IDA** International Development Association

**IDB** United States Census Bureau's International Database

**IGME** Interagency Group for Child Mortality Estimation

**IHME** Institute for Health Metrics and Evaluation

**LiST** Lives Saved Tool

MDGs Millennium Development Goals

MMR Maternal mortality ratio

MNCH Maternal, newborn, and child health

**MOH** Ministry of Health

**NGOs** Non-governmental organizations

**ORS** Oral rehydration solution

**ORT** Oral rehydration therapy

**PEPFAR** President's Emergency Plan for AIDS Relief

PMI President's Malaria Initiative

**PMTCT** Prevention of mother-to-child-transmission [of HIV]

RMNCH Reproductive, maternal, newborn, and child health

**SUN** Scaling up nutrition

**TB** Tuberculosis

**UNAIDS** The Joint United Nations Programme on HIV and AIDs

**UNFPA** United Nations Population Fund

**UNICEF** United Nations Children's Fund

**USAID** United States Agency for International Development

WASH Water, Sanitation, and Hygiene

WHO World Health Organization

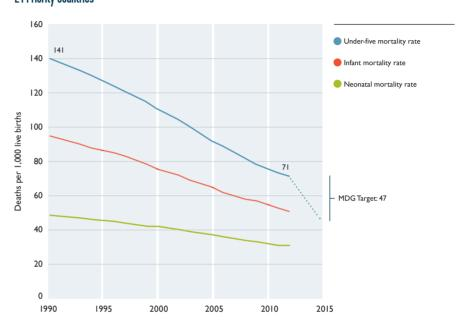
# INTRODUCTION: ISSUING THE CALL

#### A Child Survival Revolution

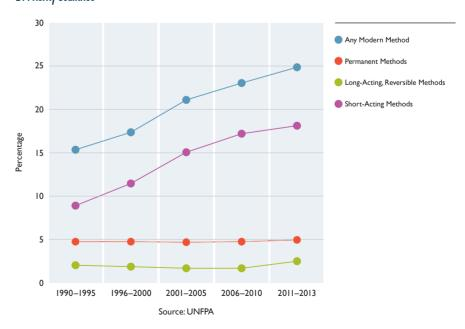
All women deserve to give birth safely, and all children — no matter where they are born — deserve the same chance to survive and thrive. Over the last 30 years, the global community has responded to the urgency of this mission, raising child and maternal survival to the top of the international development agenda. Just as the Green Revolution transformed agricultural production and prevented widespread famine, the child survival revolution is saving millions of lives and unleashing a virtuous cycle of progress and opportunity.

Working together over the last three decades, we have expanded coverage of voluntary family planning, dramatically improved access to new vaccines, integrated nutrition and hygiene into global health, and launched innovative public-private partnerships to extend our reach. Since 2010, the Helping Babies Breathe partnership has trained and equipped 130,000 health workers in 60 countries to provide life-saving resuscitation for newborns with asphyxia, with results in Tanzania showing a 47% reduction in early newborn mortality. From 1990 to 2012, the world achieved a 72% reduction in the risk of a child dying from pneumonia or diarrhea, thanks in part to the introduction of vaccines against rotavirus and pneumococcus and improvements in treatment — both advances supported by diverse public and private organizations, including USAID. Together with its partners, the President's Malaria Initiative contributed to the significant reduction in malaria mortality rates in children under five in Africa by an estimated 54% between 2000 and 2012.

# TARGET: UNDER-FIVE MORTALITY RATE 24 Priority Countries



## USE OF MODERN METHODS OF CONTRACEPTION 24 Priority Countries





All told, from 1990 to 2012, the total number of child deaths fell by 48% from 12.6 million to 6.6 million. In the last 20 years, nearly 100 million child lives have been spared, and the rate at which mortality is declining continues to accelerate. The total number of maternal deaths also decreased globally by 45% from 523,000 in 1990 to 289,000 in 2013.

By the time the Millennium Development Goals (MDGs) were adopted in 2000, the global community had recognized the fundamental connection between health and development, and the momentum surrounding the overall efforts to reduce child and maternal mortality only accelerated. In 2010, UN Secretary-General Ban Ki-moon launched Every Woman Every Child to present a roadmap for enhanced financing, strengthened policy, and improved service to address the major health challenges facing vulnerable women and children. As progress has advanced, so too has our definition of child survival, which has evolved over the last 30 years to include a more integrated picture of health, development, and well-being.

Despite this extraordinary progress, rates of child and maternal death remain unacceptably high. Hundreds of thousands of mothers continue to die during what should be a joyous moment in their lives, and millions of children die from causes we know how to prevent. Today, a woman's risk of dying from childbirth in sub-Saharan Africa is more than 47 times greater than in the United States.

### THE CALL TO ACTION'S FIVE STRATEGIC SHIFTS:

- Increase efforts in the countries that account for the largest share of under-five deaths
- · Reach the most underserved populations
- Target priority causes of mortality with innovation efforts and interventions poised to go to scale
- Invest beyond health programs to include empowering women and supporting an enabling environment
- Create transparency and mutual accountability at all levels, with strengthened commitment to common metrics for tracking progress

# A New Approach at the Call to Action

That is why, in June 2012, the Governments of Ethiopia, India, and the United States, in collaboration with UNICEF, hosted the "Child Survival: Call to Action." Designed to focus the disparate priorities of the global health community, the Call to Action set a single, comprehensive, and achievable goal: ending preventable child deaths by 2035. More than 175 countries and over 400 civil society and faith organizations signed a pledge in support. This global commitment became known as *A Promise Renewed* (APR).

Reenergizing the child survival movement, *A Promise Renewed* set a global goal of fewer than 20 deaths per thousand live births in all countries by the year 2035. It kicked off an effort to find agreement on a similar goal

of fewer than 50 maternal deaths per 100,000 live births by 2035. Recently, the global community came together at the World Health Assembly to endorse a global newborn action plan and set a target to reduce preventable newborn deaths to a global average of 7 deaths per 1,000 live births by 2035, and a national target of fewer than 10 deaths per 1,000 live births by 2035. Progress is underway for a related measure and benchmark for family planning.

Perhaps most importantly, APR outlined a modern new approach to child survival through five strategic shifts (see text box) and encouraged countries themselves to take the lead. Complementary efforts in family planning (London Summit on Family

## **LEADING BY EXAMPLE: PROGRESS SINCE A CALL TO ACTION**

Nigeria: October 2012: President Goodluck Jonathan launched *Saving One Million Lives*, a comprehensive initiative to scale up access to essential primary health services and commodities for Nigeria's women and children.

WHO Eastern Mediterranean Region: January 2013: After extensive consultation, Eastern Mediterranean Region member states identified greatest needs, created action plans, and selected priority countries. Ministers of Health meeting in Dubai committed to accelerate progress toward MDGs 4 and 5 in the region.

Ethiopia: January 2013: The Government of Ethiopia convened Ministers of Health, global health policy analysts, and technical experts from 20 African countries to review regional progress on child survival, take stock of lessons learned, call for greater accountability, and reaffirm commitment to reducing under-five mortality rates to fewer than 20 deaths per 1,000 live births.

India: February 2013: The Government of India held a high-level Child Survival forum with state policymakers, technical advisers, civil society organizations and private sector actors to launch the Reproductive Maternal Neonatal Child and Adolescent Health Strategy.

Zambia: April 2013: The First Lady of Zambia hosted a national launch of A Promise Renewed and unveiled a four-year road map that aims to save an average of 27,000 maternal and child lives per year.

Sierra Leone: May 2013: The government launched a national effort to accelerate a decline in maternal and child deaths and developed a scorecard with stakeholders to symbolize a commitment to tracking reproductive, maternal, newborn, and child health (RMNCH) interventions at subnational levels.

Democratic Republic of Congo: May 2013: Under A Promise Renewed, the DRC Ministry of Health launched the national acceleration framework to reduce infant and maternal mortality. The strategy sets out targets to reduce child mortality by 48% and maternal mortality by 31%, saving the lives of 430,000 children and 7,900 mothers over the next three years.

Senegal: July 2013: Senegal's Minister of Health launched *A Promise Renewed* in Dakar. The Ministry of Health aims to work with partners to save 10,000 children by the end of 2015.

Bangladesh: July 2013: The Government of Bangladesh pledged to end preventable child deaths by scaling-up interventions proven to address preventable causes of child mortality, with a special emphasis on newborn survival.

Liberia: July 2013: President Ellen Johnson Sirleaf launched A Promise Renewed: Committing to Child Survival in Liberia at a gathering of community leaders, health workers, government officials and development partners.

African Union Conference: August 2013: The Campaign for Accelerated Reduction of Maternal Mortality in Africa targeted cross-sectoral leadership to mobilize actions and build greater accountability and transparency for both child and maternal survival.

Latin America Regional Launch: September 2013: The Government of Panama hosted A *Promise Renewed*  for the Americas. The regional forum convened 26 Ministers of Health from the Latin America and Caribbean region joining seven international partners in signing the Declaration of Panama, reaffirming their commitment to end all preventable child and maternal deaths by 2035.

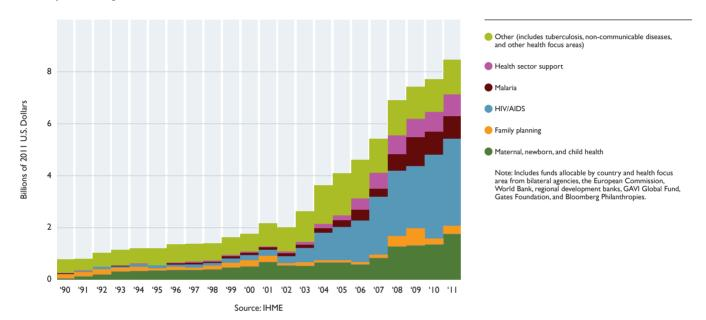
Benin: November 2013: The government launched a national effort in support of maternal and child survival.

Malawi: November 2013: In support of maternal, newborn, and child health, Vice President Khimbo Kachali launched Malawi's scorecard and highlighted the nation's sharpened plan, emphasizing newborn health.

Uganda: November 2013: Honorable Edward Kiwanuka Sekandi, Vice President of Uganda, unveiled a sharpened reproductive, maternal, newborn, and child health plan that aims to prevent an additional 40% of under-five deaths and 26% of maternal deaths by 2017.

Every African and Asian country listed here has also made a commitment to the FP2020 goal of enabling an additional 120 million women and girls to use contraceptives by 2020. Many other countries have held APR launches (Philippines, Peru, Côte d'Ivoire, Tanzania, and Yemen) or are considering launches later in 2014 (Afghanistan, Cameroon, Ghana, Indonesia, Kenya, Mali, Mozambique, Namibia, Nepal, and Pakistan).

## DEVELOPMENT ASSISTANCE FOR HEALTH, BY HEALTH FOCUS AREA 24 Priority Countries (Figure A)



Planning and Family Planning 2020<sup>1</sup>) and nutrition (Nutrition for Growth Compact) have significantly expanded the level of collaboration around critical child and maternal heath programming.

### Country Ownership

At the Call to Action, partner countries stepped forward to lead with energy and focus. Representatives from five countries that contribute to more than 50 percent of child deaths worldwide (India, Nigeria, Democratic Republic of the Congo, Pakistan, and

Ethiopia) made public commitments to change their practices to accelerate progress and bend the curve on reducing under-five deaths. To date, 16 countries have launched national efforts to improve maternal, newborn, and child survival and accelerate declines in preventable maternal, newborn, and child deaths. More are planning launches in their countries.

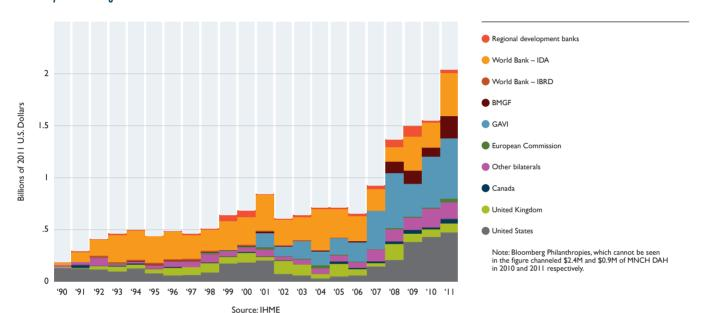
These countries have also sharpened national strategies, set national targets, and developed scorecards to track progress. They have identified target districts and communities where the highest rates of child and maternal deaths occur, and focused resources and energy on reducing those rates. Country scorecards are based on national priorities and planning processes, with appropriate indicators,

including indicators developed by the U.N. Commission on Information and Accountability for Women's and Children's Health, the Global Vaccine Action Plan, and the Countdown to 2015.

In Bangladesh, for instance, the government developed a five-year strategy and a results framework with indicators that have been fully agreed to by eight donors — guiding their efforts through a highly functional Donor Coordination Committee. Donors pool their resources through the World Bank and participate in annual program reviews and evaluations that are coordinated, transparent, and consistent with a shared vision based on the five-year plan.

At the London Summit on Family Planning, more than 20 governments made commitments to address the policy, financing, delivery, and socio-cultural barriers to women accessing contraceptive information, services, and supplies. Donors also pledged an additional US\$2.6 billion in funding in support of the Summit goal of enabling an additional 120 million women and girls to use contraceptives by 2020. This slobal commitment became known as FP2020.

## RECENT GROWTH IN DAH FOR MNCH COMES FROM INCREASES IN MULTIPLE CHANNELS 24 Priority Countries (Figure B)



#### Investing More in Health

Child and maternal survival is increasingly being recognized as a fiscal priority both globally and within countries themselves. Thanks to this momentum, government health expenditures have seen meaningful growth. Of the 24 countries examined in depth in the following sections of this report, 17 spent a greater proportion of general government expenditure on health in 2012 than they did ten years prior:

Meanwhile, donor health funding for maternal, newborn, and child heath grew at an annualized rate of 14% over the past decade. Combined family planning and maternal, newborn, and child health (MNCH) funding averaged approximately \$1.8 billion annually during the period 2008–2011, which

was 2.4 times greater than the annual average during the previous four years.

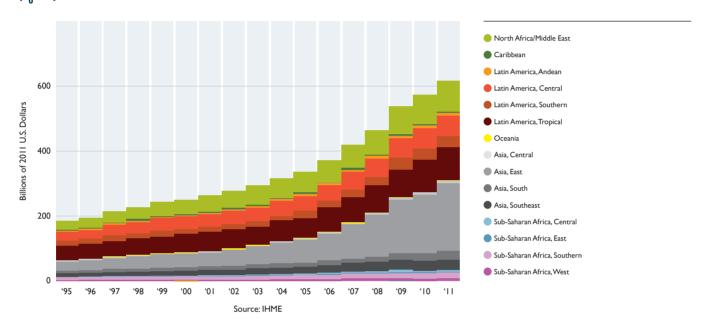
An overview of global health funding representing donor expenditures in health or development assistance for health for the 24 countries is presented in Figure A, by health area. The global health funding disbursed for MNCH includes spending on vaccinations, antenatal, postnatal, and maternal care, and other expenditures vital to maintaining the health of children and mothers. Sources of MNCH funding are shown in Figure B for the 24 countries<sup>2</sup>. MNCH spending totaled \$2.0 billion in these countries in 2011 — up from \$1.6 billion in 2010.

The growth throughout the period from 2006 to 2011 was driven by increases in spending by development partners, such as the United States, the GAVI Alliance, the Bill & Melinda Gates Foundation, and most recently by increases in the International Development Association (IDA) funding through the World Bank.

As reported by the Institute for Health Metrics and Evaluation (IHME) in Financing Global Health 2013, government health expenditure as a source has grown over time in all regions of the world. Levels of government health expenditure for all health focus areas are presented in Figure C. Governments in the Asia region spend the most on health, driven largely by spending by the Chinese government.

 $<sup>^2\,</sup>$  Data exclude funds from WHO, UNAIDS, UNFPA, and NGOs because these data could not be broken out by recipient country.

# VARIED GOVERNMENT SPENDING ON HEALTH ACROSS REGIONS (Figure C)



Latin America follows, and government spending on health in sub-Saharan Africa trails significantly.

The U.S. Government remains a world leader in global health, focusing on delivering meaningful results in three key areas: ending preventable child and maternal deaths, creating an AIDS-free generation, and protecting communities from infectious diseases. Since the beginning of the Obama Administration, the U.S. Department of State and the U.S. Agency for International Development have invested \$13 billion in global child and maternal survival, family planning, nutrition, and malaria — all contributing to ending preventable

child and maternal deaths. Emblematic of the strong bipartisan legacy of American leadership in global health, this commitment represents a 56% increase in annual funding since 2008.

In addition, the U.S. Government makes significant investments in related health activities that contribute to reducing child and maternal mortality. Some funding to end preventable child and maternal deaths also is part of other U.S. Government-wide initiatives, including (PEPFAR; www. pepfar.gov), the President's Malaria Initiative (PMI; www.pmi.gov), and Feed the Future (FTF; www.feedthefuture. gov). Many other U.S. Government

agencies contribute to global health goals, including the Department of State, the Centers for Disease Control and Prevention, the Department of Health and Human Services, the Peace Corps, and the Millennium Challenge Corporation. The United States remains steadfast in its commitment to funding quality interventions along with country partners, multilateral organizations, and other donors. Responding to global health challenges is a shared responsibility that cannot be met by one nation alone.



	<b>2009</b> Fiscal Year	<b>2010</b> Fiscal Year	<b>2011</b> Fiscal Year	<b>2012</b> Fiscal Year	<b>2013</b> Fiscal Year	<b>2014</b> Fiscal Year	TOTAL
DOS AND USAID (\$ MILLIONS)	7,741	8,477	8,279	8,608	8,420	8,826	50,352
ENDING PREVENTABLE CHILD AND MATERNAL DEATHS		2,206	2,183	2,285	2,262	2,398	13,070
CREATING AN AIDS FREE GENERATION		5,713	5,684	5,893	5,773	6,000	34,672
PROTECTING COMMUNITIES FROM INFECTIOUS DISEASES		558	413	430	385	428	2,610

# ACTING ON THE CALL: CHANGING THE WAY WE WORK AT USAID

As a result of sustained global commitment and growing country ownership, we stand within reach of achieving goals once unimaginable: ending preventable child and maternal deaths by 2035, and bringing about a grand convergence in life expectancy between poor and rich nations. The global and national mobilizations of the last two years have made a meaningful difference. By analyzing the causes of child and maternal death and the current coverage of life-saving interventions, we have identified the investments that will have the greatest impact, and enable us to work together to save the lives of 15 million children and nearly 600,000 women by 2020 in 24 focus countries. If we continue to accelerate this rate of reduction through to 2035, we can realize a world where children survive and thrive and no mother dies from preventable causes as a consequence of childbirth.

These investments not only represent a great moral achievement, but also a down payment on a more peaceful and prosperous planet. In country after country, we have seen population growth slow and economic growth take off as families choose to have fewer children, those children survive and thrive, and social and economic policies support their education and employment. Today, we know that investments in global health deliver a payoff 9 to 20 times in economic and social dividends.

In order to succeed, however, progress must be driven by domestic resources and supported by targeted international contributions. We must all step forward and align our investments with countryowned plans that focus on delivering results for the most vulnerable families in the most vulnerable communities. Whether we represent a small civil society organization or a large multinational company, all of us must work together to achieve this goal ensuring we support local change agents across society, from the community health worker who travels to a remote mountain village to the Minister of Health who builds her nation's health budget.

#### Changing the Way We Work at USAID

The Call to Action galvanized response in the United States, as USAID has aligned its resources in priority countries and toward the life-saving interventions that have the greatest impact. Over the last 18 months, USAID has undertaken a rigorous review of maternal and child health funding to identify inefficiencies and accelerate progress.

To achieve these results, USAID has shifted its focus to 24 countries, primarily in sub-Saharan Africa and South Asia, that account for 70% of maternal and child deaths and half of the unmet need for family planning. They are: Afghanistan, Bangladesh, the

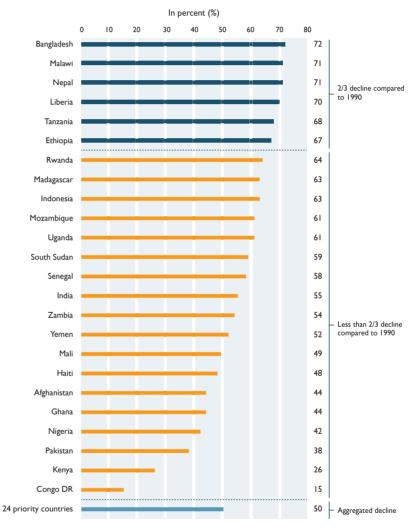
Democratic Republic of the Congo, Ethiopia, Ghana, Haiti, India, Indonesia, Kenya, Liberia, Madagascar, Malawi, Mali, Mozambique, Nepal, Nigeria, Pakistan, Rwanda, Senegal, South Sudan, Tanzania, Uganda, Zambia, and Yemen. These countries are characterized by high magnitude (numbers) and/or severity (rates) of maternal and child deaths and also meet the following criteria:

- Governments have demonstrated a commitment to working with partners and civil society to achieve accelerated reductions in maternal and under-five mortality;
- Opportunities exist to integrate and leverage broader U.S. Government resources, such as the President's Malaria Initiative; the President's Emergency Plan for AIDS Relief; family planning; basic education; nutrition; and Feed the Future, President Obama's global food security initiative; and
- Opportunities exist for effective leveraging of USAID resources against those of the host country as well as other international partners, such as the Global Fund to Fight AIDS, Tuberculosis and Malaria, and the GAVI Alliance.

Within these countries, USAID has committed to geographically align around priority districts and shift resources toward newborn health, immunization, and treatment of childhood illness, including expanding access to a broader range of contraceptive methods and essential commodities for reproductive health (e.g., implants), maternal health (e.g., oxytocin, magnesium sulfate), newborn health (e.g. chlorhexidine, antenatal corticosteroid, injectable antibiotics, and resuscitation equipment), and child health (e.g., amoxicillin, ORS/ zinc). In addition, USAID will continue to seek greater cost efficiency through its procurement processes, including exploring co-location, cost-sharing, and collaboration with local firms and NGOs.

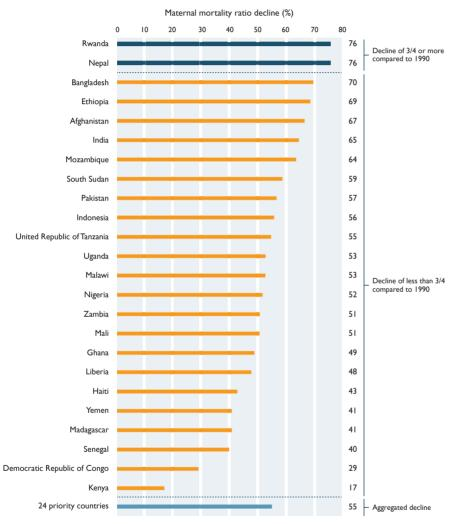
There have been dramatic reductions in deaths of children and mothers since 1990 in these 24 countries. Despite this, not every country is on track to reach Millennium Development Goals 4 (a two-thirds reduction in underfive mortality), 5a (a three-quarters reduction in maternal mortality by 2015), and 5b (universal access to reproductive health). Even in those countries with dramatic progress, there remains significant work to reach every woman and child and usher in sustainable new advances in newborn, child, and maternal health.

#### PERCENTAGE DECLINE IN UNDER-FIVE MORTALITY RATE (1990 TO 2012)



Source: UNICEF analysis based on UN IGME 2013

# PERCENT DECLINE IN MATERNAL MORTALITY RATIO, 24 PRIORITY COUNTRIES (1990 TO 2013)



Source: UNICEF analysis based on MMEIG 2014

The following sections represent strategic, results-oriented country action plans for the 24 priority countries. Each plan includes:

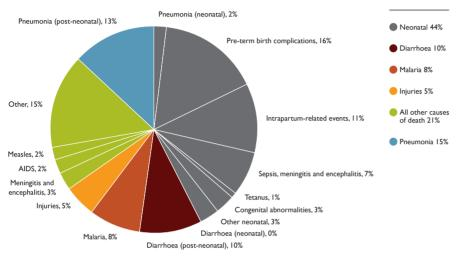
- USAID's Ending Preventable Child and Maternal Deaths (EPCMD) investments, fiscal years 2009 through 2014;
- Identified priorities toward which USAID is aligning its leadership and programs;
- Additional actions to drive EPCMD; and
- Cumulative modeling of all potential lives saved by 2020.

#### Modeling and Data Sources

The information presented on the following pages comes from common, publicly available sources outlined further in Annex A. Sources were chosen to maximize ability to compare across countries in a single year and based on common methodologies for estimation. Therefore, the numbers presented may vary from recently released data and/or from the official numbers used within countries.

The Lives Saved Tool (LiST) has been used in a number of countries to analyze the impact that priority interventions can have on accelerating reductions in child and maternal mortality. Using this tool, one can measure how many lives will be saved by scaling up interventions. In this

# 24 PRIORITY COUNTRIES: DISTRIBUTION OF DEATHS AMONG CHILDREN UNDER AGE 5, BY CAUSE



Source: UNICEF

document, the modeled results presented assume scale up of high-impact interventions to achievable rates of coverage by 2020 (see annex A for methodology).

In order to project the child and maternal lives that could be saved, projected coverage rates of effective interventions between 2012 and 2020 are reviewed against current rates of coverage. The "best performer" scenario changes coverage for each intervention based on the rate of progress achieved by the best performing country within categories. The "best performer" values were developed based on analyses of the full set of 75 countdown countries,

but stratified according to similar interventions type and level of baseline coverage to arrive at a "best performer" rate of change for each intervention within each country. This projection of coverage change is used to estimate under-five mortality reduction between 2012 and 2020, based on the changes in both coverage in both coverage and contraceptive prevalence rate. Bangladesh, Nepal, and Indonesia were used as the reference countries for the demographic impact best performer model. For this reason, there will be no additional lives saved due to demographic impact in these countries.

#### UNDER-5 MORTALITY **AFGHANISTAN** 75-100 **50–74 <**50 2009 2010 2011 2013 2014 ΤΩΤΔΙ 2012 ENDING PREVENTABLE CHILD AND MATERNAL DEATHS Fiscal Year Fiscal Year Fiscal Year Fiscal Year Fiscal Year Fiscal Year **USAID \$ IN MILLIONS** 87 141 136 113 125 718 116

#### **USAID HAS COMMITTED TO:**

Support the joint U.S. Government and Government of the Islamic Republic of Afghanistan goals:

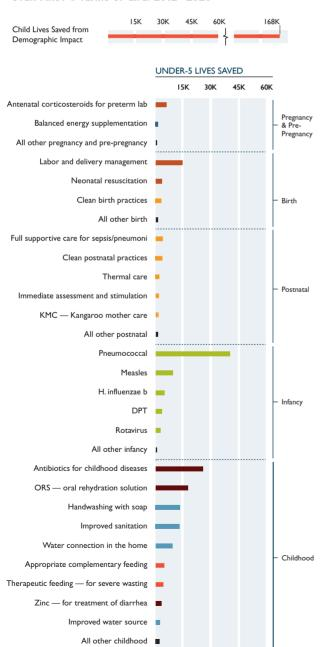
- Contribute to donor pooled resources through the Afghanistan Reconstruction Trust Fund to support delivery of the Basic Package of Health Services to increase access to, quality of, and use of primary health care services with a focus on high-impact interventions, such as antenatal services, skilled attendance at delivery, postpartum and newborn care, routine immunization, malnutrition, diarrhea, and pneumonia.
- Support maternal nutrition during pregnancy and use of complementary foods for children being weaned and develop a regional strategy for food fortification under the Almaty consensus.
- Support expansion and address retention of Afghanistan's cadre of 22,000 community health workers, including supporting community midwifery and community nursing programs to address shortage of female workers.

- Increase access to, quality of, and use of family planning services through direct support to community and faith-based organizations.
- Strengthen sanitation and hygiene approaches in the basic package of health services
- Identify and pilot strategies, including private sector partnerships, social protection of families, and risk-pooling to strengthen long-term financial sustainability of the health system.
- Strengthen governance and management capabilities within the health sector to support quality health service delivery.
- Strengthen disease-surveillance systems, such as the Disease Early Warning System, as well as improved use of data to inform policies and decision-making.

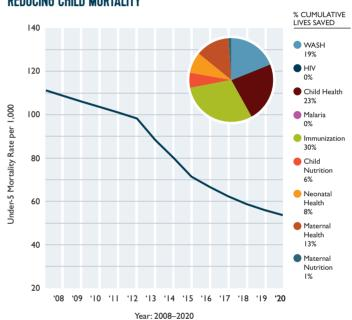
- Strengthen the government's resilience to ensure that health sector gains are sustained as donor resources decline.
- Maintain donor coordination and combination of resources to enhance the provision of the Basic Package of Health Services.
- Improve the quality of and confidence of the hospital sector through the Essential Package of Hospital Services.
- Increase multi-sectoral integration, especially the inclusion of health education into the existing education and agricultural systems to reach the household level.
- Strengthen capacity of national authorities in emergency preparedness and response, especially for recurrent natural disasters.
- Address inequality in access to healthcare and expand service provision through restored and upgraded health care facilities, including expanded provision of services to rural areas still unreachable.
- Strengthen capacity of the Ministry of Public Health to ensure availability of high quality essential medicines and commodities.

1990	13.5M  Total Population ↑	<b>2.6M</b> Population Under 5 Years ↑	<b>96K</b> Under-5 Deaths /Year ↑	<b>176</b> Under-5 Mortality Rate Per 1,000 Live Births ↓	<b>739K</b> Births ↑	<b>1,300</b> Maternal Mortality Ratio Per 100,000 Live Births
2012	30.4M	4.8M	103K	98	1.2M	400*

PROJECTED INTERVENTION IMPACTS
OVER FIRST 5 YEARS OF LIFE: 2012-2020



BENDING THE CURVE: REDUCING CHILD MORTALITY



### WORKING TOGETHER, WE CAN REACH THESE GOALS

	Under-5 Mortality Rate per 1,000	Maternal Mortality Ratio per 100,000
2012	98	<b>400</b> *
2020	54	293
2035	20	50
		*2013

BY 2020 ---

### 470,000 CHILD LIVES SAVED

OF WHICH 170,000 ARE DEATHS AVERTED DUE TO FAMILY PLANNING INTERVENTIONS

### 19,000 WOMEN'S LIVES SAVED

OF WHICH 13,000 ARE DEATHS AVERTED DUE TO FAMILY PLANNING INTERVENTIONS

#### UNDER-5 MORTALITY BANGLADESH ≥100 **75–100 50–74 >**50 2009 2010 2011 2013 2014 ΤΩΤΔΙ 2012 ENDING PREVENTABLE CHILD AND MATERNAL DEATHS Fiscal Year Fiscal Year Fiscal Year Fiscal Year Fiscal Year Fiscal Year **USAID \$ IN MILLIONS** 34 41 49 57 60 66 306

#### **USAID HAS COMMITTED TO:**

Scale up proven solutions in maternal newborn and child health:

- Expand the reach of prioritized newborn interventions through the National Newborn Health Strategy, focusing on the introduction of antenatal corticosteroids for preterm babies, chlorhexidine for umbilical cord care, newborn resuscitation, and antibiotics for treatment of newborn infection.
- Support the introduction of rotavirus and pneumococcal vaccines through the Expanded Program on Immunization.
- Build on successful public and private child health platforms to manage diarrhea and pneumonia through the national integrated plan for the Management of Childhood Illnesses.
- Increase equitable access to and utilization of safe delivery services, including comprehensive emergency obstetric care. Work through NGOs, the private sector, and the public sector to roll out life-saving treatments, including magnesium sulfate for preeclampsia/eclampsia and active management of the third stage of labor, in addition to safe delivery kits for women who deliver at home.
- Provide technical assistance to the Government of Bangladesh to strengthen key health systems

functions, including commodity procurement and distribution channels and routine health information systems.

#### Improve nutrition:

- Collaborate with the Feed the Future initiative to reduce stunting and wasting among children through improved infant and young child feeding practices, and improved household dietary diversity through homestead food production.
- Assist the government's efforts under the National Nutrition
   Strategy to scale up prioritized nutrition interventions nationally, including exclusive breastfeeding, appropriate complementary feeding, and iron-folate supplementation during pregnancy.
- Support the development of a national strategy to manage moderate and acute malnutrition, and assist the government to implement the strategy nationwide.

## Sustain focus on reducing unmet need for family planning:

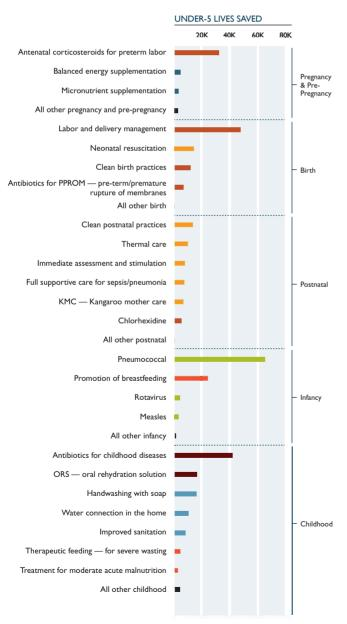
- Increase access to long-acting, reversible contraceptives and permanent methods of family planning nationwide.
- Expand investment adolescent health services to reduce early childbearing and closely spaced pregnancies.

- Share lessons learned from the Government of Bangladesh's highly innovative approach to donor coordination that pools the resources of eight health donors through the World Bank.
- Address inequities through a focus on reaching marginalized populations with essential services, especially among the urban poor and those living in geographically isolated areas, including urban centers and wards that have no government presence under the NGO Health Service Delivery Project.
- Ensure uninterrupted supply of essential commodities — especially commodities that require cold chain — through investments in the supply chain and supply chain management

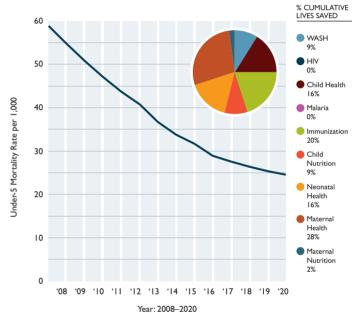
1990	<b>112 M</b> Total Population ↑	<b>17.8M</b> Population Under 5 Years ↓	<b>531K</b> Under-5 Deaths / Year ↓	<b>143</b> Under-5 Mortality Rate Per 1,000 Live Births ↓	<b>4M</b> Births ↓	<b>800</b> Maternal Mortality Ratio Per 100,000 Live Births	
2012	161 M	17.5M	126K	41	3.6M	170*	

-

### PROJECTED INTERVENTION IMPACTS OVER FIRST 5 YEARS OF LIFE: 2012-2020



### BENDING THE CURVE: Reducing Child Mortality



### WORKING TOGETHER, WE CAN REACH THESE GOALS

	Under-5 Mortality Rate per 1,000	Maternal Mortality Ratio per 100,000				
2012	41	170 <sup>*</sup>				
2020	24	108				
2035	<20	<50				
BY 2020						
366,000 CHILD LIVES SAVED						

15,600 WOMEN'S LIVES SAVED

#### UNDER-5 MORTALITY **DEMOCRATIC** ≥100 REPUBLIC OF CONGO 75-100 **50–74** <50 2009 2010 2011 2014 ΤΩΤΔΙ 2012 2013 ENDING PREVENTABLE CHILD AND MATERNAL DEATHS Fiscal Year Fiscal Year Fiscal Year Fiscal Year Fiscal Year Fiscal Year **USAID \$ IN MILLIONS** 38 47 67 76 92 104 423

#### **USAID HAS COMMITTED TO:**

### Deliver high-impact maternal and child survival interventions:

- Expand coverage from 100 iCCM sites to 185 of an integrated maternal and child health service package that includes: essential newborn care; promotion of early and exclusive breastfeeding; and integrated treatment of childhood illnesses for malaria, pneumonia, and diarrhea in 25 priority health zones in East Kasai, West Kasai, South Kivu, and Katanga Provinces.
- Expand integrated treatment of malaria and diarrhea at the community level building on the President's Malaria Initiative platform. Currently, PMI reaches approximately one-third of the country's population.
- Support for immunization coverage improvements, including scaling up the newly introduced pneumococcal vaccine and planning for introduction of the rotavirus vaccine.
- Strengthen collaboration with democracy and governance and education sectors to address significant system bottlenecks to service delivery.

#### Reduce malnutrition in high-risk children:

- Integrate best practice nutrition interventions into integrated service delivery packages.
- Expand promotion of exclusive breastfeeding and appropriate complementary feeding.

 Collaborate with Food for Peace programs to improve capacity for community-based management of malnutrition in targeted health zones.

#### Expand access to voluntary family planning:

- Expand access to a wide range of culturally acceptable methods of family planning, including implants, fertility awareness methods, and community-based distribution of Depo-Provera.
- Increase focus on postpartum family planning.
- Leverage the PEPFAR platform and support the expansion of integrated family planning and prevention of mother-to-child transmission of HIV sites to include 256 sites in Kinshasa, Orientale, and Katanga Provinces.

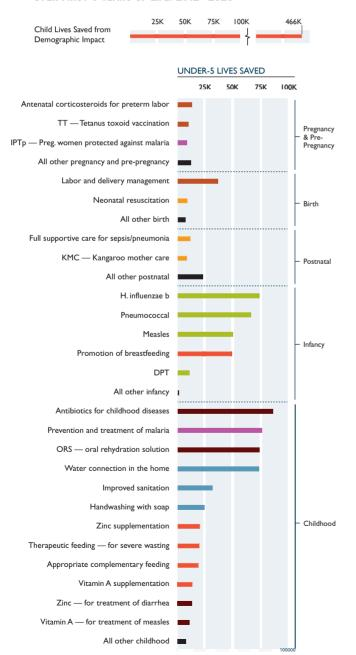
Ensure commodities reach all levels of the health system, from the central level down to the community:

- Build the capacity of the central procurement entity, FEDECAME, to effectively manage the national supply chain system.
- Expand accessibility of high-priority commodities, such as long-acting, reversible contraceptives, antibiotics, malaria rapid diagnostic tests and treatment, chlorhexidine, misoprostol, Vitamin A, and newborn resuscitation devices.
- Strengthen information systems and human resource capacity to ensure commodities reach all service delivery points with minimal stock-outs.

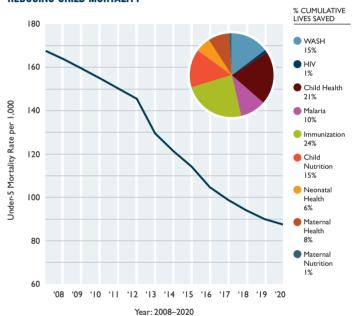
- Support the government's supply chain system and procurement partners, FEDECAME, and harmonize supply chain strengthening efforts.
- Expand use of voluntary family planning, given continued high fertility.
- Align efforts to ensure effective prevention and treatment of childhood pneumonia and diarrhea, ensuring correct use of available, lowcost treatments, such as antibiotics for pneumonia case management, ORS and zinc, as well as integration with malaria treatment at both the facility and community levels.
- Collaborate with in-country civil society organizations and private sector to leverage their ability to expand the reach and coverage of life-saving interventions and essential commodities.

1990	<b>39M</b> Total Population ↑	<b>7.4M</b> Population Under 5 Years ↑	<b>266K</b> Under-5 Deaths / Year ↑	<b>171</b> Under-5 Mortality Rate Per 1,000 Live Births ↓	<b>1.8M</b> Births ↑	930  Maternal Mortality Ratio Per 100,000 Live Births
2012	73.6M	11.9M	391K	146	2.7M	730*
						*2013

PROJECTED INTERVENTION IMPACTS
OVER FIRST 5 YEARS OF LIFE: 2012-2020



BENDING THE CURVE: Reducing Child Mortality



### **WORKING TOGETHER, WE CAN REACH THESE GOALS**

	Under-5 Mortality Rate per 1,000	Maternal Mortality Ratio per 100,000
2012	146	730 <sup>*</sup>
2020	88	370
2035	20	50
		*2013

BY 2020 ---

### 1.5 MILLION CHILD LIVES SAVED

OF WHICH 466,000 ARE DEATHS AVERTED DUE TO FAMILY PLANNING INTERVENTIONS

### 38,000 WOMEN'S LIVES SAVED

OF WHICH 27,000 ARE DEATHS AVERTED DUE TO FAMILY PLANNING INTERVENTIONS



#### Improve maternal, newborn, and child health:

- Address anemia in pregnant women through iron and folic acid supplementation and nutrition counseling.
- Scale up of Active Management of Third Stage of Labor in Ethiopia's four largest regions: Amhara, Oromia, Tigray, SNNPR (Southern Nations, Nationalities, and Peoples' Region).
- Roll-out of magnesium sulfate for women presenting with severe preeclampsia and eclampsia.
- Expand primary health care service availability in line with the Government of Ethiopia's National Integrated Community Case Management initiative.
- Support routine immunization system strengthening with an emphasis on improving data quality and strong linkages between health centers and health extension workers.
- Extend services through the health extension worker, particularly for measles and the introduction of pneumococcal and rotavirus vaccines, as well as indoor residual spraying to help prevent malaria.
- Support scale-up and evaluation of the Essential Care for Every Ethiopian Newborn program in Amhara, Oromia, SNNPR, and Tigray regions and sharing lessons learned with additional health centers and hospitals, emphasizing essential newborn care to address premature births, asphyxia,

- and sepsis. With malaria prevalence low and decreasing in some places, PMI supports improved data and information management in Ethiopia, including an epidemic detection system to promptly identify and respond to malaria outbreaks.
- Focus on community-based management and prevention of acute malnutrition in Feed the Future Zones of Influence.

## Strengthen capacity of national cadre of 38,000 community health workers:

- Improve training for midwives, integrated emergency surgical officers, nurse anesthetists, and health extension workers to improve birth preparedness/complication readiness training.
- Empower local health, water and education authorities to undertake WASH programs in line with USAID's Water and Development Strategy and the National Hygiene and Sanitation Protocol.

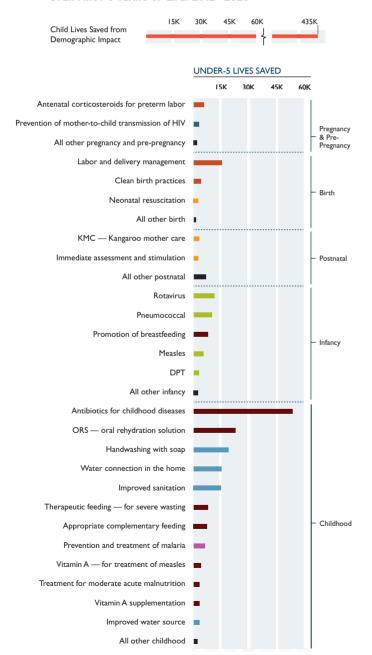
## Increased demand, quality, and availability of family planning methods:

- Focus on long-acting, permanent and postpartum methods, including implants, and the consumable products that support such methods.
- Strengthen social and behavior change communication interventions on contraceptives misconceptions and harmful traditional practices, including female genital mutilation.

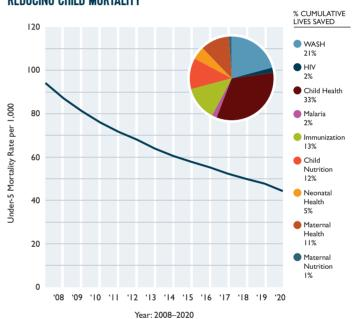
- Improve maternal health services, including increased facility births and access to comprehensive emergency obstetric care, as maternal mortality has remained constant.
- Invest in human resources particularly at primary health care level and in rural Ethiopia where staff retention is lowest.
- Improve communications through a renewed partnership with the Ethiopian National Drug Store to address the current lack of availability of and access to drugs and other health commodities.

1990	<b>47.5M</b> Total Population ↑	<b>8.5M</b> Population Under 5 Years ↑	<b>444K</b> Under-5 Deaths / Year ↓	<b>204</b> Under-5 Mortality Rate Per 1,000 Live Births ↓	<b>2.2M</b> Births ↑	<b>950</b> Maternal Mortality Ratio Per 100,000 Live Births ↓
2012	91.2M	15.5M	205K	68	3.5M	<b>420</b> *
						*2013

PROJECTED INTERVENTION IMPACTS
OVER FIRST 5 YEARS OF LIFE: 2012-2020



BENDING THE CURVE: REDUCING CHILD MORTALITY



### **WORKING TOGETHER, WE CAN REACH THESE GOALS**

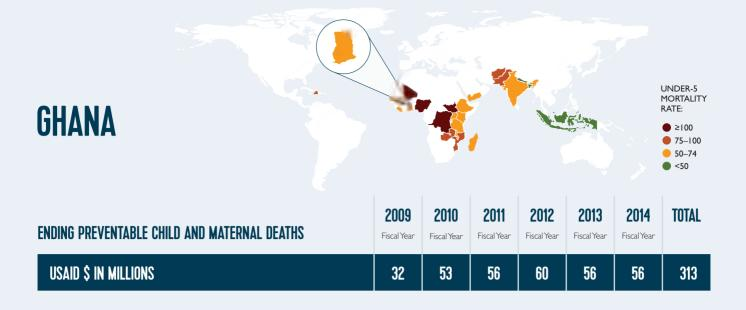
	Under-5 Mortality Rate per 1,000	Maternal Mortality Ratio per 100,000				
2012	68	<b>420</b> <sup>*</sup>				
2020	45	267				
2035	20	50				
		*2013				
BY 2020						

## 815,000 CHILD LIVES SAVED

OF WHICH 435,000 ARE DEATHS AVERTED DUE TO FAMILY PLANNING INTERVENTIONS

### 40.000 WOMEN'S LIVES SAVED

OF WHICH 34,000 ARE DEATHS AVERTED DUE TO FAMILY PLANNING INTERVENTIONS



#### Strengthen universal health coverage:

• Support Ghana's National Health Insurance Agency through government-to-government assistance, focusing on the following priority areas of intervention: expanding clinical audits and support for the inclusion of family planning services into the benefits package; enhancing claims management to generate evidence for efficient health purchasing; and support to the development of a sustainability strategy.

### Invest in proven child and maternal health solutions:

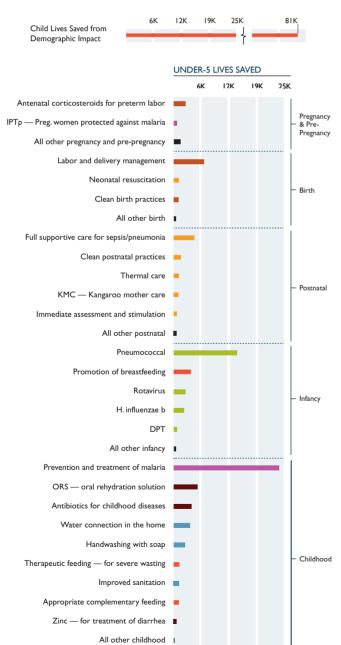
- Support contraceptive supply and logistics and service delivery, in coordination with Ghana's Supply Chain Master Plan, including improving method mix and access within the private sector.
- Prevent postpartum hemorrhage through use of uterotonics and increased skilled attendance at birth.
- Support the essential newborn care package and implementation of the Accelerated Newborn Action Plan.
- Support the Expanded Program on Immunization to strengthen delivery of immunizations, including polio, pneumococcal, and rotavirus vaccines, and improve the availability of cold chain equipment and logistics for hard-to-reach health facilities in rural communities.
- Work with licensed chemical sellers to promote and train on the use of ORS and zinc.

- Expand equitable access to an additional 55 high-quality Community Health Planning and Services (CHPS) facilities to vulnerable and impoverished communities, with a focus on Northern and Volta regions.
- Provide technical assistance in the CHPS policy revision, dissemination of the new policy, and support to strengthening CHPS with a particular focus on the regions in which the National Health Insurance Authority will be rolling out the capitated payment system.
- Improve childhood nutrition in coordination with Feed the Future through support to 20 high-impact nutrition interventions, including provision of Vitamin A supplements as well as community and facility based management of under-nutrition.
- Reinforce malaria prevention and case management efforts with support from the President's Malaria Initiative through the implementation of integrated community case management in at least 27 districts in four regions (Brong Ahafo, Ashanti, Volta, and Eastern) in coordination with UNICEF, which focuses on Northern, Central, Upper East, and Upper West regions.
- Support local sanitation interventions, particularly those that address environmental enteropathy in agricultural zones.

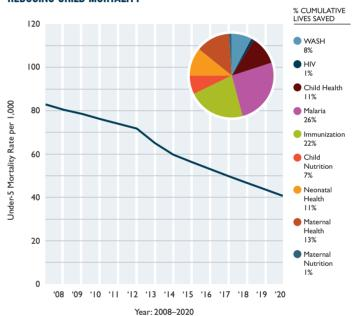
- Work with local private providers such as Licensed Chemical Sellers to improve the quality of their services and improve access and choice for Ghanaians.
- Support supply chain management and explore private sector participation in supply chain management.
- Build the capacity of local nongovernmental and civil society organizations to monitor and advocate for improved efficiencies in the government's health care provision performance at the national, regional, district, and community levels.
- Ensure the District Health Information Management Systems reflects community-based services, and that systems are digitized to allow for real time data use.

1990	<b>15.5M</b> Total Population ↑	<b>2.7M</b> Population Under 5 Years ↑	<b>70K</b> Under-5 Deaths /Year ↓	<b>128</b> Under-5 Mortality Rate Per 1,000 Live Births ↓	603K Births ↑	<b>580</b> Maternal Mortality Ratio Per 100,000 Live Births ↓	
2012	24.6M	3.6M	60K	72	789K	380*	
						*2013	

PROJECTED INTERVENTION IMPACTS
OVER FIRST 5 YEARS OF LIFE: 2012-2020



#### BENDING THE CURVE: REDUCING CHILD MORTALITY



### **WORKING TOGETHER, WE CAN REACH THESE GOALS**

	Under-5 Mortality Rate per 1,000	Maternal Mortality Ratio per 100,000
2012	72	380 <sup>*</sup>
2020	41	242
2035	20	50
		*2013

BY 2020 ....

### 215,000 CHILD LIVES SAVED

OF WHICH 81,000 ARE DEATHS AVERTED DUE TO FAMILY PLANNING INTERVENTIONS

### 8,000 WOMEN'S LIVES SAVED

OF WHICH 6,400 ARE DEATHS AVERTED DUE TO FAMILY PLANNING INTERVENTIONS



### Improve maternal, newborn and reproductive health:

- Increase capacity for skilled birth attendance and referrals between community and facilities systems to manage delivery complications and newborn care.
- Expand access to community-based interventions such as antenatal care, post-natal kangaroo mother care, and family planning through community health workers and mobile services.
- Expand family planning services that provide a wide range of methods, including long-acting reversible contraception, and integrate family planning into other health platforms such as immunization and HIV services.
- Increase treatment of sexually transmitted infections, including HIV in collaboration with PEPFAR, as part of integrated services.

### Improve child health and nutrition in collaboration with Feed the Future:

- Increase community child growth monitoring to include promotion of Vitamin A supplementation.
- Expand access to routine immunization services including introduction of new pneumococcal and rotavirus vaccines.

- Screen and treat neglected tropical diseases, including gastro-intestinal worms/parasites.
- Increase access to health promotion materials to raise awareness about family planning, maternal health, and nutrition for HIV-positive people in the health and non-health sectors.

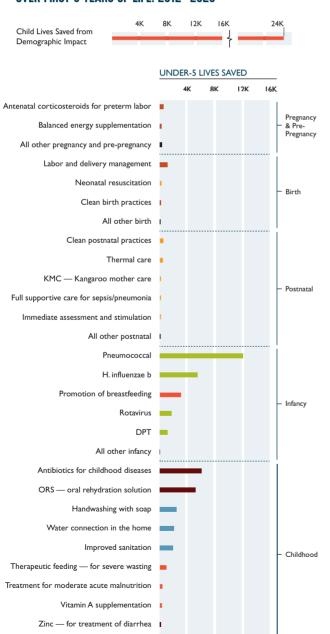
#### Strengthen health system capacity:

- Support the inclusion of contraceptives as part of essential medicines in the National Budget.
- Increase effort to construct eight new health facilities and/or improve existing health facilities and staff skills.
- Work with the World Bank to expand results-based financing, which pays for actual health outcomes rather than service delivery. Currently covers 43% of the population.
- Support the Ministry of Health to cost the National Health Strategic Plan.
- Strengthen the integrated vaccination delivery system to expand routine immunization services in addition to existing vaccination campaigns.

- Expand efforts to engage with local and faith based organizations to reach the poorest, most vulnerable populations.
- Increase and strategically focus greater resources for access to safe water, sanitation, and improved hygiene behaviors to prevent and control waterborne diseases, including cholera.
- Improve infrastructure, including road construction, to reduce barriers to reaching health facilities, especially in hard-to-reach and remote areas of the country.

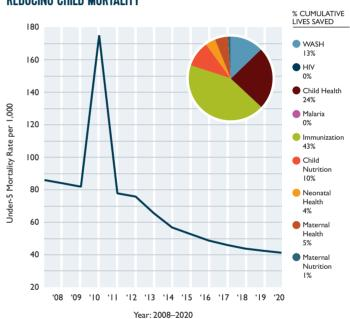
1990	<b>6.8M</b> Total Population ↑	<b>1M</b> Population Under 5 Years ↑	<b>36K</b> Under-5 Deaths / Year ↓	<b>144</b> Under-5 Mortality Rate Per 1,000 Live Births ↓	<b>260K</b> Births ↓	<b>620</b> Maternal Mortality Ratio Per 100,000 Live Births ↓	
2012	9.8M	1.1M	20K	75	234K	380*	
						*2013	

PROJECTED INTERVENTION IMPACTS
OVER FIRST 5 YEARS OF LIFE: 2012-2020



All other childhood

#### BENDING THE CURVE: REDUCING CHILD MORTALITY



### WORKING TOGETHER, WE CAN REACH THESE GOALS

	Under-5 Mortality Rate per 1,000	Maternal Mortality Ratio per 100,000
2012	75	380 <sup>*</sup>
2020	41	242
2035	20	50
		*2013

BY 2020 ----

### 85,000 CHILD LIVES SAVED

OF WHICH 24,000 ARE DEATHS AVERTED DUE TO FAMILY PLANNING INTERVENTIONS

### 3.000 WOMEN'S LIVES SAVED

OF WHICH 1,800 ARE DEATHS AVERTED DUE TO FAMILY PLANNING INTERVENTIONS



Serve as the lead development partner in six states (Uttarakhand, |harkhand, Punjab, Haryana, Himachal Pradesh, and Delhi), supporting work in 30 high-priority areas and numerous other districts:

- Scale up Priority Interventions defined in the Government of India's Reproductive, Maternal, Newborn, Child, and Adolescent Health strategy.
- Support routine immunization systems and address challenges in cold chain and in vaccine and logistics management.
- · Utilize tools and interventions for managing labor, including partograms to record progress and quickly detect complications.
- · Expand choice for contraception, including IUDs, and strengthen doorstep delivery of contraceptives through frontline health workers, smart integration of family planning with care after delivery, and promotion of behavior change through messages on healthy timing and spacing of pregnancies.

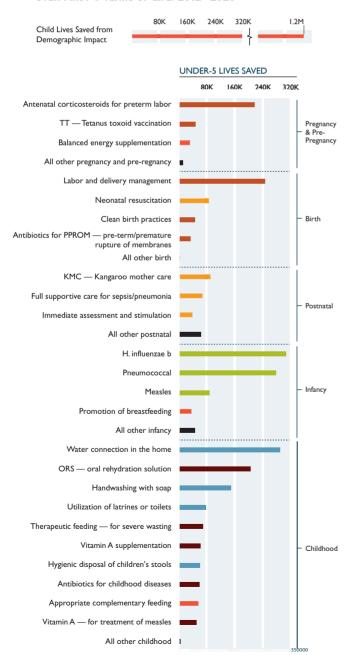
#### Catalyze innovative public-private partnerships:

- · Leverage the multi-billion dollar national health programs of the Government of India and private sector financial resources, skills, and expertise.
- · Expand upon the 2013 USAID, Kiawah Trust of the United Kingdom, Piramal Foundation, and Dasra partnership to provide priority interventions to address the healthcare needs of adolescent girls, mothers, newborns, and children.
- · Strengthen government stewardship of public-private partnerships.

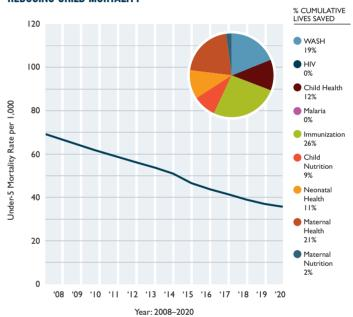
- · Galvanize private sector engagement and seize the unprecedented opportunity provided by the recent Indian law mandating companies that meet certain criteria to invest in Corporate Social Responsibility activities.
- Invest in adolescents with a holistic approach to delay early marriage and child-bearing, address gender, health, and education related barriers, and enhance life skills development.
- Use existing regional cooperation platforms, such as the Almaty Consensus, to identify regional resources, experience and expertise to address intractable nutrition challenges in South and Central Asia.
- Address under nutrition among mothers, children, and adolescents, which contributes to more deaths and disability than any other factor.
- · Reduce out-of-pocket health expenditure as government social insurance schemes cover only 25% of the population, and expand programs aimed at providing financial risk protection.
- · Improve the health workforce by promoting skill development, appropriate placement, and incentives to health personnel in collaboration with PEPFAR, particularly in disadvantaged, rural, and slum areas, where India's health disparities are most prominent.

	Total Population ↑	Population Under 5 Years ↓	Under-5 Deaths / Year ↓	Under-5 Mortality Rate Per 1,000 Live Births ↓	Births ↓	Maternal Mortality Ratio Per 100,000 Live Births ↓
2012	1.2B	118M	1.4M	56	24.8M	190*

PROJECTED INTERVENTION IMPACTS
OVER FIRST 5 YEARS OF LIFE: 2012-2020



#### BENDING THE CURVE: Reducing Child Mortality



### WORKING TOGETHER, WE CAN REACH THESE GOALS

	Under-5 Mortality Rate per 1,000	Maternal Mortality Ratio per 100,000
2012	56	190 <sup>*</sup>
2020	36	121
2035	20	<50
		*2013

BY 2020 ---

### **4.3 MILLION CHILD LIVES SAVED**

OF WHICH 1,200,000 ARE DEATHS AVERTED DUE TO FAMILY PLANNING INTERVENTIONS

### 128,000 WOMEN'S LIVES SAVED

OF WHICH 60,000 ARE DEATHS AVERTED DUE TO FAMILY PLANNING INTERVENTIONS



Contribute to a 25% reduction in maternal and newborn mortality in the next five years:

- Support improvements in quality of care for both public and private health services in 23 districts with a target to reach 30 districts, I 50 hospitals, and 300 health centers in the six provinces responsible for 50% of maternal and newborn deaths. In hospitals in these districts, improve the quality of services in emergency room, obstetric, neonatal, and surgical wards.
- Support the Ministry of Health at all levels to scale up high-impact MNCH interventions through influential regional teaching hospitals, and by strengthening provincial public and private facilities to function as regional experts in essential obstetric and neonatal care.
- Improve the impact of maternal and perinatal audits on decision-making and operations.

- Support the national integrated quality of care strategy, including improved hospital accreditation practices and BPJS (the Indonesian social security agency) credentialing to primary care and hospitals.
- Utilize a cell phone-based system to improve the efficiency and effectiveness of the referral system
- Advance equitable implementation of universal health coverage.
- Address non-financial barriers, including disrespectful care, that limit the poor and vulnerable populations from accessing quality health services.
- Provide technical assistance to collect, analyze, and use MNCH data, including maternal and perinatal death audits.

#### Apply evidence and innovation:

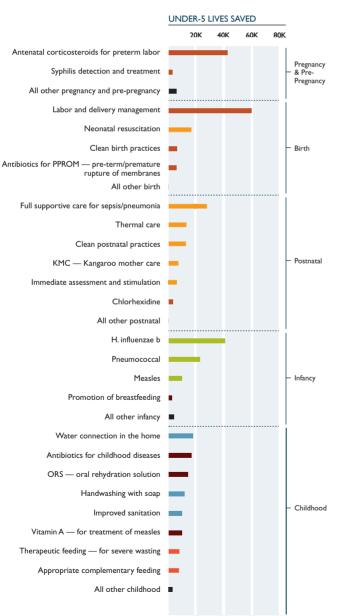
- Help Indonesian scientists to be published in international journals, generate new evidence, and translate scientific evidence to inform MNCH policy and program priorities.
- Enable civil society organizations and the media to assess and use evidence in advocating for MNCH issues.

- Strengthen engagement around nutrition to prevent stunting as part of the Scaling Up Nutrition initiative through increased support and collaboration with the private sector, government, and the Millennium Challenge Corporation.
- Advocate for and unlock local resources to build the capacity of local civil society partners.
- Address issues of decentralization with huge variability in local health care services.
- Improve human resources for health, addressing inadequate training of midwives, the scarcity of doctors, and over-reliance on village-level care instead of facility-level care.
- Support routine immunization strengthening and customize approaches to achieve high and equitable coverage.

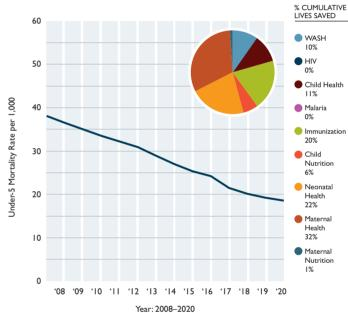
1990	<b>182M</b> Total Population ↑	<b>21.5M</b> Population Under 5 Years ↑	<b>384.7K</b> Under-5 Deaths /Year ↓	<b>83</b> Under-5 Mortality Rate Per 1,000 Live Births ↓	<b>4.6M</b> Births ↓	600 Maternal Mortality Ratio Per 100,000 Live Births ↓
2012	249M	21.8M	151.6K	31	4.4M	190*

\*2013

### PROJECTED INTERVENTION IMPACTS OVER FIRST 5 YEARS OF LIFE: 2012-2020



### BENDING THE CURVE: Reducing Child Mortality



### **WORKING TOGETHER, WE CAN REACH THESE GOALS**

	<19 BY 2020 382,000 CHILD L	*2013
		*2013
2035	<b>419</b>	`00
	.40	<50
2020	19	121
2012	31	190 <sup>*</sup>
Un	der-5 Mortality Rate per 1,000	Maternal Mortality Ratio per 100,000



## Improve demand, quality, and access to maternal and newborn health:

- Improve providers' skills in basic emergency obstetric care and essential newborn care, including active management of the third stage of labor, neonatal resuscitation, early initiation and exclusive breastfeeding, and prevention and optimal management of neonatal infection and preterm complications.
- Increase community health workers' home visits and provision of up-todate information.
- Work closely with medical training institutions, regulatory bodies, and the private sector to increase the number of health workers graduating every year.

## Identify and improve services for most vulnerable:

- Target 400,000 children in 2014 for the scale up of ORS and zinc for management of diarrhea, including availability of an ORS/zinc co-pack in the private sector, through training of retailers and small-scale health clinics and the development of marketing materials for Licensed Chemists Shops, of which there are approximately 10,000.
- Procure and distribute insecticidetreated mosquito nets with PMI support through multiple distribution strategies, including antenatal care and child health clinics to help Kenya achieve universal coverage, defined as one net per two people.
- Support the introduction of rotavirus vaccine.

- Train 9,000 facility and community health workers in comprehensive nutrition assessment for early detection of acute malnutrition, as well as counseling and demonstration on appropriate infant and young child feeding, in coordination with Feed the Future.
- Strengthen collection and use of immunization data to improve human resource management and commodity procurement.
- Promote Community-Led Total Sanitation and household hygiene practices, including through social marketing of point-of-use water treatment and storage.

## Increase supply and demand of family planning methods:

- Reach the underserved, particularly youth and the poor, by developing and disseminating behavior change communication messages nationwide that address common misconceptions, such as the myth that the use of contraception might cause infertility.
- Increase access to a broad range of modern contraceptives, including implants and injectables, through a variety of service delivery channels, such as community health workers, mobile services, and HIV comprehensive care centers.
- Expand coverage of integrated family planning, HIV and MNCH services in Coast, Nyanza, and Western Regions; procure contraceptives; and improve commodity distribution and reporting.

- Build capacity of Kenya's new 47-county governments to better plan, budget, and manage health workforce and service delivery.
- Help address human resource constraints, supply and equipment needs, and quality-of-care issues as the new county health management structure rolls out.
- Work to transition contract health workers to the government payroll once county governments have the minimum capacity and systems to absorb these staff.
- Support Kenya in addressing high out-of-pocket expenditures, from reducing out-of-pocket payments at the point of service to extending social health insurance, paving the way toward universal health coverage.

\*2013

# COUNTRY DATA: POPULATION AND CHILD & MATERNAL MORTALITY

PROJECTED INTERVENTION IMPACTS

Child Lives Saved from

PMTCT — Prevention of mother-to-child

Antenatal corticosteroids for preterm labor

All other pregnancy and pre-pregnancy

Full supportive care for sepsis/pneumonia

Labor and delivery management

Neonatal resuscitation

Clean birth practices

All other birth

Clean postnatal practices

Vitamin A supplementation

Appropriate complementary feeding

Therapeutic feeding — for severe wasting

Improved sanitation

All other childhood

KMC — Kangaroo mother care

Demographic Impact

OVER FIRST 5 YEARS OF LIFE: 2012-2020

I SK

**UNDER-5 LIVES SAVED** 

247K

20K

Pregnancy

& Pre-Pregnancy

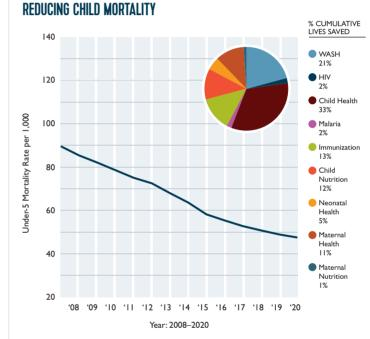
Birth

Postnatal

INK

1990	<b>23M</b> Total Population ↑	<b>4.2M</b> Population Under 5 Years ↑	<b>95K</b> Under-5 Deaths / Year ↑	<b>98</b> Under-5 Mortality Rate Per 1,000 Live Births ↓	<b>927K</b> Births ↑	490 Maternal Mortality Ratio Per 100,000 Live Births v
2012	43M	6.8M	108K	73	1.4M	400*

BENDING THE CURVE:



## WORKING TOGETHER, WE CAN REACH THESE GOALS

	Under-5 Mortality Rate per 1,000	Maternal Mortality Ratio per 100,000			
2012	73	<b>400</b> *			
2020	48	254			
2035	20	50			
*2013					

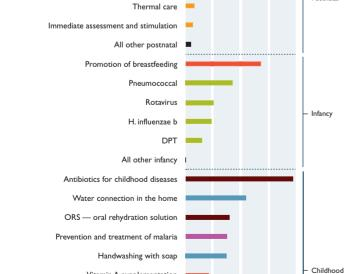
BY 2020 ----

# 472,000 CHILD LIVES SAVED

OF WHICH 247,000 ARE DEATHS AVERTED DUE TO FAMILY PLANNING INTERVENTIONS

# 22,000 WOMEN'S LIVES SAVED

OF WHICH 17,000 ARE DEATHS AVERTED DUE TO FAMILY PLANNING INTERVENTIONS



#### UNDER-5 MORTALITY RATE **LIBERIA** ≥100 **75–100 50–74 >**50 2009 2010 2011 2013 2014 ΤΩΤΔΙ 2012 ENDING PREVENTABLE CHILD AND MATERNAL DEATHS Fiscal Year Fiscal Year Fiscal Year Fiscal Year Fiscal Year Fiscal Year **USAID \$ IN MILLIONS** 29 32 29 28 30 30 179

### **USAID HAS COMMITTED TO:**

Advance integrated community case management with a focus on neonatal and childhood illnesses:

- Implement a forward-leaning government-to-government approach, reimbursing the government for costs it has incurred in managing health clinics in three of the country's 15 counties after predefined milestones have been met.
- Strengthen antenatal care including iron folate, as well as intermittent preventive treatment for malaria to pregnant women and distribution of insecticide-treated mosquito nets with support from the President's Malaria Initiative.
- Expand essential newborn care —
  including the use of chlorhexidine for
  cord care, antenatal corticosteroids,
  and kangaroo mother care —
  and emergency obstetric care and
  community distribution of misoprostol.
- Operationalize the Government of Liberia's Reaching Every District strategy, which emphasizes capacity building for improved district management, in order to broaden coverage of the Expanded Program on Immunization to hard-to-reach and marginalized populations.

Strengthen service delivery of family planning methods in targeted counties of Nimba, Bong, and Lofa:

- Scale up of pilot approach for family planning service provision at urban markets to six additional counties.
- Scale up a pilot program integrating family planning with immunization services.
- Support the MOH Supply
   Chain Master Plan to strengthen
   management, including forecasting
   and distribution of family planning
   and health commodities at the facility
   and community level.

# Advance a comprehensive nutrition approach:

 Focus on the promotion of essential nutrition actions in coordination with Feed the Future Zones of Influence.

# Apply Community-Led Total Sanitation approach:

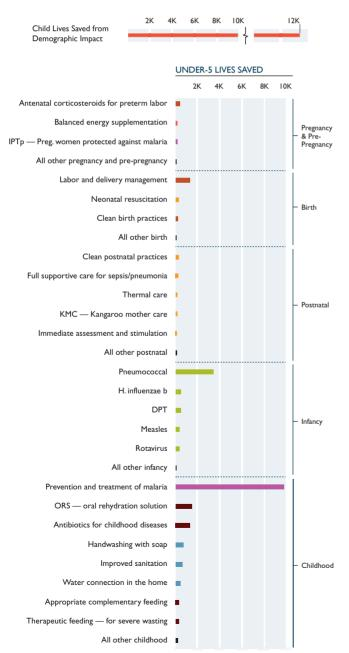
 Apply the innovative Community-Led Total Sanitation approach to improve sanitation by mobilizing at least 350 communities to develop action plans to eliminate open defecation, promote proper hand washing, and proper treatment of drinking water.

- Support the implementation of the Government of Liberia's Supply Chain Master Plan, which addresses commodity storage, forecasting, procurement, and distribution of health commodities to service delivery sites.
- Provide assistance and support to the Government of Liberia's National Capacity Development Strategy in reforming its human resources for health with a focus on recruitment, deployment, motivation, capacity, and management, while continuing to urge the Government to migrate more health workers to government payroll.
- Overcome challenges in financing the health system in Liberia.

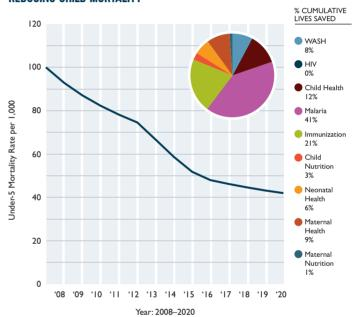
  Approximately eight percent of the government's overall budget is allocated to health; however, the overall health sector expenses far exceed this allocation, which covers roughly 20% of the overall health costs.

E 2.1M	Population Under 5	fears ↑ Under-5 Deaths / Year ↓	Under-5 Mortality Rate Per 1,000 Live Births ↓	Births ↑	Maternal Mortality Ratio Per 100,000 Live Births ↓
3.9M	634K	10.9K	67	142K	640*

PROJECTED INTERVENTION IMPACTS
OVER FIRST 5 YEARS OF LIFE: 2012-2020



## BENDING THE CURVE: REDUCING CHILD MORTALITY



## WORKING TOGETHER, WE CAN REACH THESE GOALS

	Under-5 Mortality Rate per 1,000	Maternal Mortality Ratio per 100,000
2012	67	640 <sup>*</sup>
2020	42	342
2035	20	50
		*2013

# BY 2020 ----

# **43,000 CHILD LIVES SAVED**

OF WHICH 12,000 ARE DEATHS AVERTED DUE TO FAMILY PLANNING INTERVENTIONS

# 3,200 WOMEN'S LIVES SAVED

OF WHICH 2,200 ARE DEATHS AVERTED DUE TO FAMILY PLANNING INTERVENTIONS

FNDING PREVENTARIE CHILD AND MATERNA

							UNDER-5 MORTALITY RATE:
AL DEATHS	<b>2009</b> Fiscal Year	<b>2010</b> Fiscal Year	<b>2011</b> Fiscal Year	<b>2012</b> Fiscal Year	<b>2013</b> Fiscal Year	<b>2014</b> Fiscal Year	TOTAL

USAID \$ IN MILLIONS	37	57	51	50	48	
ENDING I REVERTABLE GINED AND MATERI	TISCAI TEAT	riscai iear	riscai leai	riscai leai	riscai leai	

### **USAID HAS COMMITTED TO:**

# Expand reach of high-impact interventions:

- Scale up integrated community case management for simple pneumonia, diarrhea, and malaria through training and support of more than 17,500 community health volunteers in 8,000 villages, leveraging resources from the President's Malaria Initiative.
- Pilot and scale the delivery of chlorhexidine for infection prevention, pregnancy test kits to increase family planning uptake, misoprostol to prevent postpartum hemorrhage, and pre-eclampsia case management through community health volunteers.
- Advance Community-Led Total Sanitation, an innovative hygiene behavior change methodology that mobilizes communities to eliminate open defecation.
- Improve emergency transport systems, including motorized cyclopousse ambulances, bicycle ambulances, wheeled stretchers, and canoe ambulances.

- Expand mobile phone health tools, like the The Village Phone Project, which enables community supply points to more efficiently report stock levels, and place orders for socially marketed products
- Improve immunization outreach and links between communities and services.

# Strengthen quality family planning services:

- Improve access and demand for quality family planning services through private sector social franchising, social marketing, mobile outreach, and community health volunteers.
- Provide vouchers and e-vouchers for family planning services through mobile phones for lowest wealth quintile population.

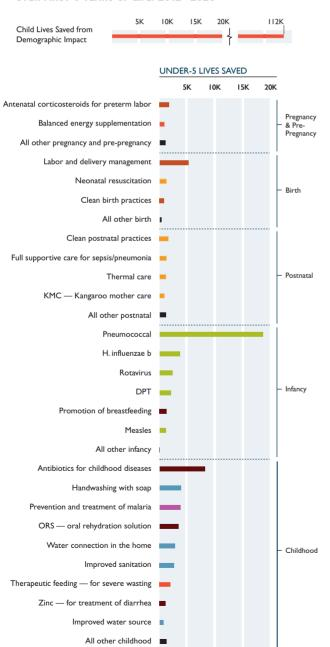
### **WORKING TOGETHER, WE CAN DO MORE:**

293

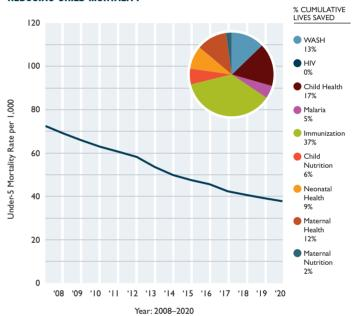
- Strengthen critical health system functions, including human resources, supply chain, health information, and health financing, which will improve the sustainability and quality of and access to RMNCH services.
- Increase focus to reduce undernutrition in children, improve primary healthcare services, increase facility-based delivery and safe caesarian delivery, and increase contraceptive coverage.
- Strengthen the integration of health and environment programs and promote resilience to support prevention, mitigation, adaptation, and recovery during shocks.
- Advocate ensuring maternal and child health programs are well reflected in the Ministry of Health's budget levels.
- Build capacity in the Ministry of Health and incorporate evidence-based monitoring and governance.
- Strengthen the national commodity distribution system to prevent frequent stock-outs of essential commodities.
- Improve access to services, including through effective referral and emergency transportation systems, as more than 65% of the population lives more than five kilometers or a one-hour walk from a clinic.

1990	11.6M  Total Population ↑	<b>2.1M</b> Population Under 5 Years ↑	<b>80.4K</b> Under-5 Deaths /Year ↓	<b>158</b> Under-5 Mortality Rate Per 1,000 Live Births ↓	<b>530K</b> Births ↑	640 Maternal Mortality Ratio Per 100,000 Live Births ↓	
2012	22M	3.4M	44K	58	749K	440*	
						*2013	

PROJECTED INTERVENTION IMPACTS
OVER FIRST 5 YEARS OF LIFE: 2012-2020



## BENDING THE CURVE: REDUCING CHILD MORTALITY



## WORKING TOGETHER, WE CAN REACH THESE GOALS

	Under-5 Mortality Rate per 1,000	Maternal Mortality Ratio per 100,000			
2012	58	<b>440</b> <sup>*</sup>			
2020	38	275			
2035	20	50			
*2013					
BY 2020					

# 230,000 CHILD LIVES SAVED

OF WHICH 112,000 ARE DEATHS AVERTED DUE TO FAMILY PLANNING INTERVENTIONS

# 8,000 WOMEN'S LIVES SAVED

OF WHICH 6,600 ARE DEATHS AVERTED DUE TO FAMILY PLANNING INTERVENTIONS

#### UNDER-5 MORTALITY MALAWI ≥100 **75–100 50–74 <**50 2009 2010 2011 2012 2013 2014 ΤΩΤΔΙ ENDING PREVENTABLE CHILD AND MATERNAL DEATHS Fiscal Year Fiscal Year Fiscal Year Fiscal Year Fiscal Year Fiscal Year USAID \$ IN MILLIONS 34 47 51 53 53 54 291

### **USAID HAS COMMITTED TO:**

Scale up high-impact maternal and child health interventions to reach full coverage in 1.5 districts:

- Expand basic and comprehensive emergency obstetric and neonatal care, kangaroo mother care, Helping Babies Breathe resuscitation activities, the use of chlorhexidine for cord care, and the use of antenatal corticosteroids to help premature infants survive.
- Improve demand for and access to high-quality primary health care through community integrated community case management, provided through Malawi's cadre community health workers, each of whom covers a population of 1,000 people.
- Strengthen malaria case management at the facility level to reach national coverage. The President's Malaria Initiative continues to procure rapid diagnostic tests and artemisinin-based combination therapy to provide prompt and effective treatment of malaria.
- Extend reach of nutrition investments to achieve full coverage through Scaling Up Nutrition and in coordination with Feed the Future.
- Support sustainable and equitable immunization coverage improvements, improving data quality, and introduce a second dose of measles vaccine.

- Increase commodity distribution interventions through community health workers and/or drug shops, in part by utilizing a text messagingbased information system called C-stock to monitor health facility data.
- Support implementation of the Malawi's Essential Health Package, including prevention and treatment of acute respiratory infections, malaria, diarrhea, maternal and newborn health, malnutrition, vaccines, and family planning.

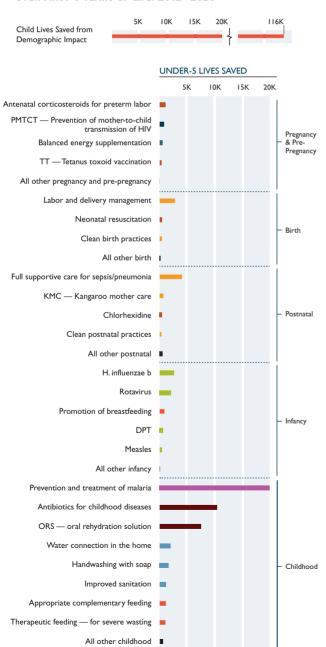
#### Strengthen family planning services:

- Expand access to family planning methods, including intrauterine contraceptive devices and immunization integration, to reach postpartum women with family planning services through Community Based Distribution Agents and integration with PEPFAR platforms.
- Promote long-acting and permanent family planning methods; integrate postpartum family planning with immunization; and improve family planning method mix.

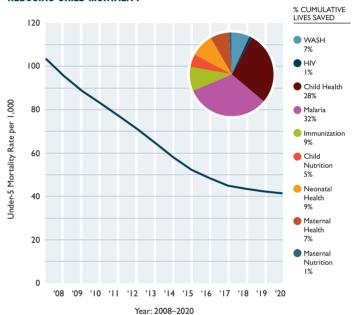
- Support the government of Malawi in financing its Essential Health Package. Combined government and donor resources in the Sector Wide Approach remain below the estimated cost of the Malawi Essential Health Package. Financial insecurity has resulted in donors withdrawing budget support to the Ministry creating gaps in the provision and delivery of essential medicines and family planning commodities.
- Address the ongoing shortage in human resources for health by increasing the number of qualified personnel, including training more nurse midwife technicians.

1990	<b>9.5M</b> Total Population ↑	<b>1.8M</b> Population Under 5 Years ↑	<b>102.5K</b> Under-5 Deaths / Year ↓	<b>244</b> Under-5 Mortality Rate Per 1,000 Live Births ↓	<b>459K</b> Births ↑	<b>1,100</b> Maternal Mortality Ratio Per 100,000 Live Births $\psi$	
2012	16.3M	2.8M	43.4K	71	660K	510*	
						*2013	

PROJECTED INTERVENTION IMPACTS
OVER FIRST 5 YEARS OF LIFE: 2012-2020



## BENDING THE CURVE: REDUCING CHILD MORTALITY



## WORKING TOGETHER, WE CAN REACH THESE GOALS

	Under-5 Mortality Rate per 1,000	Maternal Mortality Ratio per 100,000
2012	71	<b>510</b> <sup>*</sup>
2020	41	299
2035	20	50
		*2013

BY 2020 ----

# 230,000 CHILD LIVES SAVED

OF WHICH 116,000 ARE DEATHS AVERTED DUE TO FAMILY PLANNING INTERVENTIONS

# 14,000 WOMEN'S LIVES SAVED

OF WHICH 12,000 ARE DEATHS AVERTED DUE TO FAMILY PLANNING INTERVENTIONS



#### **USAID HAS COMMITTED TO:**

Focus on high-impact interventions to reach full coverage in five out of eight regions, in addition to the District of Bamako:

- Scale up focused antenatal care, active management of the third stage of labor, essential newborn care, resuscitation, kangaroo mother care, postnatal care, and fistula care.
- Promote integrated management of childhood illnesses and use of ORS and zinc for 250,000 children.
- Realign family planning programs to be consistent with the Ouagadougou Partnership and advance a specific emphasis on expanding voluntary access to long acting, reversible contraception and postpartum family planning.
- Improve community-based service delivery in coordination with USAID-supported cadre of 750,000 community health volunteers, as well as increased support to religious leaders for community health promotion.
- Support immunization of children — particularly to reduce dropout rates — and ensure high levels of measles vaccination coverage in all parts of the country.
- Support introduction for rotavirus vaccine.
- Build a franchise of private clinics and pharmacies to expand access to high-impact health services.

#### Accelerate fight against malaria:

- Sustain the current gains against malaria, especially in the north, and reach the President Malaria Initiative's target of 85% coverage with interventions, including insecticide treated bed nets, indoor residual spraying, seasonal malaria
- Scale up seasonal malaria chemoprevention to two additional districts in 2015.

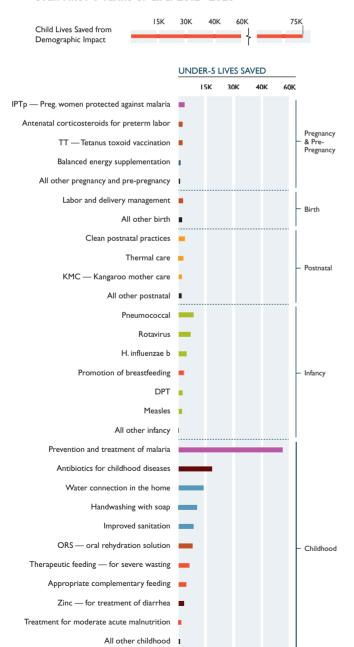
# Promote nutrition and water, sanitation, and hygiene:

- Target 313,000 women of reproductive age, 160,000 children under two years old, 26,000 smallholder farmers, and 6,815 community health volunteers and agricultural extension agents.
- Establish package of essential nutrition actions, in coordination with Feed the Future.
- Support the implementation of the essential nutrition actions, including deworming, micronutrient supplementation and integrated community-based management of acute malnutrition.
- Advocate hand washing with soap, Community-Led Total Sanitation, and water treatment with aquatabs.
- Build and renovate water point-ofuse in 1,810 villages in target regions.

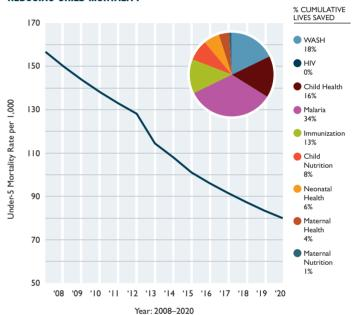
- Address health system deficiencies and gaps identified in the Ministry's five-year Health Sector Development Program evaluation, including geographic inaccessibility of health services, quality of services, and logistics and management of pharmaceuticals and other commodities.
- Strengthen local government and community health associations in health management, governance, accountability, and transparency.
- Advocate for health financing at the national level and local levels to address health priority issues.

1990	<b>8.5M</b> Total Population ↑	<b>1.6M</b> Population Under 5 Years ↑	<b>90.7K</b> Under-5 Deaths / Year ↓	<b>253</b> Under-5 Mortality Rate Per 1,000 Live Births ↓	<b>440K</b> Births ↑	<b>1,100</b> Maternal Mortality Ratio Per 100,000 Live Births	
2012	15.5M	2.9M	83.5K	128	722K	<b>550</b> *	
						*2013	

PROJECTED INTERVENTION IMPACTS
OVER FIRST 5 YEARS OF LIFE: 2012-2020



## BENDING THE CURVE: REDUCING CHILD MORTALITY



## **WORKING TOGETHER, WE CAN REACH THESE GOALS**

	Under-5 Mortality Rate per 1,000	Maternal Mortality Ratio per 100,000
2012	128	550 <sup>*</sup>
2020	80	313
2035	20	50
		*2013

BY 2020 ----

# 280,000 CHILD LIVES SAVED

OF WHICH 75,000 ARE DEATHS AVERTED DUE TO FAMILY PLANNING INTERVENTIONS

# 8,300 WOMEN'S LIVES SAVED

OF WHICH 6,600 ARE DEATHS AVERTED DUE TO FAMILY PLANNING INTERVENTIONS

#### UNDER-5 MORTALITY **MOZAMBIQUE** ≥100 75-100 **50–74 >**50 2009 2010 2011 2013 2014 ΤΩΤΔΙ 2012 ENDING PREVENTABLE CHILD AND MATERNAL DEATHS Fiscal Year Fiscal Year Fiscal Year Fiscal Year Fiscal Year Fiscal Year **USAID \$ IN MILLIONS** 36 59 58 59 59 64 335

### **USAID HAS COMMITTED TO:**

Strengthen targeted outreach to communities in Mozambique's two most populous districts:

- Support Mobile Brigades to rural areas to provide long-acting and reversible contraceptive methods, including implants.
- Support sustainable roll-out of community-based distribution of misoprostol in partnership with the United Nations Population Fund.
- Pilot and then roll-out sustainable community-based provision of injectable contraceptives, such as Depo Provera.
- Scale up of the number of community health workers from a base of one health worker for every 12,000 people in collaboration with UNICEF and the government.
- Support community-based screening and referral for acute malnutrition in Feed the Future Zones of Influence.
- Support the introduction of new pneumococcal and rotavirus vaccines.

#### Promote behavior change:

- Prioritize the delivery of key family planning messages through mHealth technologies.
- Expand nutrition and water, sanitation, and hygiene messaging using the Feed the Future platform.

#### Improve quality of care:

- Deepen focus on select number of Model Maternities to improve quality of prenatal and neonatal care.
- Expand postpartum family planning, including IUDs and fertility awareness methods (e.g., lactational amenorrhea) to prevent rapid, repeat pregnancy.
- Expand access to rapid diagnostic tests for malaria, and promote correct diagnosis and treatment of childhood fever at community and facility levels, with support from the President's Malaria Initiative
- Prioritize, align, and focus programs geographically based on magnitude and severity of maternal and child deaths, further concentrating and integrating high priority interventions, in part through PEPFAR platforms, for greater impact.

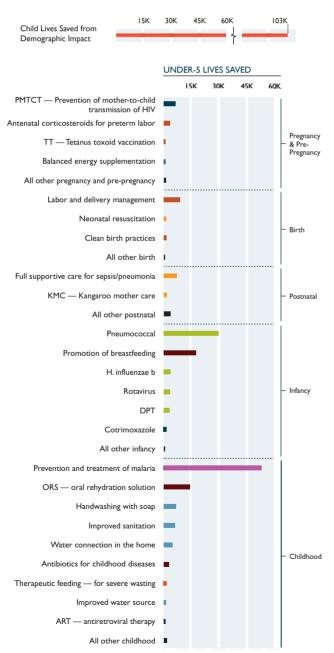
# Strengthen commodity availability and supply chain management:

 Develop supply and re-supply linkages across levels — from central, to provincial, to district, to community health worker and Mobile Brigades.

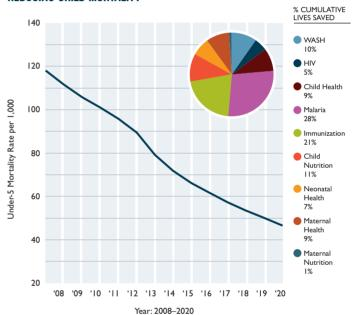
- Support the new, integrated, and costed National Strategic Plan for Health, which identifies priority interventions across all health areas and coordinate to fill funding gaps.
- Support the expansion of partnerships between health facilities and communities, with global entities (GAVI, Global Fund), and with the private sector and NGOs in line with the National Health Plan (Plano Estratégico do Sector Saúde or PESS).
- Build innovative partnerships to support the roll-out of the community health worker program, expanding the package of RMNCH interventions to include long-acting family planning methods and other high-impact interventions. Strengthen the supply chain system to ensure that maternal and child health and contraceptive commodities move from the provincial to the district and facility levels.
- Strengthen the supply chain system to ensure that essential maternal and child health and contraceptive commodities move from the provincial to the district and facility levels.

1990	13M  Total Population ↓	<b>2M</b> Population Under 5 Years ↑	<b>132K</b> Under-5 Deaths / Year ↓	<b>233</b> Under-5 Mortality Rate Per 1,000 Live Births ↓	<b>611K</b> Births ↑	<b>910</b> Maternal Mortality Ratio Per 100,000 Live Births ↓	
2012	123.5M	4M	84K	90	925K	480*	
						*2013	

PROJECTED INTERVENTION IMPACTS
OVER FIRST 5 YEARS OF LIFE: 2012-2020



## BENDING THE CURVE: REDUCING CHILD MORTALITY



## **WORKING TOGETHER, WE CAN REACH THESE GOALS**

	Under-5 Mortality Rate per 1,000	Maternal Mortality Ratio per 100,000
2012	90	<b>480</b> <sup>*</sup>
2020	47	289
2035	20	50
		*2013

## BY 2020 ----

# 338,000 CHILD LIVES SAVED

OF WHICH 103,000 ARE DEATHS AVERTED DUE TO FAMILY PLANNING INTERVENTIONS

# 15,000 WOMEN'S LIVES SAVED

OF WHICH 10,000 ARE DEATHS AVERTED DUE TO FAMILY PLANNING INTERVENTIONS



#### **USAID HAS COMMITTED TO:**

#### Roll out revised Newborn Care Program:

- Support the Ministry through a government-to-government agreement to roll out the evidence-based newborn care and Integrated Management of Childhood Illness program to all 75 districts, which includes promotion of institutional delivery, postnatal care, the use of chlorhexidine for umbilical cord care, community case management of pneumonia, and care for low birth weight infants.
- Train 50,000 female community health volunteers on essential newborn care services, including identification, management, and referral of sick newborns.
- Reduce stock-outs by assisting the Ministry to create detailed and accurate procurement forecasts.
- Preserve Nepal as polio-free and help eliminate measles and rubella.

Improve supply and demand of family planning and reproductive health:

• Disseminate health promotion messages on birth timing and spacing, counseling services and contraceptive options, particularly among groups with high unmet need, including migrants.

- Strengthen the national logistics management system to ensure that facilities offer at least five contraceptive options based on proper forecasting, timely procurement, routine market segmentation analyses, and commodity tracking surveys.
- Support the Ministry's national program to train 7,050 health workers as counselors or clinical practitioners for family planning and more than 50,000 female community health workers as educators who can refer people for services.

Carry out comprehensive, household-level nutrition interventions in 25 prioritized districts in coordination with Feed the Future:

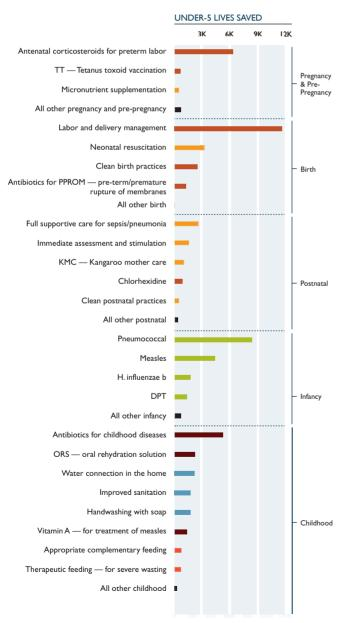
- Reach the families of 600,000 children under five years old with messages on essential nutrition and hygiene actions through interpersonal communication and small group activities.
- Strengthen the capacity of Ministry service providers to increase coverage of nutrition services, including growth monitoring, vitamin A supplementation, and deworming.
- Support social and behavior change communication activities at critical service delivery points, including farmers' groups, schools, and mothers group meetings.

- Improve the speed and effectiveness of commodity procurement services and reduce stock-outs of essential commodities and drugs.
- Realign programs to better target marginalized and hard-to-reach groups with the highest unmet need for family planning.
- Ensure gender equity and social inclusion in accessing and utilizing services.
- Invest in decentralized management and funding systems so district health offices get the authority and management support to allocate adequate resources.

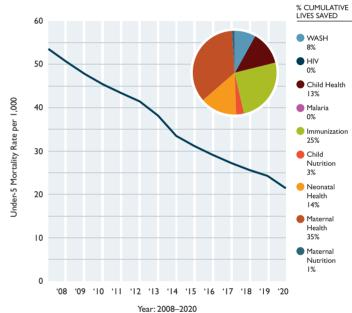
1990	<b>19M</b> Total Population ↑	<b>3.2M</b> Population Under 5 Years ↓	<b>95K</b> Under-5 Deaths / Year ↓	<b>142</b> Under-5 Mortality Rate Per 1,000 Live Births ↓	<b>142K</b> Births ↓	<b>770</b> Maternal Mortality Ratio Per 100,000 Live Births ↓	
2012	30M	3.1M	24K	42	<b>42K</b>	190*	
						*2013	

THE CLIRVE:

## PROJECTED INTERVENTION IMPACTS OVER FIRST 5 YEARS OF LIFE: 2012-2020



## BENDING THE CURVE: REDUCING CHILD MORTALITY



## WORKING TOGETHER, WE CAN REACH THESE GOALS

	Under-5 Mortality Rate per 1,000	Maternal Mortality Ratio per 100,000			
2012	42	190 <sup>*</sup>			
2020	22	121			
2035	<20	<50			
*2013					
65,000 CHILD LIVES SAVED					

2,400 WOMEN'S LIVES SAVED

#### UNDER-5 MORTALITY **NIGERIA** ≥100 **75-100 50–74 >**50 2009 2010 2011 2013 2014 ΤΩΤΔΙ 2012 ENDING PREVENTABLE CHILD AND MATERNAL DEATHS Fiscal Year Fiscal Year Fiscal Year Fiscal Year Fiscal Year Fiscal Year **USAID \$ IN MILLIONS** 52 60 92 121 152 160 636

### **USAID HAS COMMITTED TO:**

# Expand focus on maternal newborn child health:

- Implement community-based distribution of misoprostol and chlorhexidine in the north, and integrate maternal and newborn health and family planning interventions into prevention of mother-to-child transmission of HIV platforms in the south.
- Improve capacity of primary care providers at community health facilities to provide essential high quality newborn care, resuscitation, care of preterm and low birth weight babies, and infection management.
- Improve the quality and availability of MNCH commodities — including antibiotics, ORS, and zinc — through supply chain investments at the national level and in select states.
- Promote behavior change and use of insecticide-treated mosquito nets, as well as diagnosis and treatment of malaria nationally and in select state, with support from the President's Malaria Initiative.

# Reach children through private sector approaches:

- Expand the availability and increase the quality of zinc and ORS therapy in the private sector, including private providers and patented drug vendors.
- Pilot the delivery of integrated community case management of childhood illness by drug shop staff.

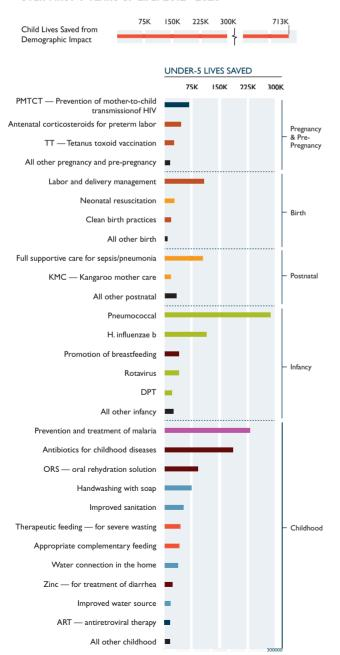
#### Strengthen family planning services:

- Expand access to long-acting, reversible contraceptive methods by focusing on demand creation and capacity to provide services at highvolume public sector facilities in the north.
- Analyze the impact on contraceptive prevalence rate of using Interpersonal Communication Agents to carry out door-to-door demand generation activities for family planning in targeted districts in the north.

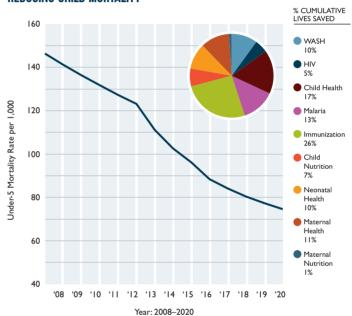
- Improve the capacity of state and local government authorities to release health funds in a timely manner, while encouraging state leadership to invest in core health interventions and both public and private sector solutions.
- Address persistent challenges to routine immunization systems strengthening by implementing the recently endorsed 2013–2015 National Routine Immunization Strategic Plan.
- Focus on household- and community-based primary health care in the north.
- Expand access to long-acting reversible contraception for populations with less ability to access facility-based services, using mobile outreach activities that are currently implemented on a limited scale.
- Strengthen critical health system functions, including health governance and financing, human resources, supply chain, and health information, at local, state, and national level.
- Scale up integrated community case management by drug shops, based on analysis of USAID pilot.

1990	<b>97M</b> Total Population ↑	<b>17M</b> Population Under 5 Years ↑	<b>848K</b> Under-5 Deaths /Year ↓	<b>213</b> Under-5 Mortality Rate Per 1,000 Live Births ↓	<b>4.3M</b> Births ↑	<b>1,110</b> Maternal Mortality Ratio Per 100,000 Live Births	
2012	169M	28M	826K	124	6.5M	560*	
201	169M	28M	826K	124	6.5M		201

PROJECTED INTERVENTION IMPACTS
OVER FIRST 5 YEARS OF LIFE: 2012-2020



## BENDING THE CURVE: REDUCING CHILD MORTALITY



## **WORKING TOGETHER, WE CAN REACH THESE GOALS**

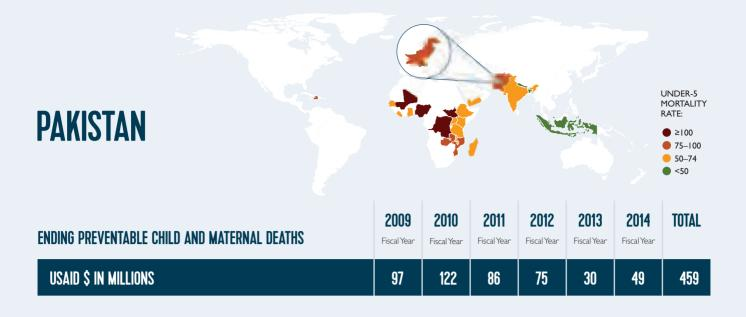
	Under-5 Mortality Rate per 1,000	Maternal Mortality Ratio per 100,000		
2012	124	<b>560</b> *		
2020	75	339		
2035	20	50		
*2013				
DI COCO				

# 2.7 MILLION CHILD LIVES SAVED

OF WHICH 713,000 ARE DEATHS AVERTED DUE TO FAMILY PLANNING INTERVENTIONS

# 107,000 WOMEN'S LIVES SAVED

OF WHICH 64,000 ARE DEATHS AVERTED DUE TO FAMILY PLANNING INTERVENTIONS



### **USAID HAS COMMITTED TO:**

Elevate maternal and child health across 1,000 maternal, newborn, and child health centers:

- Support 1,000 midwives to establish their practices in the community through maternal, newborn, and child health centers and strengthen their capacity in emergency obstetric and newborn care.
- Promote early initiation of and exclusive breastfeeding for the first six months.
- Introduce use of misoprostol for home-based births to prevent postpartum hemorrhage.
- Reduce birth asphyxia by training skilled attendants on Helping Babies Breathe and neonatal resuscitation.
- Introduce chlorhexidine use to prevent newborn sepsis.
- Strengthen case management of diarrhea and pneumonia.
- Support the operational integration of family planning and maternal, newborn, and child health services.

#### Expand access to immunization:

 Support the Government in the establishment of a vaccine logistics management information system for effective management including reduction of wastage, utilization, forecasting, and accountability of vaccines for enhanced routine immunization coverage.

# Advance family planning and reproductive health:

- Build private and public sector capacity through 320 social franchises and 20 outreach teams providing a range of family planning services.
- Advocate for host government procurement and distribution of contraceptives for improved commodity security.

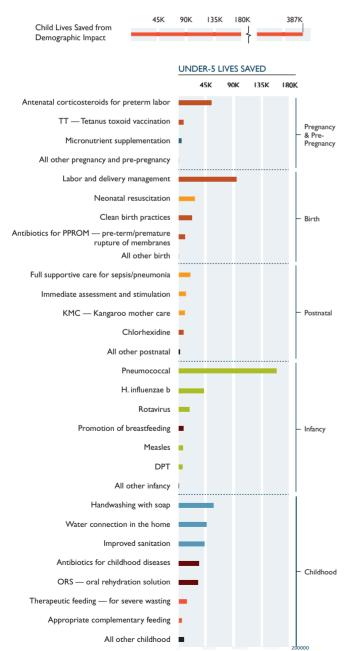
### Support health systems strengthening:

 Strengthen critical health system functions, including human resources, supply chain, health information, and health financing — all of which will improve the sustainability and quality of and access to RMNCH services in Pakistan.

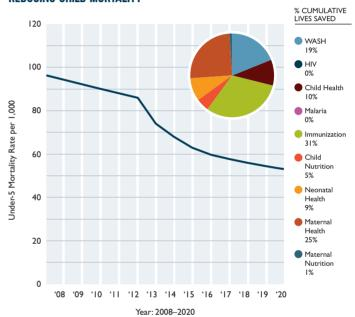
- Strengthen health financing and advocate for increased host government investments, allocation, and utilization of resources in primary healthcare, family planning, WASH, and nutrition.
- Engage the private sector on WASH and nutrition, as 44% of children are stunted and 15% are wasted.

1990	119M Total Population ↑	<b>20.9M</b> Population Under 5 Years ↑	<b>619K</b> Under-5 Deaths /Year ↓	<b>138</b> Under-5 Mortality Rate Per 1,000 Live Births ↓	<b>5M</b> Births ↓	<b>490</b> Maternal Mortality Ratio Per 100,000 Live Births ↓	
2012	190M	21.7M	409K	86	4.6M	170*	

PROJECTED INTERVENTION IMPACTS OVER FIRST 5 YEARS OF LIFE: 2012-2020



## **BENDING THE CURVE:** REDUCING CHILD MORTALITY



## **WORKING TOGETHER, WE CAN REACH THESE GOALS**

	Under-5 Mortality Rate per 1,000	Maternal Mortality Ratio per 100,000		
2012	86	170 <sup>*</sup>		
2020	53	108		
2035	20	<50		
BY 2020				

1.3 MILLION CHILD LIVES SAVED OF WHICH 387,000 ARE DEATHS AVERTED DUE TO FAMILY PLANNING INTERVENTIONS

# 34,000 WOMEN'S LIVES SAVED

OF WHICH 16,000 ARE DEATHS AVERTED DUE TO FAMILY PLANNING INTERVENTIONS

#### UNDER-5 MORTALITY **RWANDA** ≥100 75-100 **50–74 <**50 2009 2010 2011 2014 ΤΩΤΔΙ 2012 2013 ENDING PREVENTABLE CHILD AND MATERNAL DEATHS Fiscal Year Fiscal Year Fiscal Year Fiscal Year Fiscal Year Fiscal Year **USAID \$ IN MILLIONS** 32 38 42 42 42 44 240

### **USAID HAS COMMITTED TO:**

Support the Government of Rwanda's Health Sector Strategy Plan to improve the provision of an integrated package of quality health services in 20 of the country's 30 districts:

- Improve access to primary health care facilities, emergency obstetric and newborn care and post-birth services for mother and newborn, fistula prevention and care, and community case management of malaria, pneumonia and diarrhea.
- Support monitoring to protect gains achieved in immunizations, including pentavalent, rotavirus, and pneumococcal vaccines and the second dose of measles within the standard expanded program on immunization.
- Implement a comprehensive approach to prevent and treat malaria through indoor spraying of homes with insecticides, insecticidetreated mosquito nets, essential antimalarial drugs, and malaria case management, with support from the President's Malaria Initiative.

#### Scale up family planning:

- Strengthen demand for and access to a full range of quality family planning services, including vasectomy and tubal ligation.
- Improve behavior change communication to promote healthy behaviors, notably delaying first pregnancies.
- Encourage male involvement in family planning services and promote culturally sensitive programming.
- Increase the currently very limited role of the private sector, especially pharmacies and private clinics.

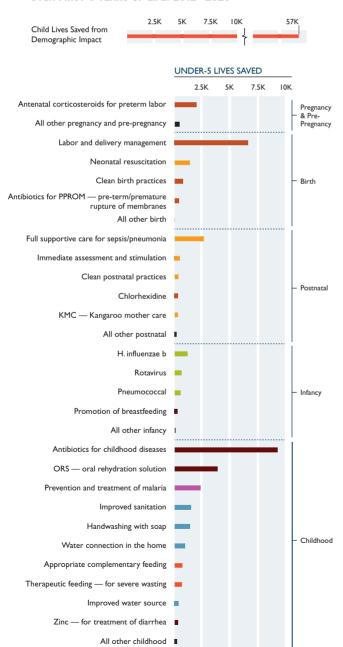
#### Elevate nutrition:

- Scale up community based nutrition interventions, with a focus on the first 1,000 days, to prevent and manage chronic malnutrition.
- Promote breastfeeding and appropriate infant and young child feeding.
- Strengthen identification and management of under-nutrition and itsunderlying causes.
- Integrate nutrition, WASH, and agricultural activities in the Feed the Future Zones of Influence.

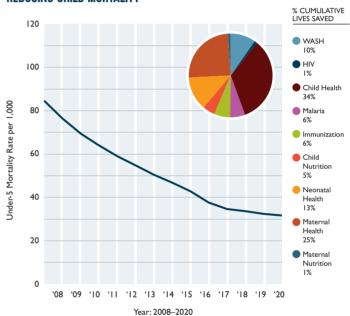
- Support the Government's commitment to ensure and sustain universal access to quality health services.
- Reduce Rwanda's reliance on external financing to fund its health by focusing on resource mobilization, strengthening financial planning and management, and facilitating private sector engagement in the overall health sector.
- Maximize efficiencies in the health system and make calculated investments in innovative solutions in the health sector.
- Strengthen the commodity logistics system nationwide to prevent stock-outs and waste at the service delivery point, notably for family planning and malaria commodities.
- Improve collection, analysis, and use of data for decision-making.
- Strengthen the leadership and governance of the health sector at the central and district levels, and improve coordination between the two.

1990	<b>7M</b> Total Population ↑	<b>1.3M</b> Population Under 5 Years ↑	<b>49.3K</b> Under-5 Deaths /Year ↓	<b>151</b> Under-5 Mortality Rate Per 1,000 Live Births ↓	<b>304K</b> Births ↑	<b>910</b> Maternal Mortality Ratio Per 100,000 Live Births ↓	
2012	11.7M	1.9M	23.6K	55	422K	320*	
						*2013	

PROJECTED INTERVENTION IMPACTS
OVER FIRST 5 YEARS OF LIFE: 2012-2020



## BENDING THE CURVE: REDUCING CHILD MORTALITY



## WORKING TOGETHER, WE CAN REACH THESE GOALS

	Under-5 Mortality Rate per 1,000	Maternal Mortality Ratio per 100,000
2012	55	320 <sup>*</sup>
2020	32	204
2035	20	50
		*2013

BY 2020 ----

# 123,000 CHILD LIVES SAVED

OF WHICH 57,000 ARE DEATHS AVERTED DUE TO FAMILY PLANNING INTERVENTIONS

# 6,800 WOMEN'S LIVES SAVED

OF WHICH 3,900 ARE DEATHS AVERTED DUE TO FAMILY PLANNING INTERVENTIONS

#### UNDER-5 MORTALITY SENEGAL ≥100 75-100 **50–74 <**50 2009 2010 2011 2012 2013 2014 ΤΩΤΔΙ ENDING PREVENTABLE CHILD AND MATERNAL DEATHS Fiscal Year Fiscal Year Fiscal Year Fiscal Year Fiscal Year Fiscal Year **USAID \$ IN MILLIONS** 28 45 47 51 52 54 277

### **USAID HAS COMMITTED TO:**

#### Apply high-impact RMNCH interventions:

- Support the introduction of new interventions: pneumococcal vaccine, chlorhexidine for umbilical cord care, seasonal malaria chemoprevention, and Sayana Press (Depo-Provera in uniject).
- Scale up proven interventions: misoprostol to prevent postpartum hemorrhage, mobile outreach services, and emergency transport systems.
- Support the development of watchdog support groups for women.
- Collaborate with the Feed the Future Initiative in areas with high malnutrition to reduce stunting.
- Help prevent malaria through the procurement and distribution of insecticide-treated mosquito nets through routine systems as well as mass campaigns, with support from the President's Malaria Initiative.

# Promote innovative vendor coordination model:

- Design, integrate, and implement five bilateral health projects simultaneously to maximize cost efficiencies.
- Support an annual integrated and budgeted work plan among partners.
- Co-locate USAID implementing partners in three field offices to ensure effective coordination and alignment with the health sector's planning and budgeting processes.

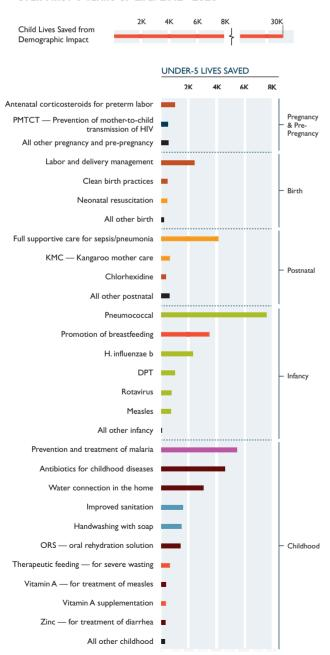
#### Advance health sector reforms:

- Ensure access to quality health services under Senegal's new Universal Health Coverage policy by expanding community-based mutual health insurance models to reach the country's target of 65% insurance coverage by 2017.
- Support scale up of performancebased financing, working closely with the World Bank to scale up USAID's pilot.

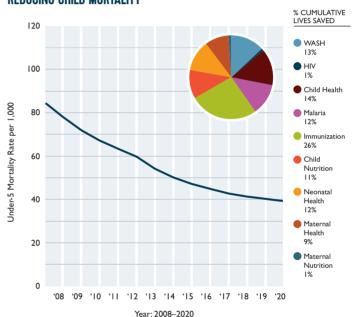
- Sustain the current gains in reducing malaria burden and achieve preelimination as planned by 2018.
- Support health system strengthening efforts, particularly health financing through scaling up the performance-based financing experiment in collaboration with the World Bank and other interested partners.
- Sustain the current momentum in establishing a metrics system that ensures production of data for timely decision-making.
- Pursue and expand public-private partnerships at all levels of the health system.
- Improve governance of the health sector to ensure ownership and sustainability.
- Build a more effective supply chain management system to avoid recurrent commodities stock-outs at the regional and district levels.

1990	<b>7.3M</b> Total Population ↑	<b>1.4M</b> Population Under 5 Years ↑	<b>44K</b> Under-5 Deaths / Year ↓	<b>142</b> Under-5 Mortality Rate Per 1,000 Live Births ↓	<b>342K</b> Births ↑	<b>670</b> Maternal Mortality Ratio Per 100,000 Live Births ↓	
2012	12.9M	2.1M	30K	60	469K	<b>320</b> *	
						*2013	

PROJECTED INTERVENTION IMPACTS
OVER FIRST 5 YEARS OF LIFE: 2012-2020



BENDING THE CURVE: REDUCING CHILD MORTALITY



## **WORKING TOGETHER, WE CAN REACH THESE GOALS**

	Under-5 Mortality Rate per 1,000	Maternal Mortality Ratio per 100,000
2012	60	320 <sup>*</sup>
2020	39	204
2035	20	50
		*2013

BY 2020 -----

# 88,000 CHILD LIVES SAVED

OF WHICH 30,000 ARE DEATHS AVERTED DUE TO FAMILY PLANNING INTERVENTIONS

# 4,300 WOMEN'S LIVES SAVED

OF WHICH 3,100 ARE DEATHS AVERTED DUE TO FAMILY PLANNING INTERVENTIONS

#### UNDER-5 MORTALITY **SOUTH SUDAN** ≥100 **75–100 50–74 >**50 2009\* 2010\* 2011 2012 2013 2014 ΤΩΤΔΙ ENDING PREVENTABLE CHILD AND MATERNAL DEATHS Fiscal Year Fiscal Year Fiscal Year Fiscal Year Fiscal Year Fiscal Year **USAID S IN MILLIONS** 27 27 31 39 35 32 191

### **USAID HAS COMMITTED TO:**

Advance primary health care services in the states of Central and Western Equatoria:

- · Improve the delivery of the minimum package of health services through county implementing partners in all 16 counties in both states, focusing on creating demand for all services, quality improvement, maternal and newborn care (especially antenatal care, assisted deliveries), family planning information and services, HIV testing and PMTCT in collaboration with PEPFAR, community mobilization through village health committees, child health (integrated management of childhood illnesses: Vitamin A: routine immunizations), and WASH activities (social marketing of Water Guard).
- Scale up a Prevention of Postpartum Hemorrhage Program which identifies and trains volunteer "home health promoters" who visit women in the last month of pregnancy from two counties to four additional counties with plans for eventual national scale up.
- Support basic and comprehensive emergency obstetric and site assessments and training in facilities in both states.

Support improved routine immunization services in all 10 states of South Sudan in collaboration with the World Health Organization:

- Intensify active surveillance of vaccine-preventable disease and eradicate polio.
- Strengthen weak health infrastructure at the national and state levels and increase resources to strengthen the routine immunization system.

# Expand access to essential pharmaceuticals:

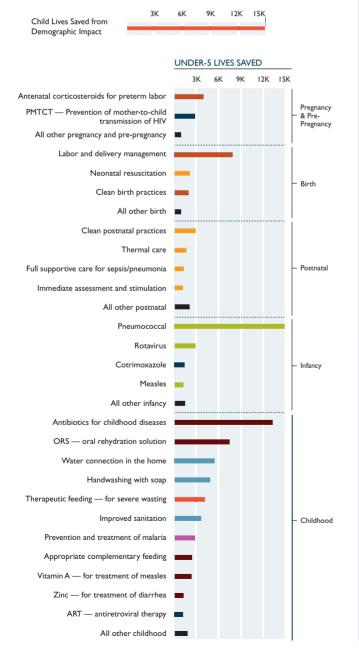
• Support the procurement, storage, and delivery of an emergency \$48 million one-year supply of essential medicines and other health commodities to all counties nationwide with additional technical assistance to strengthen pharmaceutical management and logistics.

- Provide the minimum package of health services across the country to complement humanitarian response.
- Support South Sudan in addressing its health funding shortages and instability in light of the ongoing crisis, and alleviate uncertainty regarding future procurement and distribution of pharmaceutical and health commodities.
- Address the extreme health workforce shortage in South Sudan in all categories of trained health professionals, including physicians and midwives, which led to substantial inequity of health workers among the states and between urban and rural areas, where the majority of the population lives. Overall, 20% of health facilities at the primary level are not operative, mainly due to lack of staff.

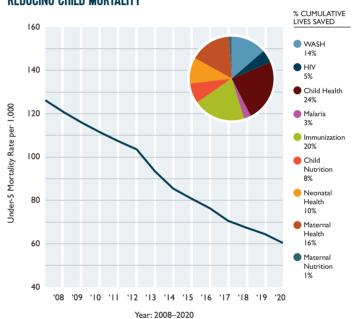
<sup>\*</sup>All funding for these programs prior to FY 2011 was implemented in the southern region of Sudan, as the nation of South Sudan did not gain independence until 2011.

1990	<b>5.8M</b> Total Population ↑	1.1M  Population Under 5 Years ↑	<b>66.2K</b> Under-5 Deaths /Year ↓	<b>251</b> Under-5 Mortality Rate Per 1,000 Live Births ↓	<b>263K</b> Births ↑	<b>1,800</b> Maternal Mortality Ratio Per 100,000 Live Births $\psi$	
2012	10.6M	1.8M	39.5K	104	418K	<b>703</b> *	

PROJECTED INTERVENTION IMPACTS
OVER FIRST 5 YEARS OF LIFE: 2012-2020



BENDING THE CURVE: REDUCING CHILD MORTALITY



## WORKING TOGETHER, WE CAN REACH THESE GOALS

	Under-5 Mortality Rate per 1,000	Maternal Mortality Ratio per 100,000
2012	104	<b>730</b> *
2020	61	370
2035	20	50
		*2013

BY 2020 --

# 116,000 CHILD LIVES SAVED

OF WHICH 15,000 ARE DEATHS AVERTED DUE TO FAMILY PLANNING INTERVENTIONS

# 6,000 WOMEN'S LIVES SAVED

OF WHICH 1,800 ARE DEATHS AVERTED DUE TO FAMILY PLANNING INTERVENTIONS

#### UNDER-5 MORTALITY RATE TANZANIA ≥100 **75–100 50–74 >**50 2009 2010 2011 2013 2014 ΤΩΤΔΙ 2012 ENDING PREVENTABLE CHILD AND MATERNAL DEATHS Fiscal Year Fiscal Year Fiscal Year Fiscal Year Fiscal Year Fiscal Year USAID \$ IN MILLIONS 59 80 85 94 92 93 502

### **USAID HAS COMMITTED TO:**

Promote integrated access to health services, supporting Tanzania's "One Plan" for maternal, newborn, and child health:

- Improve demand for and delivery of high quality RMNCH services in highest-need regions from skilled birth attendance, to essential newborn care, to the case management of childhood illness.
- Provide support through the President's Malaria Initiative for the integrated commodity logistics system as well as technical assistance to quantify annual rapid diagnostic test and artemisinin-based combination therapy needs to ensure availability of malaria and other health commodities in facilities.
- Support the adoption of a national standardized Community Health Worker cadre to encourage women to seek antenatal care and delivery services from trained medical providers.
- Update health care facilities in seven regions to ensure 24 hours/seven days a week delivery and availability of emergency obstetric care.
- Promote early initiation and exclusive breastfeeding during the first six months of life, followed by complementary feeding, through a range of activities, including developing and disseminating a national Social and Behavior Change Communication strategy.

- Strengthen the routine immunization platform, including the vaccine disease surveillance system.
- Expand access to new rotavirus and pneumococcal vaccines, which were launched in 2013, and support the new introduction of measles2 and rubella vaccines.
- Create demand for RMNCH services and key practices, including point-of-use water treatment, hygiene and sanitation, and other healthy practices through television, mobile phones, radio, and print and folk media.
- Integrate care through highimpact interventions, including family planning service provision at HIV care and treatment sites in collaboration with PEPEAR.
- Integrate nutrition and agricultural activities in the Feed the Future
   Zones of Influence.

Strengthen critical health system functions:

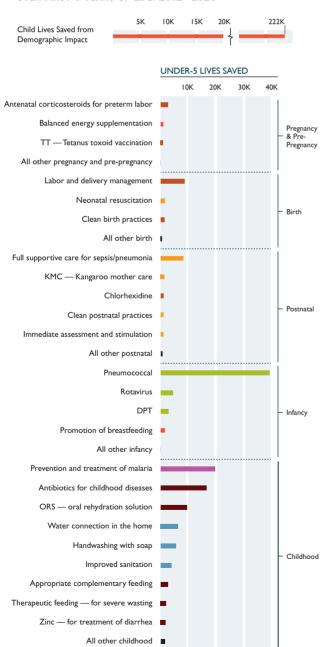
- Improve the availability of commodities at facility level by strengthening the Integrated Logistics Management System, converting from paper to an electronic system, and enabling mobile reporting.
- Support the Government of Tanzania's National Family Planning Costed Implemented Plan, focusing on improving contraceptive security, local capacity building, service delivery, advocacy and demand creation, and management,

- monitoring and evaluation. For example, expand task-shifting efforts to allow Clinical Officers to provide female sterilization in selected regions in the Lake Zone.
- Support a platform to allow data sharing across different health information systems and identify approaches to subsidize the poor without penalizing the health providers who serve them.

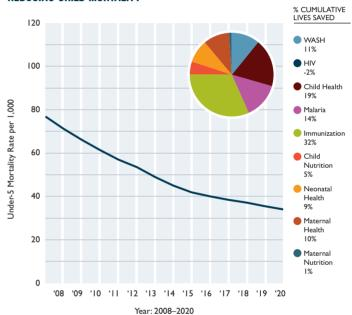
- Address severe shortage and inequitable distribution of health care workers by assisting with strengthening pre- and in-service training curricula improving coordination of community health worker programs across different geographic and technical areas, and strengthening the capacity of district health management teams.
- Engage communities as active
   participants in their own health —
   promoting key preventive behaviors
   and health interventions, as well as
   improving knowledge of when and
   where to seek care.
- Target resources to geographic areas of highest maternal, newborn, and child mortality to accelerate the pace of interventions, such as frequency of mobile outreach services in highest-need areas.

1990	<b>25M</b> Total Population ↑	<b>4.4M</b> Population Under 5 Years ↑	<b>179K</b> Under-5 Deaths / Year ↓	<b>166</b> Under-5 Mortality Rate Per 1,000 Live Births ↓	<b>1M</b> Births ↑	<b>870</b> Maternal Mortality Ratio Per 100,000 Live Births	
2012	47M	8M	98K	54	1.8M	410*	
						*2013	

PROJECTED INTERVENTION IMPACTS
OVER FIRST 5 YEARS OF LIFE: 2012-2020



## BENDING THE CURVE: Reducing Child Mortality



## WORKING TOGETHER, WE CAN REACH THESE GOALS

	Under-5 Mortality Rate per 1,000	Maternal Mortality Ratio per 100,000
2012	54	<b>410</b> <sup>*</sup>
2020	34	261
2035	20	50
		*2013

BY 2020 --

# 460,000 CHILD LIVES SAVED

OF WHICH 222,000 ARE DEATHS AVERTED DUE TO FAMILY PLANNING INTERVENTIONS

# 35,000 WOMEN'S LIVES SAVED

OF WHICH 30,00 ARE DEATHS AVERTED DUE TO FAMILY PLANNING INTERVENTIONS

#### UNDER-5 MORTALITY UGANDA ≥100 **75–100 50–74 <**50 2009 2010 2011 2012 2013 2014 ΤΩΤΔΙ ENDING PREVENTABLE CHILD AND MATERNAL DEATHS Fiscal Year Fiscal Year Fiscal Year Fiscal Year Fiscal Year Fiscal Year **USAID \$ IN MILLIONS** 43 62 71 75 80 86 417

### **USAID HAS COMMITTED TO:**

Shift our approach to focus on regional integrated projects in four regions (North, Southwest, East, and East-Central), covering 61 of Uganda's 112 districts and accounting for 47% of the population.

Improve health service delivery:

- Provide on-the-job training and mentoring for birth attendants to improve the active management of the third stage of labor.
- Expand the Saving Mothers, Giving Life initiative from four to six additional districts to deliver high quality interventions focused on the critical period around labor, delivery, and the first 48 hours postpartum.
- Ensure poor women have access to subsidized vouchers for safe delivery services in collaboration with the World Bank in 70 of the nation's 112 districts.
- Train health workers in emergency obstetric care and newborn resuscitation through Helping Babies Breathe-Plus curriculum.
- Conduct post-introduction evaluation of roll-out of pneumococcal vaccine and strengthen routine immunization systems in low-performing districts.
- Expand coverage of four highly effective malaria prevention and treatment measures, with support from the President's Malaria Initiative. These measures include: indoor residual spraying, insecticide-treated mosquito nets, intermittent preventive

- treatment for pregnant women, and malaria diagnosis and treatment.
- Support the provision of a broad family planning method mix, including implants, injectables, and long-acting reversible and permanent methods through community and mobile outreach services.
- Expand access to family planning vouchers redeemable at accredited private provider networks targeted to the poorest 40% of the population.
- Integrate nutrition and agricultural activities in the Feed the Future Zones of Influence.

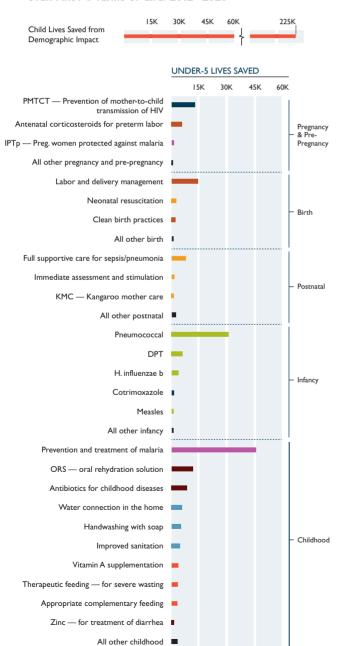
### Strengthening health systems:

- Provide technical assistance to the Government of Uganda to improve the efficiency of recruitment, deployment, and placement of health workers, including advocacy for an increased wage bill allocation that resulted in recruitment of more than 7,000 new health workers.
- Strengthen national supply chain systems with improved policy and regulatory measures, accreditation of dispensing outlets, and financing, procurement planning, warehousing, distribution, and monitoring.
- Roll out a web-based Health Management Information System at the district level to support decentralized data collection, data quality improvement and program evaluation.

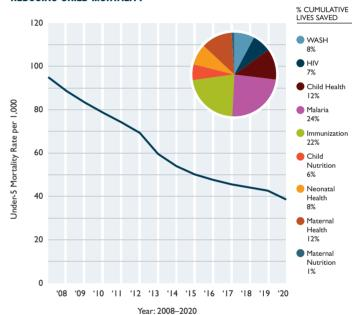
- Develop an effective public system to enable citizens to see exactly where their resources are spent.
- Address challenges of decentralized health service delivery and support local governments to improve resource mobilization.
- Address funding shortages by better engaging with private non-profit organizations and the private sector.
- Address rapid growth in population, which is expected to double within 20 years.

1990	<b>16.5M</b> Total Population ↑	3.5M Population Under 5 Years ↑	<b>145K</b> Under-5 Deaths / Year ↓	<b>178</b> Under-5 Mortality Rate Per 1,000 Live Births ↓	<b>875K</b> Births ↑	600 Maternal Mortality Ratio Per 100,000 Live Births ↓	
2012	33.6M	6.5M	103K	69	1.5M	360*	
						*2013	

PROJECTED INTERVENTION IMPACTS
OVER FIRST 5 YEARS OF LIFE: 2012-2020



## BENDING THE CURVE: REDUCING CHILD MORTALITY



## WORKING TOGETHER, WE CAN REACH THESE GOALS

	Under-5 Mortality Rate per 1,000	Maternal Mortality Ratio per 100,000		
2012	69	360 <sup>*</sup>		
2020	39	229		
2035	20	50		
BY 2020				
DI LULU				

# 509,000 CHILD LIVES SAVED

OF WHICH 225,000 ARE DEATHS AVERTED DUE TO FAMILY PLANNING INTERVENTIONS

# 21,000 WOMEN'S LIVES SAVED

OF WHICH 15,000 ARE DEATHS AVERTED DUE TO FAMILY PLANNING INTERVENTIONS

#### UNDER-5 MORTALITY YEMEN ≥100 75-100 **50–74 <**50 2009 2010 2011 2012 2013 2014 ΤΩΤΔΙ ENDING PREVENTABLE CHILD AND MATERNAL DEATHS Fiscal Year Fiscal Year Fiscal Year Fiscal Year Fiscal Year Fiscal Year **USAID \$ IN MILLIONS** 11 10 9 8 8 9 55

### **USAID HAS COMMITTED TO:**

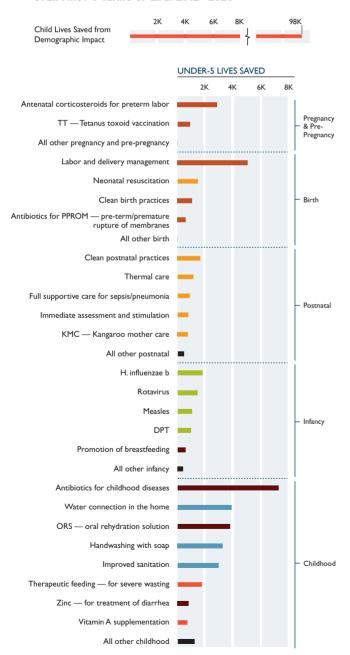
- Improve maternal and child outcomes in four focus governorates with a package of 10 key high-impact interventions called "Best Practices for Day of Birth," including development of birth preparedness plans and skilled attendance at home deliveries.
- Support the development of a checklist for the Best Practice
   Package and program tools for
   Respectful Maternity Care, as well as establish a core group of 40 family planning trainers.
- Improve workforce preparedness by strengthening midwifery pre-service institutes, scaling up to cover 10 of the 22 institutes within the next year.

- Strengthen routine immunization offered through services at fixed posts in four focus governances, using all components of the Reach Every District approach.
- Update national policies, clinical guidance, and competency-based training and job aids to include the 10 high-impact practices included in the package.
- Support governorate and district level health teams in four focus governorates to strengthen their skills in planning, supportive supervision, and data collection and analysis.
- Strengthen national capacity to improve and manage the national supply chain system and commodity security for family planning and MNCH commodities.

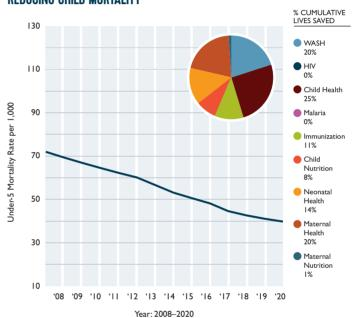
- Leverage USAID's focus on resilience to improve strategic coordination, reduce risk, and improve social, health, and economic conditions of vulnerable populations.
- Integrate nutrition messages in health services, focusing on chronic malnutrition for children under five, in coordination with the Government of Yemen and other donors.
- Scale up family planning programming at all levels with emphasis on increasing demand, improving quality, expanding method mix, and reaching women who have limited access to health facilities.
- Strengthen facility, community, and interpersonal social behavior change communication efforts.
- Promote gender equity across the social, educational, and employment sectors.
- Leverage GAVI Alliance and Government investments to expand and sustain the gains made in routine immunization coverage, and the recent introduction of pneumococcal and rotavirus vaccines.
- Boost immunization coverage and ensure that high coverage with all antigens is achieved.

1990	11.8M  Total Population ↑	<b>2.5M</b> Population Under 5 Years ↑	<b>71K</b> Under-5 Deaths /Year ↓	<b>125</b> Under-5 Mortality Rate Per 1,000 Live Births ↓	<b>570K</b> Births ↑	<b>610</b> Maternal Mortality Ratio Per 100,000 Live Births ↓	
2012	24.6M	3.8M	<b>43K</b>	60	813K	270*	
						*2013	

PROJECTED INTERVENTION IMPACTS
OVER FIRST 5 YEARS OF LIFE: 2012-2020



## BENDING THE CURVE: REDUCING CHILD MORTALITY



## **WORKING TOGETHER, WE CAN REACH THESE GOALS**

	Under-5 Mortality Rate per 1,000	Maternal Mortality Ratio per 100,000
2012	60	<b>270</b> *
2020	40	172
2035	20	50
		*2013

BY 2020

# 183,000 CHILD LIVES SAVED

OF WHICH 98,000 ARE DEATHS AVERTED DUE TO FAMILY PLANNING INTERVENTIONS

# 5,300 MOTHERS LIVES SAVED

OF WHICH 4,100 ARE DEATHS AVERTED DUE TO FAMILY PLANNING INTERVENTIONS

#### UNDER-5 MORTALITY ZAMBIA ≥100 75-100 **50–74 <**50 2009 2010 2011 2013 2014 ΤΩΤΔΙ 2012 ENDING PREVENTABLE CHILD AND MATERNAL DEATHS Fiscal Year Fiscal Year Fiscal Year Fiscal Year Fiscal Year Fiscal Year **USAID \$ IN MILLIONS** 34 48 50 53 52 54 290

#### **USAID HAS COMMITTED TO:**

Support joint U.S. Government and Government of the Zambia's health goals:

- Expand Saving Mothers Giving Life (SMGL) initiative from four districts to 16 districts in collaboration with PEPFAR.
- Increase institutional deliveries and coverage of emergency obstetric and neonatal care services in all districts and improve appropriate use of uterotonics to prevent postpartum hemorrhage.
- Improve access to ARVs for HIV+ pregnant and postnatal women.
- Initiate early exclusive breastfeeding, use of chlorhexidine, and Helping Babies Breathe partnership to decrease newborn complications from prematurity, sepsis, and birth asphyxia.
- Increase number of children receiving Vitamin A supplementation, receiving a diverse diet, ORS, and zinc, and sleeping under insecticide-treated mosquito nets.
- Increase immunization coverage through Zambian-led Reach Every Child in Every District Strategy.
- Improve malaria case management through training and supervision of facility and community-based staff as well as procurement and distribution of rapid diagnostic tests and artemisinin-based combination therapy, with support from the President's Malaria Initiative.

- Pilot the Scaling Up Nutrition
   1,000 Most Critical Days Program
   in 14 districts.
- Reduce unmet need for contraception and adolescent pregnancy rate in 27 districts.
- Integrate nutrition and agricultural activities in the Feed the Future Zones of Influence.

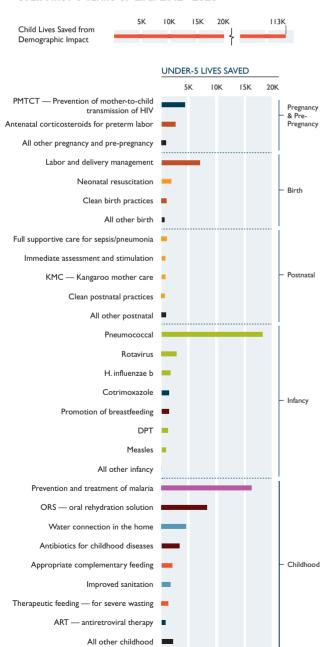
### Improve health systems:

- Focus on a health systemstrengthening approach with the newly launched MOH electronic Logistics Management Information System that will enable a transition from a paper-based system of data management to an electronic format.
- Promote the Ministry of Health's National Health Worker Retention Scheme by supporting newly remunerated community health agents, appropriate task shifting, and use of the human resource information system/database to address human resource challenges. Promote community-based report cards to allow the communities to track progress.

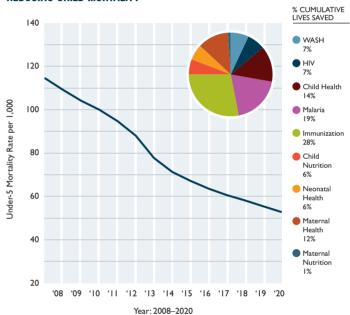
- Foster innovative private sector and country-led solutions by funding local organizations like CHAMP to conduct Private Sector Skills Gap Analyses.
- Implement innovative solutions for health outcomes, such as GeneXpert, to automate TB diagnosis and minimize the risk of TB transmission to clinical staff.
- Strengthen the watchdog function of civil society to minimize cases of corruption by service providers.

1990	<b>7.6M</b> Total Population ↑	<b>1.4M</b> Population Under 5 Years ↑	<b>63K</b> Under-5 Deaths / Year ↓	<b>192</b> Under-5 Mortality Rate Per 1,000 Live Births ↓	<b>339K</b> Births ↑	470  Maternal Mortality Ratio Per 100,000 Live Births ↓	
2012	13.8M	2.5M	50K	89	596K	280*	
						*2013	

PROJECTED INTERVENTION IMPACTS
OVER FIRST 5 YEARS OF LIFE: 2012-2020



## BENDING THE CURVE: REDUCING CHILD MORTALITY



## **WORKING TOGETHER, WE CAN REACH THESE GOALS**

	Under-5 Mortality Rate per 1,000	Maternal Mortality Ratio per 100,000
2012	89	280 <sup>*</sup>
2020	53	178
2035	20	50
		*2013

BY 2020 --

# 243,000 CHILD LIVES SAVED

OF WHICH 113,000 ARE DEATHS AVERTED DUE TO FAMILY PLANNING INTERVENTIONS

# 11,000 MOTHERS LIVES SAVED

OF WHICH 8,400 ARE DEATHS AVERTED DUE TO FAMILY PLANNING INTERVENTIONS

# **ACTING ON THE CALL**

The following two sections — the first by UNICEF (Sharpening the Focus) and the second by USAID (Technical Approaches to Proven Interventions) — address the continuum of global health and guide our efforts to program effectively in support of country-led action plans. The UNICEF chapter presents an analysis of the key bottlenecks, as well as solutions to break these barriers. The USAID chapter details the proven interventions — organized in eight technical areas — that deliver the greatest results in child and maternal survival.

# UNICEF: Sharpening the Focus on Bottlenecks

As a core element of A Promise Renewed, governments and partners committed to review and sharpen national plans to identify the barriers to increased coverage of services and adequate care practices.

Across the 24 priority countries, analyses of key bottlenecks for many of the major interventions and their causes have been conducted with the technical support of UNICEF, primarily in the deprived districts where the burden of mortality and disease were the highest. In spite of the diversity of information sources used, the comparative analysis across countries shows systematic trends and clear findings.<sup>1</sup>

The 24 priority countries were grouped in three categories according to their under-five mortality rates (Table 1).

#### TABLE 1. COUNTRIES INCLUDED IN THE ANALYSIS Higher Under-5 Democratic Republic of the Congo (COD), Mali (MLI), Mortality Rate Nigeria (NIG), South Sudan (SSD), Afghanistan (AFG), (over 80) Mozambique (MOZ), Zambia (ZMB), Pakistan (PAK) Medium Under-5 Haiti (HTI), Liberia (LBR), Kenya (KEN), Ghana (GHA), Mortality Rate Malawi (MWI), Uganda (UGA), Ethiopia (ETH) (61 - 80)Lower Under-5 Yemen (YEM), Senegal (SEN), Madagascar (MDG), India Mortality Rate (IND), Rwanda (RWA), United Republic of Tanzania

Seven important interventions were examined, from immunization to essential delivery and newborn care, and categorized according to their delivery platforms (Table 2). Clinical services, such as treatment of sick children and essential delivery and newborn care, are provided by skilled health workers in health facilities; other interventions, such as immunization or Vitamin A supplementation, are

(60 or below)

also delivered by health workers, but possibly outside of the health facility. Another set of interventions, including breastfeeding promotion, is largely delivered in the community. While not all of the technical areas covered in this report were analyzed for bottlenecks, strengthening our understanding of these interventions in detail provides an indication of the potential barriers elsewhere, including in family planning.

(TZA), Nepal (NPL), Bangladesh (BGD), Indonesia (IDN)

#### TABLE 2. INTERVENTIONS AND DELIVERY PLATFORMS ANALYSIED

DELIVERY PLATFORM	INTERVENTIONS ANALYZED
Community-Based Interventions	Infant and Young Child Feeding; Water, Sanitation, and Hygiene
Outreach/ Schedulable Services	Immunization;Vitamin A Supplementation
Clinical Services	Management of Diarrhea and Pneumonia; Essential Delivery and Newborn Care; Referral Maternal and Newborn Care

<sup>&</sup>lt;sup>1</sup> For the purpose of aggregation and comparability, all the available information from previous bottleneck exercises reanalyzed and synthesized using the framework described in Table 3.



TABLE 3. DESCRIPTION OF COVERAGE BOTTLENECKS AND THEIR CAUSES

	COVERAGE Bottlenecks	DESCRIPTION	EXAMPLES OF CAUSES IDENTIFIED
Enabling Environment	Social Norms	Social rules of behavior that are mainly driven by social pressure	Inadequate child feeding decisions are made by father or mother-in-law, who follow traditional practices
	Policies & Legislation	Adequacy of laws and policies at national and sub-national levels	National policy does not include use of corticosteroids for premature labor
	Budget & Expenditure	Allocation & disbursement of required resources at national and sub-national levels and efficiency of use	Erratic disbursements to lower level affect quality and frequency of outreach sessions
	Management & Coordination	Clarity of roles and accountabilities and mechanism for coordination/partnership	No institutions accountable for child nutrition, leading to uncoordinated and ineffective approach.
Supply	Availability of Commodities	Timely presence of commodities or inputs required to deliver a service or adopt a practice	Frequent stockouts of vaccines due to weak forecasting
	Availability of Human Resources	Timely presence of human resources capable of providing a service or promoting a practice/behavior	Insufficient number of staff with skills to treat pneumonia due to limited training capacities
	Geographical Access	Physical capacity to access facilities and information	Large proportion of population without access, as facilities are more than 5 km. away.
Demand	Initial Utilization	Initial care seeking/initial adoption of practices	Low use of existing services due to financial barriers
	Continuity	Timely initiation and completion of intervention/practice	High dropout rate in immunization due to lack of follow-up from health workers
Quality	Quality	Compliance with required standards or protocols	Inadequate diagnosis and treatment due to poor skills, job aids, and supervision

In each of the 24 countries, bottlenecks were identified and prioritized across the 10 categories (Table 3). Only the most critical were included in the analysis. The causes of these bottlenecks, as well as country typologies, are presented in Tables 4, 5, and 6.

# 1. Community-based interventions and family practices

#### I.I. Priority bottlenecks and key causes

Overall the most common coverage bottlenecks for community-based interventions and practices were related to detrimental social norms, low levels of utilization, and poor quality. In the high and medium-mortality countries insufficient budgets and expenditures remain a common bottleneck for this group of interventions.

For many countries — including those with low levels of mortality — there remain widespread misconceptions regarding the origins of common diseases and effectiveness of new interventions, such as use of ORS and zinc for treatment of diarrhea. The entrenched local preferences for traditional providers and methods, along with a lack of awareness of new community health workers, continue to hinder the utilization of these life-saving health providers in many countries. This barrier is also related to inadequate skills and a lack of motivation among community workers, which were identified across many countries as common reasons for the slow uptake of more healthy behaviors.

Underlying these causes, especially in high and medium-mortality countries, is that family and community practices —

such as early initiation of breastfeeding, timely and adequate complementary feeding, use of sanitation facilities, hand washing, and drawing water from safe sources — are often not considered the government's responsibility or included as part of standard health services.

# 1.2 Examples of strategies for addressing bottlenecks in community based services

- In nine West and Central African countries key stakeholders are working to develop joint monitoring frameworks and concrete sustainability checks at the district level.
- National strategies are being developed in high priority countries in the coordination with the Scaling Up Nutrition movement; this political mobilization is complemented by other legal and institutional efforts, such as the control of marketing of breast milk substitutes in countries such as Liberia and Senegal.
- "Community Approaches to Total Sanitation" (CATS) has been developed to address entrenched beliefs regarding sanitation. The key element is the introduction of a new social norm — such as household and school latrine building and use or hand washing — by mobilizing the community to take a collective decision that leads to communitywide behavior change. CATS is already being implemented in more than 50 countries around the world and around approximately 10 million people have access to their own latrine as a result of CATS interventions.

#### 2. Outreach/schedulable services

# 2.1. Priority bottlenecks and key causes

For services that are frequently given by health worker outreach, such as immunization and vitamin A supplementation, the most commonly prioritized coverage bottleneck was lack of geographic access, followed closely by problems with the availability of commodities. Second tier issues are management and coordination, human resources and policy problems, and budgets and expenditures, especially for lower-mortality countries.

The problem with geographic access is to be expected, since these services must reach remote and inaccessible populations, which are often also threatened by insecurity. Weak management of supplies, especially as vaccines require a cold chain, is another widespread cause of poor coverage. The introduction of new vaccines further increases the requirements on the cold chain and strains even relatively strong logistics systems.

Inadequate budgets make it difficult to procure additional funding for new vaccines, and to provide reliable ontime funding for vaccine purchase, cold chain operations and outreach costs. Failures and delays in funding translate very directly into disrupted services. Outreach also depends on reliable management at each level. In a number of countries either the number or skills of staff — or both — are insufficient compared to needs.

TABLE 4. CAUSES OF BOTTLENECKS FOUND FOR COMMUNITY-BASED INTERVENTIONS AND PRACTICES

COVERAGE Bottlenecks	CAUSES OF BOTTLENECKS FOUND	HIGHER UNDER-5 Mortality Rate (Over 80)	MEDIUM UNDER-5 Mortality Rate (61-80)	LOWER UNDER-5 Mortality Rate (60 or Below)
Social Norms	Misconceptions about origin of disease and effectiveness of interventions	ZMB, MOZ	KEN	SEN,TZA,YEM, MDG
	Limited decision power of pregnant women and mothers	MOZ, PAK	KEN	
	Entrenched preference for traditional methods/ practitioners	PAK, COD,NIG	KEN	NPL, BGD, SEN
Policies & Legislation	Inadequate/unclear policies/strategies		UGA, KEN	YEM
	Policies/strategies existing, but poorly applied	MOZ	KEN	IDN, MDG
	Lack of policies/strategies	MOZ	LBR, KEN	TZA
	Ineffective regulation for private providers			SEN
Budget & Expenditure	Insufficient/inadequate allocation due to low political priority	PAK, ZMB, MOZ	UGA, KEN,MWI	TZA
	Unpredictable/ insufficient flow of funds to lower levels	ZMB, MOZ		
Management & Coordination	Inadequate/lacking mechanisms for coordination of partners/stakeholders	AFG	KEN	IDN
	Unclear institutional leadership and accountabilities	MOZ		TZA
Availability of Commodities	Inadequate policies and budgets for supplies	PAK		
	Weak management of distribution of commodities			IND,YEM
	Inadequate equipment, infrastructure, and means for storage and transport			IND,YEM
Availability of Human Resources	Insufficient number of staff	AFG, ZMB	UGA	TZA
	Poor distribution of staff			TZA

TABLE 4. CAUSES OF BOTTLENECKS FOUND FOR COMMUNITY-BASED INTERVENTIONS AND PRACTICES

COVERAGE Bottlenecks	CAUSES OF BOTTLENECKS FOUND	HIGHER UNDER-5 Mortality rate (Over 80)	MEDIUM UNDER-5 Mortality Rate (61-80)	LOWER UNDER-5 Mortality rate (60 or below)
Availability of Human Resources (continued)	Staff lack capacity to do job	AFG, MOZ, ZMB, NIG, COD	LBR, KEN	MDG,TZA, RWA
	Insufficiently motivated/poorly managed staff	AFG	LBR	
Geographical Access	Insufficient functional facilities/providers	MOZ, COD		IDN
	Inadequate geographical distribution of facilities/providers	MOZ, COD	UGA, KEN	YEM,TZA,TZA
	Inadequate scheduling or timing of services			NPL, IDN, IND, BGD
Initial Utilization	Families unable to pay for direct and indirect costs to use services/adopt practices	PAK		
	Lack of awareness, misconceptions, traditional beliefs, and weak social support.	ZMB, NIG	KEN, MWI, UGA	NPL, SEN
Continuity	Poor follow-up by health workers			IDN
	Lack of/inadequate maintenance of water and sanitation facilities			TZA
	Lack of awareness of importance completion of interventions/sustenance of practice		ETH	MDG, NPL
Quality	Inadequate skills and/or motivation of health providers	MOZ, PAK	ETH, KEN, MWI	IND, IDN, MDG SEN, YEM
	Lack of supervision, monitoring, and accountability	MOZ, PAK, COD	KEN, MWI	BGD, IDN
	Inadequate management of services at the point of delivery	AFG	KEN	
	Poor understanding and social support for practices/ behaviors	COD, MLI, PAK		RWA, BGD

TABLE 5. CAUSES OF BOTTLENECKS FOUND FOR OUTREACH/SCHEDULABLE SERVICES

COVERAGE Bottlenecks	CAUSES OF BOTTLENECKS FOUND	HIGHER UNDER-5 Mortality rate (Over 80)	MEDIUM UNDER-5 Mortality rate (61-80)	LOWER UNDER-5 Mortality rate (60 or below)
Social Norms	Entrenched preference for traditional methods/practitioners	MOZ	ETH, PAK, MDG	
	Mistrust of modern technologies/institutions exacerbated by socio-political/religious conflicts	MLI, PAK, NGA		
Policies & Legislation	Outdated policies/strategies (excludes current technologies/good practices)	PAK		BGC,
	Inadequate/unclear policies/strategies	AFG, COD, ZMB,MOZ	KEN	MDG, RWA,NEP
	Lack of policies/strategies	NGA,SSD,	KEN	
Budget & Expenditure	Insufficient/inadequate allocation due to low political priority	PAK, MOZ, ZMB	UGA, KEN, ETH	IDN, RWA, TZA MDG
	Unpredictable/ insufficient flow of funds to lower levels	SSD, NGA	LBR, HIT,UGA	MDG
	Excessive dependency on donors	AFG, ZMB		BDG, NPL,TZA, SEN,YEM
Management & Coordination	Weak management capacities and processes	COD, MOZ, PAK	HIT, LBR	TZA,YEM, IND
	Unclear institutional leadership and accountabilities		ETH	
	Inadequate information systems	MLI, SSD	HIT, ETH, UGA	RWA
	Concurrent campaigns lead to poor planning and coordination	NGA	GHA, KEN	
Availability of Commodities	Inadequate policies and budgets for supplies	PAK, NIG, MOZ,	GHA, ETH	BGD
	Poor planning/forecasting	NIG, ZMB		MDG, RWA, IDN
	Insufficient/delayed procurement/local production	PAK	ETH	IND
	Weak management of distribution of commodities	PAK, SSD, COD, ZMB, MOZ, NIG	UGA, MWI, HTI, LBR	YEM, MDG, SEN,TZA, IDN

TABLE 5. CAUSES OF BOTTLENECKS FOUND FOR OUTREACH/SCHEDULABLE SERVICES

COVERAGE Bottlenecks	CAUSES OF BOTTLENECKS FOUND	HIGHER UNDER-5 Mortality rate (Over 80)	MEDIUM UNDER-5 Mortality Rate (61-80)	LOWER UNDER-5 Mortality rate (60 or below)
Availability of Commodities (continued)	Inadequate equipment, infrastructure, and means for storage and transport	COD, PAK, MOZ, SSD, NIG	UGA, MWI, LBR	MDG, RWA
Availability of Human Resources	Insufficient number of staff	AFG, ZMB, SSD	UGA	YEM, NPL, MDG,TZA
	Poor distribution of staff			YEM
	Staff lack capacity to do job	MOZ, SSD	HTI, UGA, ETH	
	Insufficiently motivated/poorly managed staff		UGA	MDG
Geographical Access	Insufficient functional facilities/providers	ZMB, NIG	MWI, LBR, KEN, GHA	
	Inadequate geographical distribution of facilities/providers	ZMB, PAK, MOZ	UGA, KEN	YEM, SEN, NPL, MDG
	Inadequate scheduling or timing of services	NIG	MWI	TZA, IND
	Contextual challenges (insecurity, illegal settlements, difficult terrain, nomadism)	ZMB, SSD, PAK, MLI, COD, AFG, AFG	LBR, GHA, ETH	YEM,TZA, NPL, MDG, IND, BGD
Initial Utilization	Lack of awareness, misconceptions, traditional beliefs, and weak social support.	AFG	MWI, UGA	IND, IDN
	Poor interpersonal skills and attitudes of health workers	COD, PAK	ETH	
Continuity	Late referral and delays in providing care	MLI		
	Poor follow up by health workers	MOZ, NIG	GHA, MWI, ETH, KEN	MDG
	Poor interpersonal skills and attitudes of health workers	NIG	ETH, LBR	YEM
Quality	Inadequate skills and/or motivation of health providers	SSD		RWA
	Lack of supervision, monitoring, and accountability			IDN,TZA, RWA
	Inadequate management of services at the point of delivery	SSD		

Social norms remain a bottleneck in some high-mortality countries, where mistrust of modern technologies or institutions has been exacerbated by socio-political or religious conflicts.

# 2.2. Examples of strategies for addressing bottlenecks in outreach/ schedulable services

- Reach Every Child is an integrated approach that aims at improving local management, defining local strategies to address problems of accessibility for deprived populations and mobilizing communities to support demand. It is implemented in 53 countries, in mostly in sub-Saharan Africa and Southeast Asia.
- Complementary to Reach Every Child, the Effective Vaccine Management initiative assesses and addresses the different issues to ensure the availability of vaccines. In Mozambique, for example, the Ministry of Health has developed a specific plan to track progress in reducing inequities in immunization coverage.
- Vitamin A Supplementation delivery is often incorporated into planned campaigns to deliver polio and measles vaccines. Recognizing the problems that come with frequent campaigns, some countries have shifted toward enhanced routine outreach. In Ethiopia, Vitamin A supplementation delivery has shifted from biannual Enhanced Outreach Services to quarterly Community Health Days when communities are mobilized to come to fixed sites.
- Improved micro-planning, bottom-up forecasting, and use of innovations such as mTRAC in Uganda are enabling countries to eliminate stockouts (See Box on mTrac).

## **mTRAC**

Launched by the Ministry of Health in Uganda with support from UNICEF and FIND Diagnostics, mTrac is an innovation that uses mobile phones and RapidSMS to track health facility stock of essential medicines. It allows health facility workers to send real-time data to district and central level to avoid stock-outs and strengthen transparency and accountability for drugs. Using mTrac, the Ministry of Health receives up-to-date information on medicine stocks, and district health offices are able to successfully work with the National Medical Stores for re-supply.

- Uninterrupted refrigeration of vaccines is vital. Maintaining the required cold chain from the manufacturer to the child is an enormous challenge, particularly in communities off the main grid or with intermittent electric supply. Weak links in a system can result in the loss of millions of doses of vaccines. Technological innovations have strengthened the reach and stability of supply systems through improved solar refrigerators. Affordable refrigeration systems utilize the solar array to directly drive a compressor that cools or freezes a liquid that in turn cools the vaccine no longer relying on an electric battery to provide energy to run the compressor.
- Issues of geographic access and utilization are being addressed using context-specific strategies, such as contracting out to NGOs, establishing additional contact points for service delivery in both urban and rural areas, mobilizing transportation to support outreach and using traditional or religious leaders to encourage communities

to bring children for services. For example, the REC strategy has "linking services with communities" as one of its five key components, through which community volunteers are identified and given a role, such as following up with defaulters and holding regular meetings.

#### 3. Clinical Services

## 3.1 Priority bottlenecks and key causes

The most frequent coverage bottlenecks for effective coverage of clinical services were both supply side issues — commodities, human resources, and geographical access — and demand side, such as low initial utilization. The causal analysis shows that an insufficient number of staff to provide services was the most common cause of bottlenecks in human resources, while inadequate skills and inequitable distribution, especially to rural areas, also block progress.

In high-mortality countries, the most significant bottleneck was the limited availability of commodities, due mostly to issues of insufficient or delayed procurement, poor planning and forecasting, and weak management of

## **INTEGRATED COMMUNITY CASE MANAGEMENT (ICCM)**

In most high-mortality countries, facility-based services alone do not provide adequate access to timely treatment of main childhood killers, especially to the most vulnerable and hard-to-reach populations. UNICEF, USAID, and other partners are supporting the iCCM strategy, which strengthens health systems through the training, equipping, and supporting of front-line community-based workers to deliver a package of essential, high-impact interventions and services for the major killers of young children (malaria, pneumonia, diarrhea, and severe malnutrition). One important result is the development of a functional community-based service delivery platform. While countries will need to continue to focus on using their large cadres of CHWs to make further gains in child health and nutrition, they can also now leverage this community-based platform to support and deliver a broader range of RMNCH and nutrition interventions. A global symposium was organized in January 2014 in an effort to consolidate evidence and improve coordination to inform further effective scale-up.

distribution. Some larger countries that aim to produce essential drugs locally find it difficult to do so at scale and with quality. Remaining bottlenecks are found in the actual use of available services, either because families find it difficult to pay for care, particularly for inpatient care, they lack awareness, or they adhere to traditional practices, including social norms restricting the transportation of newborns. These are more common in high-mortality countries.

Some countries identified a need to update their protocols to support newer interventions, such as chlorhexidine, dispersible amoxicillin, antenatal corticosteroids for pre-term labor, and zinc for diarrhea, as well as to revise their policies to allow the shifting of these services to lower-level facilities or to the community.

Although issues of timeliness, continuity and quality of services were more frequently identified as bottlenecks in medium and lower-mortality countries, these problems are likely also common in higher-mortality settings. Ultimately, identifying barriers to progress is an exercise in relativity. In countries with very basic system failures, timeliness and quality are not yet the highest priorities.

## 3.2 Examples of strategies for addressing bottlenecks in clinical services

Commodities:

- Extend systems of planning, forecasting, procurement and distribution used for other health programs to cover all key RMNCH commodities.
- Build logistics capacity to handle the increased load. For example, Nigeria traditionally did not conduct national forecasting or procurement for any maternal, newborn or sick child commodities, leaving these issues to the state level. With the launch of the Saving One Million Lives program in 2012, the government has worked with the UN Commission on Life-Saving Commodities to now carry out forecasting exercises and procurement plans for a wider range of key commodities — building up the previously weak and divided national logistics systems to handle these commodities.
- Utilize innovations that are being developed to improve supply systems:
  - Mobile technology to increase the speed, transparency and level of detail of stock information, such as mTrac.
  - "Vendor managed supply systems" (outsourcing facility stock quantification to the supply service)
  - Results-based financing schemes that delegate supply purchase decisions to health facilities

TABLE 6. CAUSES OF BOTTLENECKS FOUND FOR CLINICAL SERVICES

COVERAGE Bottlenecks	CAUSES OF BOTTLENECKS FOUND	HIGHER UNDER-5 Mortality Rate (Over 80)	MEDIUM UNDER-5 Mortality rate (61-80)	LOWER UNDER-5 Mortality rate (60 or below)
Social Norms	Misconceptions about origin of disease and effectiveness of interventions	MLI	KEN	NEP,TZA, MDG
	Limited decision power of pregnant women and mothers	MLI	MWI,	TZA
	Entrenched preference for traditional methods/ practitioners	MOZ, SSD	KEN	MDG
Policies & Legislation	Outdated policies/strategies (excludes current technologies/good practices)	AFG, PAK, ZMB, NGA	KEN, UGA	BGD, IND, SEN
	Inadequate/unclear policies/strategies	SSD	UGA, MWI,	NEP, IDN
	Policies/strategies existing, but poorly applied	NGA	GHA	MDG,TZA
	Lack of policies/strategies	SSD,PAK		IDN, MDG,TZA
	Ineffective regulation for private providers			BGD
Budget & Expenditure	Insufficient/inadequate allocation due to low political priority	COD, SSD, NGA, MOZ, PAK	UGA, GHA, LBR	BGD,TZA, MDG
	Unpredictable/ insufficient flow of funds to lower levels	ZMB	UGA, GHA	
	Excessive dependency on donors	SSD		TZA
	Excessive reliance on user payments	COD	KEN	NEP, RWA
	Funding volatility due to political instability			YEM, MDG
Management & Coordination	Inadequate/lacking mechanisms for coordination of partners/stakeholders	MLI, MOZ, PAK		IND, RWA
	Weak management capacities and processes	COD, PAK, ZMB	UGA, KEN	IDN, RWA
	Unclear institutional leadership and accountabilities	MOZ	KEN	
	Inadequate information systems	AFG	UGA, MWI	

77

TABLE 6. CAUSES OF BOTTLENECKS FOUND FOR CLINICAL SERVICES

COVERAGE Bottlenecks	CAUSES OF BOTTLENECKS FOUND	HIGHER UNDER-5 Mortality rate (Over 80)	MEDIUM UNDER-5 Mortality Rate (61-80)	LOWER UNDER-5 Mortality rate (60 or below)
Availability of Commodities	Inadequate policies and budgets for supplies	DOC	ETH	BGD, MDG, TZA
	Poor planning/forecasting	AFG, NIG, PAK, SSD, ZMB	KEN, MWI	
	Insufficient/delayed procurement/local production	NIG, PAK, ZMB	KEN, LBR, UGA	BGD
	Weak management of distribution of commodities	DOC, NIG, PAK, SSD, ZMB	ETH, LBR, UGA	BGD, MDG, TZA
	Inadequate equipment, infrastructure and means for storage and transport		ETH	
	Inadequate maintenance/quality of equipment for service delivery	DOC, PAK, SSD		RWA
Availability of Human Resources	Insufficient number of staff	PAK, MOZ, AFG, NIG, SSD	MWI, KEN, UGA	BGD, YEM, TZA, MDG, IND, NPL, SEN, RWA
	Poor distribution of staff	AFG, NIG	LBR, KEN, GHA	MDG, IND,TZA, NPL, SEN
	Staff lack capacity to do job	SSD, PAK, MOZ	ETH, MWI, UGA, LBR	NPL
	Insufficiently motivated/poorly managed staff	MLI	KEN, ETH	
Geographical Access	Insufficient functional facilities/providers	ZMB, SSD, MOZ, AFG	UGA, LBR, KEN, GHA	MOZ, COD, YEM, SEN, MDG, IND, BGD
	Inadequate geographical distribution of facilities/ providers		KEN	
	Inadequate transport and communications for referral	SSD, NIG, AFG	MWI, KEN	TZA, SEN, RWA
	Contextual challenges (insecurity, illegal settlements, difficult terrain, nomadism)	SSD	KEN	MDG, IDN

TABLE 6. CAUSES OF BOTTLENECKS FOUND FOR CLINICAL SERVICES

COVERAGE Bottlenecks	CAUSES OF BOTTLENECKS FOUND	HIGHER UNDER-5 Mortality rate (Over 80)	MEDIUM UNDER-5 Mortality rate (61-80)	LOWER UNDER-5 Mortality rate (60 or below)
Initial Utilization	Families unable to pay for direct and indirect costs to use services/adopt practices	AFG, COD, MLI, NIG, PAK, ZMB	GHA, MWI, UGA	IND, MDG, NPL, SEN
	Lack of awareness, misconceptions, traditional beliefs, and weak social support.	AFG, COD, MLI, PAK, ZMB	ETH,KEN, UGA	BGD, IDN, IND, SEN
	Poor interpersonal skills and attitudes of health workers		ETH, KEN, UGA	BGD
Continuity	Late referral and delays in providing care		GHA, UGA	NPL, IND, IDN,TZA
	Poor follow-up by health workers		ETH, UGA	RWA,TZA
Quality	Inadequate skills and/or motivation of health providers	COD, NIG, PAK	GHA, LBR, ETH	NPL, SEN, BGD, IDN, IND, YEM, TZA
	Lack of supervision, monitoring, and accountability	NIG, PAK	KEN, MWI, ETH	SEN, MDG, RWA,TZA, BGD
	Inadequate management of services at the point of delivery		LBR	
	Poor understanding and social support for practices/behaviors			NPL

#### Human Resources:

- Careful task shifting to lower-level workers, including the community health workers (see box on iCCM).
- Find rapid administrative measures to improved human resource capacity (e.g. redistribution of staff, shortterm contracting mechanisms) or financial means for the same purpose (e.g. improved hardship incentives, performance based incentives).
- Develop better engagement with private providers where the private sector is a major source of care.
   In Nigeria, for example, Patent Medicine Vendors (drug shops) are the single largest source of care for sick children. As a result, National Essential Medicines Coordination Mechanism's strategy includes focusing on improving both public and private supplies of key commodities, and including large-scale training of drug shop employees to improve advice and care.

#### Initial Utilization:

• To reduce out-of-pocket payments — including both direct costs, such as user fees, and indirect costs, such as transportation — some approaches include expansion of community or social insurance or even cash transfers to patients. In Mali, advocacy is building to reduce user fees by two-thirds. In 2005, India launched the Janani Suraksha Yojana, the largest conditional cash transfer program in the world. In the nine states with relatively lower socioeconomic levels, this program provides a cash incentive to all women

- for birthing in health institution. As a result, the proportion of institutional births increased from a pre-program average of 20% to 49% in five years.
- Increase awareness of caregivers on identification of danger signs and appropriate response, as Bangladesh, Senegal, Zambia, and others have done.
- Countries such as Afghanistan, Kenya, and Pakistan are putting in place integrated demand creation campaigns, including mass media, advocacy, community mobilization, and interpersonal communication

### Quality:

- Address the gaps in health workers skills and motivation through better quality training, mentoring and incentives, as well as strengthening accountability and supervision. For example, performance-based financing with special emphasis on quality of care is being implemented in several countries, including Afghanistan, Haiti, Nigeria Senegal, and Zambia.
- Updating national guidelines to reflect the global WHO/UNICEF recommendations and to disseminate them widely so both public and private health care providers are aware.

## **ACTING ON THE CALL**

## USAID: Technical Approaches to Proven Interventions

For the 24 priority countries, the activities for ending preventable child and maternal deaths span a continuum of care. This section presents proven interventions within eight clusters of technical approaches: Newborn Health; Immunization: Prevention and Treatment of Childhood Illness: Nutrition: Maternal Health; Family Planning; Ensuring Healthy Behaviors; and Water, Sanitation, and Hygiene. Importantly, each of the approaches is grounded in USAID's cross-cutting activities in health system strengthening, including innovative financing, essential commodities, health workforce, leadership and governance, health information, and service delivery.

Ending preventable child and maternal deaths requires a health service delivery system that provides high-quality, equitable, and sustainable essential services to women, newborns, and children. USAID's equity-focused approach prioritizes services for the poorest and the most marginalized. This approach is supported by work in health governance to increase government effectiveness and responsiveness to population needs for equitable provision of high-quality maternal and child survival services.

The availability, distribution, and performance of health workers must be appropriately aligned to achieve child and maternal survival goals. To increase equity, USAID places strong emphasis on utilization of community health workers, whose roles can range from providing health information messages to communities and families to the management of childhood illness for diarrhea and pneumonia and severe infections in newborns.

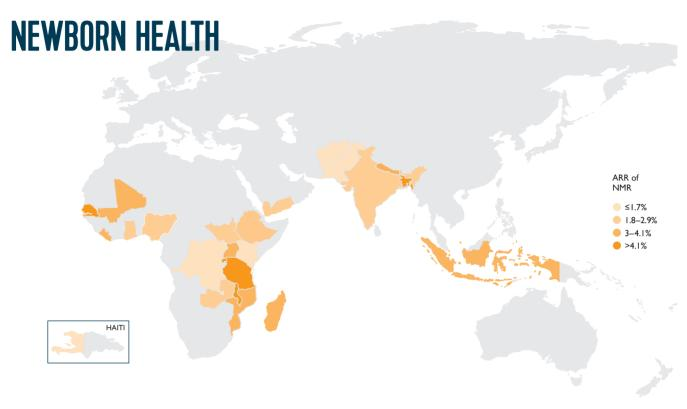
To ensure essential commodities reach end-users, USAID's approach recognizes that improvements must be made along the entire product value chain. This work includes accelerating the development and introduction of groundbreaking innovations, ensuring sufficient supply of quality-assured products, improving country procurement and distribution systems for priority commodities, and supporting the sustained delivery of — and demand for — priority commodities.

The provision of understandable, quality health information to both beneficiaries and stakeholders in a way that allows for rapid communication of key messages is important. It promotes accountability for health outcomes at all levels of the health system. USAID supports efforts to ensure that data used for decision-making are of high quality and that

accountability mechanisms are sound. These information systems support country capacity to ensure transparent and accountable policy, planning and management. In addition, better use of quality information by communities helps to hold providers and health facilities accountable to standards of care.

Health financing, governance, and leadership are supportive functions that contribute to a country's ability to accelerate progress. For example. USAID works with countries to support programs to increase sustainable financing for RMNCH and nutrition services, reduce financial barriers to access, improve incentives to providers for addressing needs of populations, and leverage innovative financing mechanisms to accelerate access to services. USAID works to improve overall health sector stewardship and regulatory capacity in support of improved service delivery for priority EPCMD services. Finally, USAID supports the development of a new generation of health system leaders at the national, regional and community levels as key champions of resilient health systems.





Annual Rate of Reduction (ARR) in Newborn Mortality Rate (NMR) from 2000–2012. WHO

### Global Context

Neonatal mortality — death in the first 28 days of life — accounts for 44% of deaths (2.9 million) among children under five years old and 2.6 million stillborn babies. Up to three-fourths of newborn deaths occur during the first week after birth, vi Three causes accounted for more than 80% of neonatal mortality in 2012: complications of prematurity, intrapartum-related neonatal deaths including birth asphyxia, and neonatal infections.vii Complications of prematurity are currently the second leading cause of all under-five deaths.ix Ten million do not breathe at birth. of which six million require basic neonatal resuscitation of bag and mask ventilation.\* More than 80% of newborn deaths occur in small babies who are preterm or small for gestational age in the highest burden settings.xi

## High-Impact Interventions

Most newborn and maternal deaths and complications can be prevented by ensuring provision of high-quality essential care for every pregnant woman and infant around the time of labor, childbirth and in the first week after birth. More than one third of stillbirths (1.2 million), 75% of newborn deaths (2 million) and 72% of maternal deaths (206,250) occur within this period.xii Up to 75% of newborn deaths can be prevented through attention to the following interventions across the continuum of care:

- Care around labor, birth and first week: (1) Skilled childbirth care (labor monitoring, clean practices, and emergency obstetric care); (2) management of asphyxia with basic newborn resuscitation (tactile stimulation, clearing airway, and bag and mask ventilation); (3) basic newborn care (drying, skin to skin care within an hour of
- birth) and exclusive breastfeeding. clean cord care, handwashing and chlorhexidine cord cleansing where appropriate, recognition of danger signs and care seeking); (4) management of preterm birth and low-weight babies (antenatal corticosteroids for preterm labor, antibiotics for premature rupture of membrane, kangaroo mother care, breastfeeding support, and hygiene); (5) management of severe newborn infections (early identification and antibiotic treatment); and (6) inpatient supportive care for sick babies (infection prevention and management, IV fluids/feeding support, safe oxygen therapy, and jaundice case management).
- Pre-Conception: Spacing, delaying, and limiting births, as well as adolescent health (including reproductive health, immunization, and nutrition).
- Care in Pregnancy: Prevention and treatment of malaria in pregnancy,

syphilis, TB, and HIV, Tetanus toxoid immunization, nutrition, lifestyle practices (avoidance/cessation of smoking and alcohol use), and identification and treatment of urinary and reproductive tract infections

 Postnatal care: Close observation for 24 hours and at least three additional postnatal contacts: on day three, between days seven through 14, and six weeks after birth.xiii

### Priority Actions for Newborn Health

- Mobilize Increased Support from the Global Community: Newborn health suffers from a major gap in funding. Only four percent of donor disbursements for child health mention newborns, despite the fact that 44% of under-five child deaths occur in the newborn period. Donor support for newborn health increased between 2002 and 2010 but remains low, despite relatively broad-based support.
- Support Countries to Strengthen Newborn Health Programs: Neonatal health programs at the national, subnational and district level needs to be continuously updated. This will require continued coordination of technical inputs on planning, innovating, piloting, and monitoring.
- Engage the Private Sector on Newborn Health: The private sector is emerging as an important stakeholder in the field of newborn health. USAID has spearheaded the creation of several public-private partnerships to leverage private sector resources for newborn health

- by initiating global development alliances: Helping Babies Breathe; Handwashing for Newborn Survival; Mobile Alliance for Maternal Action; Saving Mothers, Giving Life; and Survive and Thrive.
- Involve Civil Society to Advocate for Newborn Health, Increase Demand, Empower Parents, and Hold Governments Accountable: Civil society organizations at the global and country level have generally been slow to champion newborn health, although there have been significant global contributions made by some international NGOs.
- Engage Health Professional
   Associations: Health providers are
   the backbone of health services
   and need to be empowered, skilled,
   and equipped to provide quality
   newborn care. USAID has engaged
   international, regional, and national
   professional associations to support
   national programs to reduce
   newborn mortality.
- Build on the Work of the UN Commission on Life-saving Commodities: The Commission identified resources and recommended approaches to expand availability and appropriate use of 13 commodities, including four for newborns (resuscitation devices, injectable antibiotics, chlorhexidine for umbilical cord cleansing, and antenatal corticosteroids).
- Foster Innovation: Recent global initiatives have stimulated research and development of potentially game-changing innovations, including A Grand Challenge for Development:

- Saving Lives at Birth, the Grand Challenges Explorations, and the Laerdal Global Health grants.
- Increase Linkages Across Platforms to Support Newborn Health: Various global initiatives utilizing antenatal and postnatal care platforms (e.g., malaria in pregnancy, prevention of mother-to-child transmission of HIV, elimination of congenital syphilis, elimination of maternal and neonatal tetanus, nutrition, postpartum family planning, early infant male circumcision, and integrated community case management) can more effectively link to newborn healthcare, and vice versa.
- Strengthen and Institutionalize Metrics and Build Capacity for Implementation Research on Newborn Health: Efforts are underway to strengthen metrics to measure newborn health progress. There will be a need for a global normative body, such as WHO, to encourage governments to institute these indicators in their national health information management systems.xiv Implementation research aims to explore pathways to increase effectiveness, efficiency, and equity in the coverage of existing interventions. Expert researchers can help develop the capacity of local research groups to undertake implementation research to identify and surmount bottlenecks in implementation.

## USAID's Approach

Two million (70%) global newborn deaths occur in the 24 priority countries discussed in depth in this report; in these countries, newborn deaths account for 40 percent of deaths in children under

five. The pace of decline in the priority countries experienced an annual rate of reduction of 2.2 percent during 1990–2012, slower than the global rate of 2.8 percent.\* Increased coverage and quality of preconception, antenatal, intrapartum, and postnatal interventions by 2025 could avert 71% of neonatal deaths, 33% of stillbirths, and 54% of maternal deaths. \*vi\* In full alignment with the Every Newborn Action Plan, USAID will increase investments in the following interventions in 24 priority countries:

## 1. Focus on Increasing Coverage and Equity of Quality Care Around the Time of Birth

Skilled labor and childbirth care and immediate newborn care at birth (including resuscitation if needed and early initiation of breastfeeding, warmth and clean cord care) within the first hour of life can prevent up to 41% of newborn deaths. xvii Births that are provided with quality care by skilled attendants have a better outcome than those that do not. Globally, 63% of births are attended by skilled health providers, and 61% take place in health facilities. Prevention of mother-tochild-transmission (PMTCT) activities contributes to ending preventable child and maternal deaths, as well as to creating an AIDS-free generation. Every year, more than one million infants are exposed to HIV. Despite progress, in 2012, an estimated 260,000 children were infected with HIV during pregnancy, labor or breastfeeding. xviii The majority of these transmissions occurred in sub-Saharan Africa where over 90% of all children with HIV live.

• Actions in Priority Countries: In countries that have low skilled birth attendance, USAID will strengthen community-based approaches and increase coverage of skilled birth attendance. In countries that have relatively high facility delivery, USAID will intensify efforts to improve the quality of care provided in those facilities. In countries with high HIV/ AIDS prevalence, USAID will support a comprehensive approach to PMTCT. The key to interrupting transmission is timely and consistent anti-retroviral (ARV) use with appropriate cotrimoxazole prophylaxis as indicated. Ideally early in pregnancy and immediately after HIV diagnosis. mothers start on an ARV regimen that continues after childbirth, during the breastfeeding period, and possibly for life. Additionally, the HIV-exposed newborn must receive ARVs for 4-6 weeks after birth. Both mother and baby must be followed for medication adherence, adverse events, and complications of HIV infection or treatment.

### 2. Focus on Increasing Coverage and Equity of Special Care for Sick and Small (Preterm/Low-Birth) Newborns

More than 80% of newborn deaths are in preterm and low birth-weight babies.\*\* Care of sick and small babies would prevent 30% of newborn deaths.\*\* Many preterm and low birth-weight complications can be prevented by strengthening linkages with other health programs.

### • Actions in Priority Countries:

USAID will work with countries to strengthen linkages between newborn care and other health programs including HIV/AIDS, malaria, water and sanitation, nutrition, birth spacing. and reproductive health. It is vital to ensure that pre-term and low birth weight babies are attended to with a range of newborn interventions and these programs offer increased opportunities to provide services to these newborns. In 2012, 8.4 million newborns were born prematurely in the 24 priority countries.\*\*\* Twenty countries have low birth weight rates that are above the global average of 14%. If the priority countries did as well as the "best performer" countries, increased attention to high-impact newborn interventions would save twice the number of newborns (two million) in five years compared to the current trajectory (one million).xxiii

## 3. Focus on Harnessing the Power of Parents, Families, and Communities

Almost half of mothers do not receive skilled care during childbirth; more than 70% of babies born outside facilities receive no postnatal care; xxiii and many newborns die at home because their parents lack the awareness and knowledge about optimal newborn care practices and do not seek care when their babies are sick.

Actions in Priority Countries:
 USAID will work with governments
 and communities to prevent
 maternal and newborn deaths



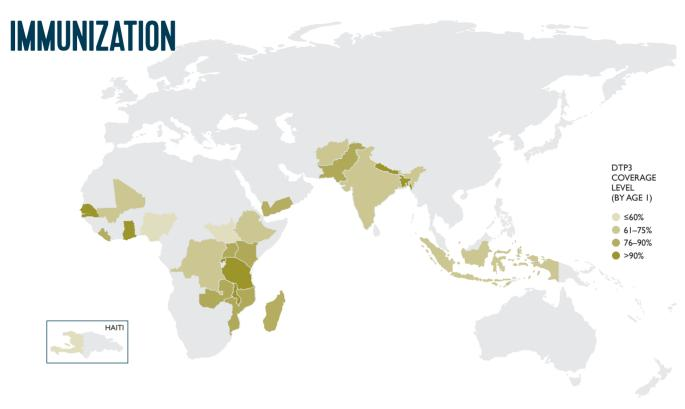
by changing social norms and expectations, equipping families with the knowledge and capacity for practicing optimal newborn care practices, increasing demand for quality newborn health care, and strengthening links between community and health facilities. USAID will further support availability of contraceptive choice to allow families to choose healthy spacing of births. Preventing unintended and high-risk pregnancies will prevent an estimated seven million under-five deaths (2012-2020), a significant portion of which are newborn deaths.

## 4. Focus on Measurement, Program Tracking, and Implementation Research

While newborn mortality measurement has improved and is routinely reported, tracking of key indicators for newborn mortality is lagging. Such measurement is critical to understanding baselines, establishing targets, and monitoring and improving the process of implementation. In addition to the impact indicators, the Every Newborn Action Plan has identified the following core set of coverage indicators: skilled birth attendant, early postnatal care, exclusive breastfeeding to six months,

antenatal corticosteroid use, newborn resuscitation, kangaroo mother care, and treatment of sepsis.

## • Actions in Priority Countries: USAID will continue to support Demographic Health Surveys, track the progress of coverage indicators articulated in the Every Newborn Action Plan, and measure equity of access to quality care.



Coverage of three doses with DTP containing vaccine (DTP3) 2012. UNICEF

### Global Context

A cost-effective cornerstone of health systems, immunization programs are a public good that virtually all governments rely upon to advance the well-being of their populations. With new vaccines against major childhood killers diarrhea and pneumonia now available to low-income countries, immunization can prevent more than one out of every six child deaths.

But any vaccine, whether traditional or new, is only as effective as the health system that delivers it. While global immunization coverage with three doses of vaccine containing diphtheria, pertussis, and tetanus (DTP3, which is the standard indicator for immunization system strength) has increased from 73% in 2000 to 83% in 2012, it has stalled at the 82–83% level for over five years.\*\*xxiv\* This global figure masks important variations. For example, for the 73 lower-income countries

supported by the GAVI Alliance, DTP3 coverage is estimated at 74% xxv — a major accomplishment but too low to reliably block transmission of highly infectious diseases. Within-country coverage variations are substantial, even in countries with high nationwide coverage. Demographic Health Survey data show that coverage is consistently lower in the poorest wealth quintile compared to the higher ones. The children who are missed are those most in need of the protection from vaccine preventable diseases and least likely to receive curative care for the common diseases immunization can prevent.

Achieving and sustaining the very high and equitable coverage that is needed to end deaths from vaccine preventable diseases requires strategic, creative approaches that recognize families and communities as partners with the health system. The managerial capability needed at national, district, and facility level to strengthen routine

immunization can benefit the delivery of other high-impact interventions, thereby working toward both immunization objectives and broader health system goals.

## **High-Impact Interventions**

Every year vaccination prevents an estimated 2.5 million deaths. The global community seeks to achieve the Decade of Vaccines (2011–2020) vision of all individuals and communities enjoying lives free from vaccinepreventable diseases. The Global Vaccine Action Plan provides the strategic framework to realize this vision. xxvi In the last 10 years, significant advances in developing and introducing new vaccines and expanding the reach of immunization programs mean that more people than ever before are being vaccinated. New and increasingly more sophisticated vaccines have become available in the last decade.

including pneumococcal conjugate vaccines and vaccines against rotavirus infection to combat leading causes of deaths among young children.

- Pneumococcal Conjugate Vaccine.
   WHO estimates that pneumococcal disease was responsible for 476,000 child deaths per year in 2008, xxviii. prior to the introduction of the vaccine.
- Rotavirus Vaccine. An estimated 453,000 child deaths from diarrheal disease were caused by rotavirus in 2008. A substantial proportion of these deaths can be prevented each year if high coverage with rotavirus vaccine is achieved.\*\*

GAVI plays a central role by cofinancing these innovative new vaccines and shaping the global vaccine market, making them more affordable and the supply more reliable. USAID has supported GAVI for over a decade, providing contributions totaling over \$1 billion. GAVI has been catalytic in shortening the time frame in which new life-saving vaccines are introduced into developing countries.

The achievements in immunization are substantial and must be sustained. Since its launch 40 years ago, the Expanded Program on Immunization has proven to be an effective approach for service delivery, supervision, and program monitoring, able to reach into the periphery of a country and seek to immunize every child. Nevertheless, over 22 million children remained unprotected from vaccine preventable diseases. As of 2011, these children were almost evenly divided between "leftouts" (children who were completely

unimmunized) and "drop-outs" (children who began but did not complete the vaccination schedule, usually due to unreliable or low quality services.)

## Priority Actions for Immunization

The Global Vaccine Action Plan has established immunization coverage targets of at least 90% national DTP3 coverage and at least 80% DTP3 coverage in every district. While the Reaching Every District approach has been used widely in the past decade to strengthen immunization programs, the plan calls for a move toward Reaching Every Community to ensure that the needs of underserved populations within even smaller geographic areas are recognized in planning and providing vaccination services. Countries can take a variety of actions to attain these targets, depending on their needs and the current status of their health system and immunization program. USAID, together with partners, can support country efforts to:

## Establish a strong base of leadership, management, and support

- Build long-term leadership, accountability, and management.
   Educate decision-makers on what they can do to improve policies and provide reliable, appropriate, and sufficient resources to support immunization.
- Provide an enabling environment.
   Establish and strengthen national immunization technical advisory groups and engage with Interagency Coordinating Committees.
   Strengthen collaboration between

immunization and other child health programs to work toward better prevention, control, and management of key childhood diseases.

- Support the National Regulatory Authority. Strengthen national regulatory authorities to ensure proper technical oversight regarding the licensing, procurement, and use of vaccines.
- Secure sufficient financing for vaccines and immunization. Increase domestic contributions to immunization programs to ensure sustainability.
- Seek additional financial, material, and technical support from GAVI and other partners. Where eligible and appropriate, apply to GAVI to support new vaccine introduction, and health system strengthening and access to technical support, as needed.

## Strengthen the planning, management, delivery, and utilization of services

- Reinforce the capability for supply chain management. Conduct assessments to identify cold chain and logistics needs at all levels, and use findings to take appropriate measures.
- Improve service delivery. Build the capacity of national, district, and health facility personnel to plan and provide high-quality services, using a mix of fixed, outreach, and mobile strategies to reach all segments of the population. Use innovative approaches and technologies to improve program sustainability and integration with other services.

 Support demand generation and community partnerships. Work with civil society and other actors to partner with local leaders and communities to raise and satisfy demand for immunization services.

## Promote the use of data to optimize immunization systems

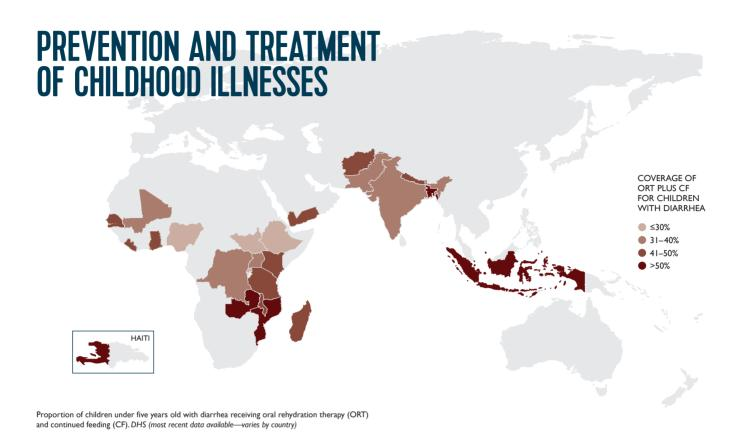
- Increase the use of data for decisionmaking. Improve data systems, analysis, tools, and equipment, and support the use of health information at all levels to improve service delivery and better inform decision-makers.
- Surveillance. Coordinate and support investments in surveillance activities, including training for laboratory staff and surveillance officers, as well as training in adverse event monitoring, reporting and response.
- Operations research and application of appropriate technologies. Conduct research to answer key operational questions and test approaches and apply findings to improve program effectiveness and efficiency.

### USAID's Approach

USAID works closely with partners around the world including national governments, UNICEF, WHO, CDC, GAVI, and others to extend **equitable access** to life-saving vaccines in a timely, reliable, and sustainable manner. Approximately 75% of the world's unvaccinated children reside in the 24 priority countries, with the estimated average DTP3 coverage for

- these countries at 72%, lower than the global average of 83% in 2012. Leveraging vaccine purchase through GAVI and strong support to strengthen delivery and surveillance systems at country level is critical to our shared vision of ending preventable child and maternal deaths. USAID's approach includes:
- Enhancing the effectiveness of Interagency Coordinating Committees to help ensure the effective use of financial and technical resources and continuity with other agency investments in health; working at all levels to optimize coordination of immunization activities including applications for GAVI-support; advocating for increased commitment for immunizations; and providing technical support (e.g. implementation strategies to reach the unreached).
- Strengthening the capability of national and district immunization managers to record, analyze, and utilize information both routine service statistics and disease surveillance data to inform planning that better serves all populations, especially those that are traditionally unreached.
- Reducing the equity gap to increase health worker and health system capacity at all levels to plan, implement, manage, and monitor effective and timely routine immunization services targeted to all populations, including the underserved, so that caretakers can predictably receive reliable, quality services and be motivated to return to complete all recommended vaccinations.

- Upgrading the quality, effectiveness, and efficiency of supply chain management to ensure that investments in (GAVI-supported and traditional MOH-supported) vaccines are maximized.
- Supporting civil society partnerships in immunization to build trust in immunization, improve the convenience of immunization services to communities, increase local support for reliable services, and promote their utilization.
- Advocating with host governments and other actors for the direct investment in the operational costs of delivering routine immunization services that are required for the long-term achievement of mortality reduction goals.



## Global Context

Despite incredible progress in child survival, infectious diseases remain the major causes of under-five deaths. Roughly one third of these deaths are caused by pneumonia (17%); diarrhea (nine percent); and malaria (seven percent). In the first month of life, an additional five percent is due to sepsis and meningitis.

Some children are at much greater risk of death from these killers. Over 70% of under-five deaths are due to pneumonia, diarrhea, and malaria in the first two years of life. Children most at-risk for death include those with co-existing health problems, particularly prematurity, low birth weight, malnutrition, and HIV. Over 90% of these deaths occur in sub-Saharan Africa and Asia. In these two regions, deaths are increasingly concentrated

within a shrinking subset of highburden countries (e.g., India, Nigeria, the Democratic Republic of Congo, Pakistan, and Ethiopia). Progress is also uneven within countries, with striking inequities for rural, poor, and marginalized populations.

Getting appropriate care to sick children is a critical problem. Initial care likely will be sought within the home or community. Caregivers may also seek out an array of providers in both the public and private sectors, where the quality of care is quite variable. Ultimately, children do not get the treatment they need. In about 60% of the cases — where caregivers reported seeking appropriate care for suspected pneumonia — proper antibiotic treatment was given for about 31% of cases while 35% of children with diarrhea received oral rehydration therapy.\*\*\*

Preventing malaria is a good example of the impact that can be achieved when efforts are focused, coordinated with global and in-country partners, and grounded in evidence. Just a decade ago, malaria ravaged wide swathes of the African continent, killing more than one million people and overburdening health systems. Over the past decade, dramatic progress has been made in reducing the burden of malaria in sub-Saharan Africa, and the disease is being rolled back. According to the World Health Organization, an estimated 3.3 million lives were saved as a result of the scale-up of malaria control interventions between 2000 and 2012. Over the same period, malaria mortality rates for children in sub-Saharan Africa were reduced by an estimated 54%. Nearly 70% of these lives saved were in the 10 countries with the highest malaria burden and among children under five years of age.

<sup>&</sup>lt;sup>1</sup> Neonatal sepsis/meningitis is addressed in a separate technical brief on neonatal conditions.

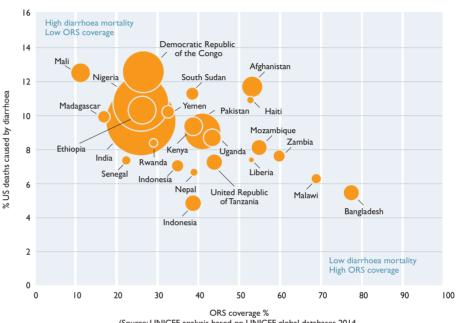
### **High-Impact Interventions**

There are effective preventive and treatment interventions for pneumonia. diarrhea, and malaria. xxxi For malaria, these activities seek to protect against exposure to the mosquito vector and to prevent infection — with mothers and children sleeping under insecticide-treated nets, residual spraying of the insides of houses with insecticides that kill adult mosquitoes. and intermittent preventive treatment of malaria in pregnancy. The President's Malaria Initiative, led by USAID and implemented together with CDC, works with national malaria programs targeting pregnant women and children under five — the most vulnerable groups — and delivering equitable prevention and care.

Under-five deaths from pneumonia and diarrhea can be averted through a number of high-impact prevention measures including but not limited to:

- Provision of vitamin and mineral supplements in pregnancy and early childhood;
- Vaccines (mainly pneumococcal, H. Influenzae type B, and rotavirus);
- Breastfeeding for at least two years, including exclusively for the first six months:
- Household water treatment and safe storage; and
- Sanitation and hand washing with soap.

### CHILDHOOD DIARRHEA DEATHS AND ORS COVERAGE



(Source: UNICEF analysis based on UNICEF global databases 2014, IGME 2013,WHO and CHERG 2014)

- Implementation of preventive measures, along with treatment, will have a greater impact than treatment alone. The key treatment interventions include:
- Amoxicillin for pneumonia;
- Oral rehydration solution and zinc for diarrhea; and
- Artemisinin-based combination therapy, when a patient tests positive for malaria.

Additional high-impact treatment interventions include continued feeding for children with diarrhea plus injectable antibiotics and oxygen for severe pneumonia. Greater impact will be achieved when appropriate recognition, care seeking, and referral

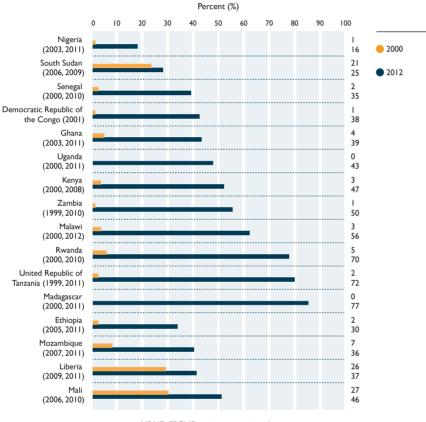
occurs through caregiver education and health worker use of treatment algorithms/guidelines (i.e., Integrated Management of Childhood Illnesses in facilities or integrated community case management in community settings).

### **Priority Actions**

The Integrated Global Action Plan for Pneumonia and Diarrhea<sup>xxxii</sup> highlights key actions to accelerate efforts to eliminate preventable deaths from these diseases by:

 Integrating implementation across communities, clinics, districts, institutions, and countries since prevention and control of pneumonia and diarrhea can only be adequately dealt with through integrated programs;

## PERCENT OF CHILDREN UNDER-FIVE SLEEPING UNDER INSECTICIDE-TREATED BED NETS, AROUND 2000 AND 2012



USAID EPCMD priority countries that are President's Malaria Initiative countries

(Source: UNICEF analysis based on UNICEF global databases 2014)

- Addressing inequalities as children living in poor or remote communities are most at risk, and the burden pneumonia and diarrhea places on their families and health systems aggravates existing inequalities;
- Tailoring an integrated national package of effective and affordable interventions to national and
- local contexts and strengthening leadership at all levels as reducing pneumonia and diarrhea deaths requires engagement by a wide range of actors and sectors, as well as national political will; and
- Promoting inter-sectoral coordination and cooperation to include leaders and policymakers from national

governments, ministries of health, sanitation and water, energy and environment and others, affected communities, international and local partners, and public, civil society, and private sector actors.

Per the recommendations of the UN Commission on Life-saving Commodities for Women and Children, while there is a need to improve demand forecasting, supply chain, availability in facilities and communities, and correct use of key commodities (including adherence to case management guidelines, for amoxicillin, and ORS with zinc).

Finally, there is a need to ensure that existing indicators for prevention and treatment of pneumonia, diarrhea, and malaria continue to improve, including their incorporation into routine systems for both detecting gaps in coverage of key interventions as well as ensuring accountability for results.

### USAID's Approach

Fifteen of the 24 priority countries are also President's Malaria Initiative focus countries (DRC, Ethiopia, Ghana, Kenya, Liberia, Madagascar, Malawi, Mali, Mozambique, Nigeria, Rwanda, Senegal, Tanzania, Uganda, and Zambia). These are ideal priority countries for coordinated implementation around treatment of these conditions in the form of either primary care through Integrated Management of Childhood Illness or integrated community case management. Along with India and Pakistan, these 17 countries represent the greatest disease burden for

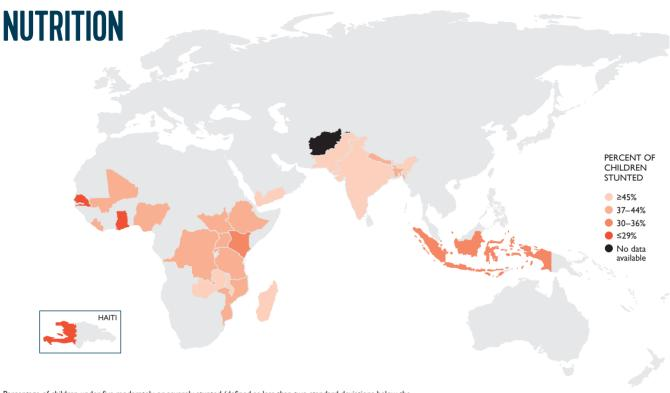




pneumonia, diarrhea, and malaria combined. Further prioritization of these 17 countries occurs based upon a country's need and commitment, as well as the convergence of other external support that can address key implementation bottlenecks and optimize delivery strategies to reach all children needing treatment for pneumonia, diarrhea, and malaria. Key components of USAID's approach are:

- Working with government and other stakeholders to develop a clear country-level strategy and work plan, with key responsibilities assigned;
- Engaging and embedding critical partners in an integrated work plan and approaching from national to community levels;

- Coordinating implementation of key interventions including technical support;
- Promoting opportunities to include pneumonia and diarrhea treatment as part of malaria treatment; platforms, such as those supported by the Global Fund or under the President's Malaria Initiative;
- Promoting innovations, especially for overcoming barriers to service delivery;
- Generating demand and ensuring supply; and
- Promoting implementation research, quality improvement, and optimal modes of delivery of existing interventions in order to reach those most in need.



Percentage of children under-five moderately or severely stunted (defined as less than two standard deviations below the mean for the reference population). WHO and UNICEF (most recent DHS, MICS, other national household surverys since 2007)

### Global Context

Under-nutrition inhibits the body's immune system from fighting disease and impedes cognitive, social-emotional, and motor development. Undernutrition contributed to 3.1 million (45%) of child deaths worldwide in 2011. \*\*\*\*\* Between 1990 and 2011, stunting (low height-for-age), a measure of chronic under-nutrition, declined by 35%, while wasting, a measure of acute under-nutrition, declined by 11%. With population growth, however, the absolute number of children affected has remained unchanged. In 2011, stunting and wasting affected more than 165 million and 52 million children under-five, respectively.\*\*\* Ninety percent of stunted children were concentrated in 34 countries located mainly in Sub-Saharan Africa and South Asia.xxxi

Acute malnutrition, caused by a decrease in food consumption and/or illness resulting in sudden weight loss or edema, threatens the survival of children both in emergency and non-emergency settings. Severe Acute Malnutrition, a condition in which children suffer severe wasting, edema, or edematous wasting affects almost 20 million children under five worldwide, mostly in the South Asia and Sub-Saharan Africa regions; severe acute malnutrition contributes to nearly I million child deaths each year. Globally, moderate acute malnutrition affects a greater number of children (approximately 36 million) than severe acute malnutrition and if not treated, can progress to severe wasting and high risk of mortality.\*\*xvii

An estimated two billion people worldwide suffer from micronutrient deficiencies, particularly vitamin A, zinc, iodine, and iron deficiencies.

Micronutrient deficiencies, combined with stunting, diminish opportunities for healthy physical and cognitive development.\*\*\*\*The immediate effects of micronutrient deficiencies are maternal and infant morbidity and mortality while deficiencies in iodine, iron, and zinc in early childhood can have lasting negative ramifications on childhood development and impaired school performance.xl,xli Nutritional anemia, caused by deficiencies in iron and other micronutrients, as well as other factors (e.g., parasites), is one of the most widespread and dangerous nutrition-related conditions. Anemia during pregnancy can cause pre-term births, low birth weights, and developmental delays in children, and increases a woman's risk of hemorrhage and death. In 2011, an estimated 19% of pregnant women and 18% of children under five suffered from iron deficiency anemia.xiii



The determinants of malnutrition are multifaceted, ranging from individual health status: to household access to safe, nutritious, and diverse foods; to water, sanitation, and hygiene; to feeding and caring practices; to family size and birth intervals.xiii The most immediate causes of under-nutrition in children are insufficient energy and other nutrient intake combined with infectious diseases, especially diarrhea. Fundamental to these basic determinants is a complex array of underlying determinants including gender equality and women's empowerment, early marriage/child marriage, education, and environmental, sociocultural, economic, demographic, and political factors.

Malnutrition contributes significantly to maternal and child mortality, decreases resistance to infectious diseases and prolongs episodes of illness, impedes growth and cognitive development. The damage caused by under-nutrition,

especially during the I,000-day window of opportunity, may be irreversible. Vomen who are undernourished before or during pregnancy are at an increased risk of mortality and their children are at greater health risk. Under-nutrition impairs cognitive, socio-emotional, and motor development, which leads to lower levels of educational attainment, reduced productivity later in life, lower lifetime earnings, and slowed economic growth of nations.

## High-Impact Interventions

Effective interventions must reach across disciplines to address the multi-factorial determinants of malnutrition. In the past, many nutrition initiatives have been vertical programs implemented through isolated delivery systems; however, there has been a recent recognition that multi-factorial causation is best addressed with multi-sectoral interventions.\*\*

Minimum Gender equality and empowerment of women are critical to

achieve nutrition objectives. Evidence has shown that when women are empowered, educated, and can earn and control income, infant mortality declines, child health, nutrition, and development improve, agricultural productivity rises, population growth slows, economies expand, and cycles of poverty are broken. Applying a gender lens on all nutrition programs is crucial for successful interventions.

Timely *nutrition-specific* interventions, at critical points in the lifecycle, can have a dramatic impact on reducing malnutrition globally if taken to scale in high-burden countries. If scaled to 90% coverage, it is estimated that 10 evidence-based, nutrition-specific interventions could reduce stunting by 20% and severe wasting by 60%: In addition, effective prevention and management of infectious diseases can also decrease the harmful effects of illness on nutritional status.<sup>1, li</sup>

Nutrition-specific interventions alone will not eliminate under-nutrition. In combination with *nutrition-sensitive* interventions, however, there is enormous potential to enhance the effectiveness of nutrition investments worldwide. Emerging evidence shows the opportunities for nutrition impact with nutrition-sensitive interventions, including (see below):

### USAID's Approach

Set and Monitor Nutrition Targets:

- Within targeted intervention areas, concentrate resources (e.g., Feed the Future, Global Health, the Office of Food for Peace) and regularly monitor impact to reduce the number of stunted children by a minimum of two million, reflecting a
- 20% reduction over five years, and set measurable targets at the end of this time period.
- Reach tens of millions of vulnerable people with nutrition information and services with additional investments (e.g., the Office of Food for Peace, the Office of U.S. Foreign Disaster Assistance: maternal and child health:

## **NUTRITION-SPECIFIC INTERVENTIONS**

- Management of severe acute malnutrition
- Preventive zinc supplementation
- Promotion of breastfeeding
- Appropriate complementary feeding
- Management of moderate acute malnutrition
- Peri-conceptual folic acid supplementation or fortification
- Maternal balanced energy protein supplementation
- Maternal multiple micronutrient supplementation
- Vitamin A supplementation
- Maternal calcium supplementation



## **NUTRITION-SENSITIVE INTERVENTIONS**

- Family Planning: healthy timing and spacing of pregnancy
- Water, sanitation, and hygiene (WASH)
- Nutrition-sensitive agriculture
- · Food safety and food processing
- Early childhood care and development
- Girls' and women's education
- Economic strengthening, livelihoods, and social protection

- U.S. Government's President's Emergency Fund for AIDS Relief (PEFPAR); resilience; water, hygiene, and sanitation (WASH); and other nutrition-sensitive activities).
- In humanitarian crises, mitigate increases in acute malnutrition through improved coverage and quality of emergency nutrition services to the extent possible with the goal of maintaining severe acute malnutrition below the emergency threshold of 15%.
- In programs aiming to end preventable child and maternal deaths, track nutrition contributions to maternal and under-five mortality reductions whenever possible.

## Manage Nutrition Funds and Programs in a Rigorous Manner:

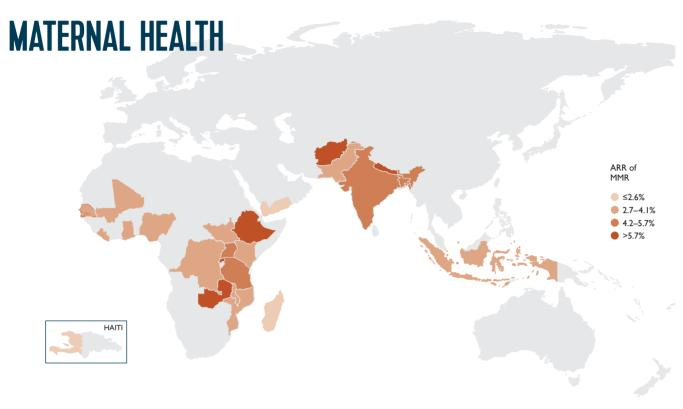
- Concentrate the available nutrition resources in targeted countries and provide adequate funding levels.
- Work within nutrition priorities articulated by countries themselves to ensure that programs (1) include clear objectives at the outcome and impact levels, (2) reflect the coordinated programming of all sources of nutrition funding (e.g. Feed the Future, Global Health Initiative, PEPFAR, and the Office of Food for Peace development funds), and (3) directly support the country's own nutrition strategy. The Office of Food for Peace and the Office of U.S. Foreign Disaster Assistance emergency assistance will support country frameworks where appropriate.

- Undertake long-term nutrition programming, linked to humanitarian response, in chronically vulnerable communities to enhance their resilience in the face of climate-related events and other shocks and stresses.
- Actively coordinate USAID nutrition programs with other United States Government nutrition programming in each country.
- Include updates in existing reports (e.g., the Feed the Future and Global Health annual reports) that summarize progress in nutrition.
- Promote increased, responsible private sector engagement in targeted countries to encourage the production and consumption of nutritious and safe foods, and harness the expertise of the private sector to shape healthy consumption patterns.
- Improve the cost-effectiveness of nutrition funding by better coordinating nutrition efforts across health, agriculture, the Office of Food for Peace, and humanitarian and resilience programs
- Make agriculture, WASH, and gender programs more nutrition sensitive; expand research nutritionsensitive agriculture where there are significant synergies; and regularly monitor nutrition outputs, outcomes, and impact to make programs more data-driven.

### Focus on High-Impact Interventions:

Evidence suggests that the I,000-day period between pregnancy and a child's second birthday is the most critical time to ensure optimum physical and cognitive development. USAID nutrition programs will give special focus to this important period. In particular, USAID will:

- Support good maternal nutrition, optimal breastfeeding (immediate and exclusive for six months), and appropriate complementary feeding (e.g., dietary diversity in children 6–23 months, continued breastfeeding) tracking change over time in populations served by development nutrition programs.
- Integrate key hygiene actions (safe drinking water, handwashing with soap, safe disposal of excreta, and food hygiene) as essential components in all targeted nutrition programs.
- Scale up community management of acute malnutrition in emergency and development settings.
- Increase significantly the number of professionals and frontline workers, especially women, formally trained and employed in nutrition, to meet country needs across sectors.
- Strengthen the evidence base for and scale up proven nutrition-specific and nutrition-sensitive interventions.



Annual Rate of Reduction (ARR) in Maternal Mortality Ratio (MMR) 2000–2013. WHO

### Global Context

Complications of pregnancy and childbirth account for 289,000 maternal deaths each year. While there has been progress between 1990 and 2013 worldwide with a 45% reduction in the maternal mortality ratio (MMR), Millennium Development Goal 5 remains largely elusive. Most of these deaths are preventable. Furthermore, maternal mortality remains one of the greatest inequalities of our time. Over a lifetime, a woman's risk of dying as a result of pregnancy and childbirth in sub-Saharan Africa is more than 47 times higher than in the U.S. These deaths disproportionately affect the poorest, the youngest, the marginalized, those who live in rural areas and urban slums, those with the highest fertility rates and those with the poorest access to health services within weak health systems; 99% of them occur in developing countries. This is a consequence of more children born per woman and the risk of death they face with each pregnancy. Among

the 122 million women across the world who have a live birth every year, 10% result in potentially life-threatening complications and disability. The major direct causes of maternal death are hemorrhage, hypertensive disorders, sepsis, unsafe abortion, embolism, other direct causes including obstructed labor, and indirect causes including HIV-related mortality.

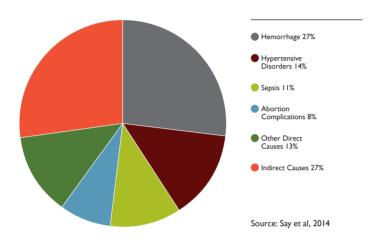
### **High-Impact Interventions**

The majority of maternal deaths and complications can be prevented by (I) provision of family planning and post-abortion care, (2) ensuring access to high quality antenatal, labor and delivery, and postpartum care, and (3) focused attention to significant comorbidities such as HIV, malaria, TB, and malnutrition. Supporting programs that ensure care and improve pregnancy outcomes is also vitally important for newborn survival. All interventions suggested below need to be considered with respect to the local epidemiology, the state of the prevailing health system, and where women give birth.

Care for women must be provided across the continuum from preconception through postpartum, and integrated with perinatal care. It needs to include family planning, infectious disease control, optimal nutrition, and attention to water, sanitation, and hygiene in a strong health system that links households and communities to health care facilities.

- Pre-Conception: Delaying, limiting and spacing birth; nutrition; and identification and management of infections and non-communicable diseases.
- Care in Pregnancy: Iron folate supplementation; tetanus toxoid immunization; malaria intermittent treatment; bednets; counseling and testing for HIV, TB, and syphilis; education for birth preparedness; promotion of facility delivery; dietary diversity and micronutrients; and hygienic practices.

## GLOBAL CAUSES OF MATERNAL DEATH AND SELECT KEY INTERVENTIONS



- Care During Labor and Birth: Skilled attendance at birth; respectful care; companion at birth; monitoring of labor; infection prevention; and prophylactic uterotonics.
- Postpartum Care: Assessment and treatment of complications and morbidities, and initiation of family planning.
- Treatment of complications (whenever they occur): Post-abortion care; uterotonics; magnesium sulphate; anti-hypertensives; antibiotics; labor induction; assisted vaginal delivery; Caesarean section; blood transfusion; and treatment for HIV, malaria, TB, syphilis, and other conditions.

## Priority Actions for Maternal Survival and Health

Individual, community, and societal enablers for improved maternal and fetal health

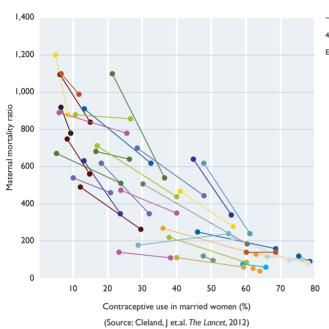
1. Improve individual, household, and community behaviors and norms for self-care and use of life-saving services. Community mobilization is critical to building the capacity of men, women, and communities to actively engage with one another and for health providers and managers to hold health systems accountable. Women need knowledge, motivation, and support to choose when to become pregnant, to enter pregnancy as healthy as possible with good nutritional status, and to maintain healthy behaviors by accessing lifesaving services.

2. Improve equity of, access to, and use of services for the most vulnerable. Age, marital status, social, cultural, geographic, economic, legal, and political barriers all can put pregnant women and their newborns at peril. Women and girls must have access to affordable, quality, respectful maternity care, while men, boys and other decision-makers must be engaged as advocates and change agents.

## Quality, respectful care to improve maternal and fetal health

- 3. Strengthen family planning services as prevention. Family planning is an integral part of maternal health, acting through diminished annual numbers of births, reduction of high-risk pregnancies, and by meeting the modern contraceptive needs of millions of women who do not intend to become pregnant.
- 4. Scale up quality maternal and fetal health care in antenatal, intrapartum, and postpartum periods. Quality maternity care is best provided in facilities by skilled health providers working in teams to ensure that all women can be attended throughout the antepartum, intrapartum, and postpartum periods with quality care and back-up support through referral mechanisms. The content of skilled care should include key evidence-based, high-impact interventions that are proven to reduce morbidity and mortality and improve the health of both the mother and the baby.

## RELATION OF MATERNAL MORTALITY RATIOS TO CONTRACEPTION PREVALENCE OVER TIME



40 Countries. Median slope -8.5.
Each line represents a country.

 Prevent, diagnose, and treat infectious disease and poor nutrition in pregnant women.

The main causes of maternal death vary across countries and regions. Indirect causes, including HIV and AIDS, TB, malaria, sexuallytransmitted infections, urinary tract infections, opportunistic infections, and maternal malnutrition contribute to a large and growing proportion of maternal and fetal deaths and morbidities where these conditions are prevalent. Integration of maternal health services with newborn and child health. family planning, infectious disease prevention, water, sanitation and hygiene, and nutrition is a priority.

- 6. Increase focus on averting and addressing maternal morbidity and disability. A significant proportion of women who give birth each year suffer complications of varying severity. For women who survive these complications, there can be long-term morbidities and disabilities resulting from the complication or its management, which go beyond biomedical conditions to include violence and economic consequences. Screening and treatment for complications and disabilities are essential.
- 7. Advance respectful maternity care and improve working conditions for providers. Growing evidence is providing a deeper awareness

of disrespect and abuse of women giving birth, a time of intense vulnerability for women. Such disrespect and abuse, which may occur prior to, during, and following pregnancy, is both a violation of women's rights and a manifestation of poor quality of care. Many skilled birth attendants, especially female providers, work in extremely difficult, stressful, isolated, and unsafe environments where they are often poorly paid, demoralized, and themselves disrespected. Focused attention to improve provider attitudes and workplace conditions is necessary for the rights of health workers and should include enabling and empowering them through sufficient resources, respectful and safe working conditions, and an understanding of and commitment to respectful quality care.

## Strengthened health systems and continuous learning

8. Strengthen and support health systems for improved maternal and fetal health with particular focus on human resources, commodities, the referral system, and improvement of water, sanitation, and hygiene. Improving maternal health is a health systems effort. Maternal health programs must actively engage health system governance to address factors directly affecting maternal outcomes, including financing, devolution, urbanization and privatization, while strengthening all of the key health system building blocks.



- 9. Promote data for decision-making and accountability. To track progress toward global, national, and local goals and targets, as well as to manage programs effectively, there is a need to strengthen availability, quality and use of data on maternal and fetal mortality and health care processes in order to inform decision-making, promote accountability and allow for targeted action.
- and research into programming.

  New implementation approaches, as well as new technologies, will be transformative in galvanizing and accelerating action to achieve improved health care outcomes and

strengthen health systems.

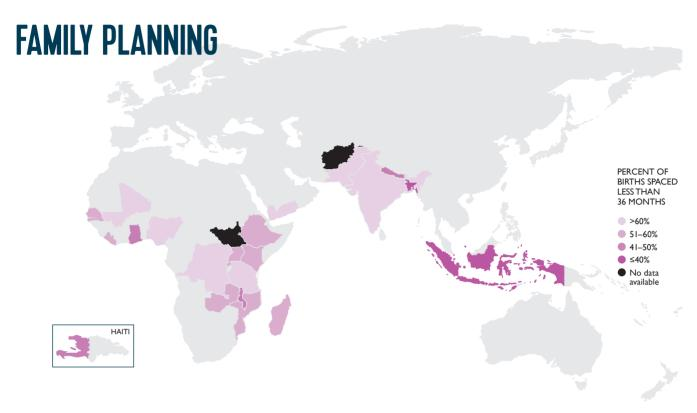
10. Promote translation of innovation

## USAID Approach in Priority Countries

In April 2014, representatives from 30 countries agreed on a 2030 target MMR of a global average of 70/100,000 live births, with no country level greater than 140. This target moves toward a proposed maximum of 50 deaths per 100,000 live births in every country by 2035, which is equivalent to the high end of the Organization for Economic Cooperation and Development countries in 2010, thus reducing all preventable maternal deaths worldwide. By achieving the global target of 50 by 2035, a woman's chance of surviving pregnancy will not be dependent on the country in which she lives. To that end, USAID will advance the following approaches:

 Focus on women, girls, and gender equity with specific attention to the mother and baby throughout the maternity period;

- Promote and advocate for women's informed choice in use of family planning, maternity care, and other health services;
- Strengthen the continuum of care from household to hospital to improve outcomes;
- Promote policies and programs based on the best available evidence and local ownership; and
- Build capacity for scale and sustainability.



Percentage of births that are spaced less than 36 months apart (birth to birth). DHS (most recent data available—varies by country)

### Global Context

Voluntary family planning helps women avoid unintended pregnancy, and time and space their pregnancies to ensure the healthiest outcomes. Family planning improves women's, infants', and children's health in two ways:

• Demographic Impact: Family planning contributes directly to improved health by reducing the number of unintended pregnancies and births, thus lowering the number of women, infants, and children exposed to pregnancy-related health risks.1v A recent analysis was undertaken of the 74 countries that account for 95% of maternal and child deaths. The study found that, between 2013-35, scalingup family planning and preventing unintended pregnancies would avert 78 million (53%) of the 147 million child deaths that could be prevented with accelerated investments. Ivi With respect to maternal survival, analysis of data from 172 countries found that, in one year, family planning prevented an estimated 272,000 maternal deaths, a 40% reduction. Ivii

• High-Risk Pregnancy Impact: Family planning also contributes to health impact by reducing the proportion of pregnancies that are high-risk: those that occur too early or late in age, too close together, or are considered too many. Family planning helps women bear children at the healthiest times

of their lives — when women and their children are then more likely to survive and stay healthy. The healthiest times for a pregnancy are between the ages of 18 and 34 and at least 24 months after a birth (ensuring about three years between births |viii), while avoiding more than four births.

Recent analyses have concluded that:

- Preventing unintended pregnancies and improving birth-to-pregnancy spacing will have the greatest impact on under-five mortality, including newborn mortality, and stunting; and
- Preventing unintended pregnancies, especially to older women and women with more than four children, will have the greatest impact on maternal mortality.lix

For the purposes of this technical brief, we define "family planning" as the services, policies, information, attitudes, practices, and commodities, including contraceptives, that give women, men, couples, and adolescents the ability to avoid unintended pregnancy and choose whether and/or when to have a child. When we use the term "family planning," it refers to all of these elements.

USAID, working with the United Nations Population Fund and other partners, has proposed a post-2015 measure to track progress in increasing access to family planning: the percentage of the demand for family planning satisfied with modern contraceptive methods. This measures

the proportion of sexually active women of reproductive age who wish to avoid pregnancy and are using modern contraceptive methods. The benchmark is that at least 75% of demand for family planning is satisfied with modern contraceptives in all countries by 2030.

Family Planning and Health Outcomes

## PREGNANCY SPACING AND NEWBORN MORTALITY/ADVERSE PERINATAL OUTCOMES.

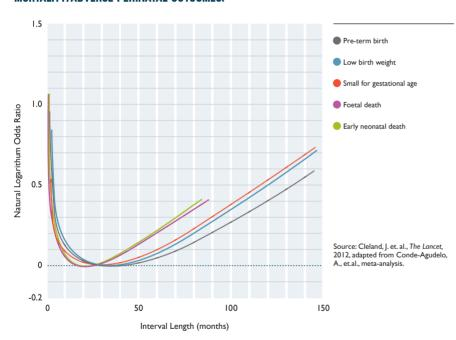


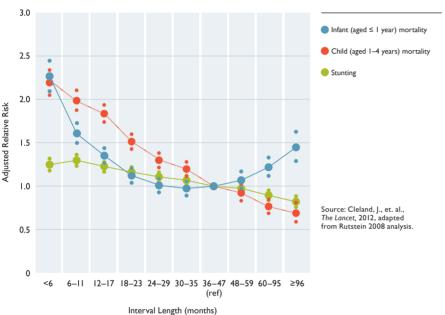
Figure 1: Odds Ratio of Adverse Perinatal Outcomes According to Inter-Pregnancy

In proposing this benchmark, USAID is committed to ensuring that family planning and reproductive health information, products, and services are provided in a context of voluntarism, informed choice, respect for reproductive rights, and equity in access. We are partnering with countries to expand availability, accessibility, affordability, and acceptability of high quality, voluntary family planning information, services, and methods; and to enhance women's and couples' ability to choose whether, when, and how often to become pregnant.

Family planning helps women prevent rapid, repeat pregnancy. When the interval between a birth and the next pregnancy is too short, the woman and her infant are at risk. Intervals of less than 20 months are linked to preterm birth, low birth weight, and small size for gestational age. Intervals of less than six months are linked to fetal and early neonatal death. In developing countries, the risk of prematurity and low birth weight doubles when conception occurs within six months of a previous birth. See Figure 1.

Newborn deaths account for approximately 40–60% of under-five deaths. Complications of prematurity are an important cause of newborn death, and the second-leading cause of all under-five deaths. Increasing access to family planning — to help women lengthen birth-to-pregnancy intervals — will contribute to reducing newborn deaths and a range of adverse perinatal outcomes, including preterm birth.

## PREGNANCY SPACING AND IMPACT ON INFANT AND CHILD MORTALITY AND STUNTING



interval Length (months

Figure 2:Adjusted<sup>1</sup> Relative Risk of Infant and Child Mortality, and Stunting, According to Interval between Birth and Conception in Months.

Rapid, repeat pregnancy is also linked to infant and child mortality and stunting. Three recent studies documented the survival benefits for infants and children when birth intervals are at least three years apart.

- In an analysis of more than one million births from 52 Demographic and Health Surveys, researchers found that for infants (children younger than one year) and children (ages I—4) birth-to-pregnancy intervals of less than 36 months are associated with significantly increased risk of mortality and stunting. See Figure 2.
- A prospective study of 13,500 children in an urban Kenyan slum found that, in both infancy and early childhood, children born within 18 months of an elder sibling are

- twice as likely to die as those born after a birth-to-birth interval of 36 months, or more. |xii
- A prospective study of 125,000 births in Bangladesh found that newborns and children aged 1—4 were less likely to die after three year birth-to-birth intervals, compared to children born after shorter intervals.

Studies show that most women want longer birth-to-pregnancy intervals and that unmet need for postpartum family planning postpartum is high. Naiv

These analyses adjusted for the following variables: Sex of child; Birth order; Mother's age at birth; Pregnancy duration; Whether multiple birth; Survival of the preceding child by conception of index child (if not first born); Sex of the preceding child; Number of prenatal visits; Type of provider of prenatal care; Timing of prenatal care, if any; Number of prenatal tetanus vaccinations; Type of person attending the delivery; Urban/rural residence; Mother's education; Index of household wealth; Source of drinking water; Refrigerator; Toilet facility; Wantedness of the child (wanted at conception, wanted later, did not want more children); Whether birth resulted from contraceptive failure; Imputation of dates forming birth interval.

### Family Planning and Maternal Mortality

Family planning can help women avoid unintended pregnancies and plan their desired pregnancies to occur at the healthiest times of their lives — avoiding low or advanced maternal age and high parity pregnancies (i.e., many children per woman). Both are linked to increased risk of maternal death. Figure 3 shows that risk of maternal death increases significantly with more than four children.

## USAID's Approach

Family Planning's Impact on Under-Five and Maternal Mortality in the 24 Priority Countries

Impact as a result of increased use of family planning in the 24 priority countries between 2012–2020:

 Demographic Impact:<sup>lix</sup> Preventing unintended pregnancies would result in an estimated five million under-five and over 300,000 maternal deaths averted. This demographic impact (which reduces the number of deaths but not the mortality rate) is modeled in the country pages.

## • High-Risk Pregnancy Impact: If all births were spaced at least 36 months apart, under-five mortality would fall 28 percent and an estimated 1.3 million underfive deaths would be averted. If all women avoided pregnancy at high and low ages, as well as when they already have several children, an estimated additional 600,000 under-five and 150,000 maternal deaths could be averted. Ixv The proportion of high-risk pregnancies (due to unhealthy spacing, timing, and many children per woman) would decrease, resulting in a lowering of the under-five mortality rate. Ixvi

During 2012–2020, achieving both the demographic and high-risk pregnancy impacts would avert a combined estimated seven million under-five and 450,000 maternal deaths — a more ambitious assumption than utilized by the "best performer" methodology in this report.

## MATERNAL MORTALITY RATIOS BY BIRTH ORDER: Selected Studies with available birth order data

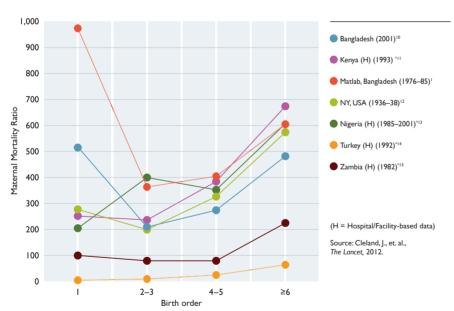


Figure 3: Select Studies of the Relationship between Parity and the Maternal Mortality Ratio — Hospital or Facility-Based Data

<sup>&</sup>lt;sup>1</sup> This analysis was undertaken using DHS data from the following 22 USAID priority countries: Democratic Republic of Congo, Ethiopia, Ghana, Kenya, Liberia, Madagascar, Malawi, Mali, Mozambique, Nigeria, Rwanda, Senegal, Tanzania, Uganda, Zambia, Bangladesh, India, Nepal, Pakistan, Philippines, Indonesia, and Haiti. The following countries are also USAID priority countries but data were unavailable to undertake the needed analyses: Afghanistan, South Sudan, and Yemen.

### Family Planning and Reproductive Health Conditions in 24 Priority Countries

In the years ahead, the numbers of children living in the world's poorest regions will continue to grow rapidly. "By mid-century, one in every three births will be African." These trends highlight the difficulties that will be encountered in expanding services to reach vulnerable populations. Current family planning and reproductive health conditions in the 24 priority countries call attention to the challenges ahead:

- Many Children per Woman: In five countries, the average number of children per woman is six or more; in six countries, women on average have between five and six children. In rural areas, the average is even higher.
- Short Birth Spacing: In the 22 countries with data, approximately 56% of births are spaced less than 36 months apart.
- Low Access to and Use of Modern Contraceptive Methods: Among married women of reproductive age, use of modern contraceptive methods ranges between less than seven percent in two countries; 7–14.9% in four countries; and between 15–30% in five countries. Use of modern contraception is almost always lower among adolescents, low income groups, and rural women.
- Adolescent Pregnancy Risks: Between 35–38% of adolescent females aged 15–19 are already parents or pregnant in three countries. In eight countries, between 20 and 35% of adolescents aged 15–19 are already parents or pregnant.

 Family Planning and Reproductive Health Indicators in Low Income Groups: In eight countries, the poorest women have, on average, seven children; in two countries they have eight. In seven countries, use of modern contraceptive methods by the poorest women ranges between one and four percent.

## High-Impact Interventions

Family planning is one of the most effective interventions in the history of public health. The objective is to provide everyone with the greatest possible choice of methods through the widest variety of accessible and quality platforms. In most countries, long-acting, reversible contraception and permanent methods have not been made widely available and are underutilized. Enhancing individual motivation by informing families and communities about the benefits of healthy timing and spacing of pregnancy is a priority. In the context of ending preventable child and maternal deaths, finding synergies and common service platforms with MNCH interventions is also essential.

USAID has launched a comprehensive process to identify evidence-based, high-impact and promising practices in family planning and reproductive health in order to accelerate the transfer of knowledge about and scale-up of these practices to field missions in the 24 priority countries. because of the process of the proces

This effort will contribute to achieving child and maternal survival goals through increased strategic investments for all women and men, and girls and boys, in the poorest and most disadvantaged countries. Special attention will be

given to select population groups who may experience high-risk pregnancies, such as adolescents, first time mothers, women with multiple children, women with closely spaced births or advanced maternal age, postpartum women, postabortion clients, HIV-positive women, and low income individuals and couples.

Family planning investments must be supported by well-designed programs and activities leading to supportive policies, monitoring and evaluation, research, functional supply chains, relevant skills training, quality human resources, efficient management, strong leadership, and quality services.

Priority USAID investments in highimpact and promising practices include the following:

## To reach all women and men, girls and boys:

**Mobile Outreach:** Mobile teams of trained providers, including providers of long-acting, reversible contraception, as well as fertility awareness methods, provide family planning services in areas with limited or no access to services.

**Social Marketing:** A program that offers family planning products, information, and services at prices affordable to consumers and in ways that benefit clients and society in general. Social marketing programs are often effective in reaching adolescents.

Social Franchising: An approach to family planning service delivery that uses the organizing principles of a commercial franchise to achieve goals in family planning and reproductive health.



### Community-Based Family Planning:

These activities bring family planning information and services to women and men in the communities where they live, rather than requiring them to travel to health facilities.

### To reach select population groups:

### Postpartum Family Planning Programs:

Effective postpartum family planning services can be offered prior to discharge, after institutionalized delivery, or at routine immunization services, to meet the needs of women who want to prevent unintended pregnancy, space their next pregnancy, or end childbearing.

Post-abortion Care: Post-abortion care refers to the emergency treatment of complications of induced abortion or miscarriage, provision of family planning counseling and services, and referral to other health services. The inclusion of family planning in post-abortion services is critical to preventing a subsequent unintended pregnancy. Abortion-related complications are a leading cause of maternal death in many countries.

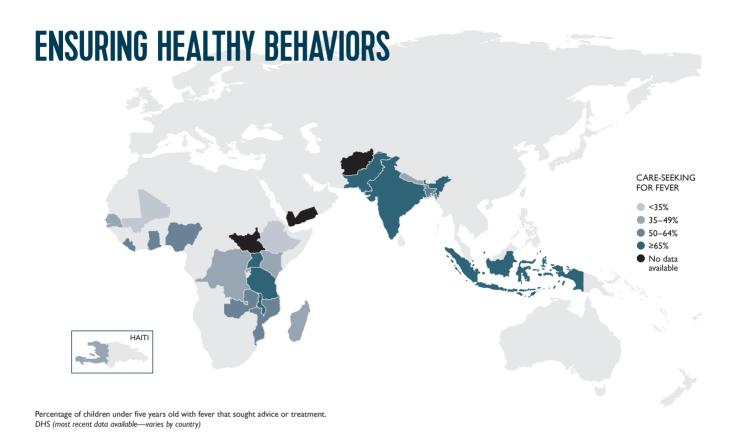
### Adolescent Reproductive Health

**Programs:** Effective adolescent reproductive health programs are holistic and cross-sectoral. They address the major transitions in adolescents' lives and strengthen protective factors that mitigate the risk of early and repeat pregnancy.

### Behavior Change Communication:

Effective socio-behavior change and communication activities raise awareness (and reduce misinformation) about family planning, motivate individuals to seek out family planning, and reduce barriers to access and use of family planning.

In June 2013, USAID and partners convened a Population-Level Behavior Change Evidence Summit for Child Health and Development, which identified "accelerator behaviors" in child and maternal health. Accelerator behaviors are a priority for programming because they have the highest potential to hasten the decline of child and maternal deaths. Spacing births at least three years apart has been identified as a key accelerator behavior for priority programming. Ixix



#### Global Context

Adoption of many of the necessary the necessary behaviors for healthy children lag despite the evidence suggesting that adherence to these behaviors around proven interventions saves lives. Worldwide, for example, only 39% of infants less than six months old are exclusively breastfed; only 31% of children with suspected pneumonia receive inexpensive antibiotics; and only 35% of children with diarrhea receive oral rehydration therapy. In the 24 priority countries, these figures follow a lower but similar pattern. There is growing interest among international development agencies and donors — USAID included — in strengthening the social and behavior change dimension of their work as a way of achieving sustainable reductions in mortality and improvements in health.

#### High-Impact Interventions

Social and behavior change contributes to improved child and maternal health outcomes. There are evidence-based interventions that result in the adoption of essential child survival behaviors, and the strength of evidence for some of these interventions compares favorably to evidence in clinical research fields. This evidence includes interventions to improve access, coverage, quality, and demand creation and ranges from communication around correct and sustained handwashing to text messages for patient adherence and provider compliance. box

Improving child survival requires the promotion of healthy behaviors, as well as efforts to address social exclusion, discrimination, and a range of social and behavioral determinants that cut across the life cycle. They include structural barriers, financial barriers,

individual and collective motivations, social and community norms, policy environments, and cultural systems that can enable or impede individuals and communities to adopt, change, or maintain a health behavior.

Adherence to medications, best practices for family planning and prenatal care, following recommendations for immunizations, and using bed nets are some areas where knowing better how to change the health behaviors of individuals, families, communities, and health systems would reap enormous rewards and impact the number of preventable deaths.

#### Priority Actions for Social And Behavior Change for Maternal and Child Health

USAID has long been a leader in social and behavior change and will build on this experience to accelerate in-country, sustainable population-level behavior change at the individual, family,

community, and institutional level to scale up demand for, and use of, key reproductive, maternal, newborn, and child health interventions and practices.

USAID has identified 10 key "accelerator" behaviors. The 10 behaviors are selected among other behaviors that contribute to ending preventable deaths because they have low uptake (e.g., low ORS use), yet impact a major cause of child and/ or maternal mortality across the continuum of care/lifecycle (e.g., iron tablet consumption during pregnancy, postnatal care-seeking). A related behavior contributes to improving the enabling environment to effectively carry out the accelerator behavior.

#### Examples of Two Accelerator Behaviors

#### Handwashing

Handwashing with soap and water is the most cost effective health intervention to reduce the incidence of both diarrhea and pneumonia in children under five. boii Handwashing with soap by caretakers reduces the risk of diarrhea among children under five by up to 44% and the risk of acute respiratory infections among children under five by 50%. botiv

Knowledge is necessary but insufficient to influence consistent and correct handwashing. Even as knowledge rises to an almost universal level, practice rarely follows if other factors are not

### **ACCELERATOR BEHAVIORS**

- Diarrhea: Caregivers provide appropriate treatment for children at onset of symptoms.
- Water Sanitation and Hygiene (Handwashing): Handwashing with soap at critical times (after defecation, after changing diapers, and before food preparation and eating).
- Healthy Timing and Spacing of Pregnancies: After a live birth, spacing next pregnancy at least 24 months to ensure approximately three years between births
- Nutrition: Early initiation (within one hour) and exclusive breastfeeding for six months after delivery
- Immunizations: Caregivers seek full course of timely vaccinations for infants.
- Malaria: Caregivers recognize symptoms of malaria and seek prompt diagnosis and appropriate care.
- Pneumonia: Caregivers seek prompt and appropriate care for signs and symptoms of acute respiratory infection.
- Prevention of Mother-to-Child Transmission: Active use and demand at household level for identification/treatment of all HIV-infected pregnant women.
- Maternal: Women of reproductive age including adolescents take the recommended amount of iron.
- Newborn: Seek appropriate care for newborn illness to reduce preventable newborn/child deaths.

addressed in interventions. Traditionally, interventions rely heavily on providing information on the disease prevention benefits of handwashing. However, such knowledge has not been shown to be a relevant motivator of handwashing behavior. Moreover, numerous studies have documented the disconnect between knowledge and handwashing practice, as indicated by high levels of knowledge or self-reported behavior but low levels of observed handwashing

Handwashing stations can: (1) facilitate correct handwashing by allowing for flowing water in the absence of a spigot; (2) address the barrier of water availability by providing handwashing stations that use about one-quarter to one-half of the water used under other conditions; and importantly, (3) serve as a reminder or "cue to action" when householders leave the latrine or start to cook or feed and see the handwashing station. boxi, boxii

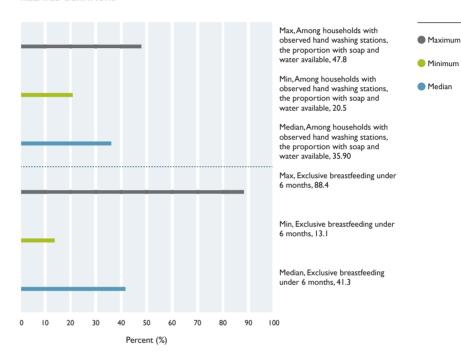
Accelerator Behavior: Handwashing with soap at critical times (i.e., after defecation, after changing diapers and before food preparation and eating).

Related Behavior: Setting up or purchasing a handwashing station (e.g., tippy tap) with soap and water in a fixed place.

**Proven Interventions:** Design and implement a behavior change strategy to create demand for handwashing in conjunction with marketing of do-it-yourself or commercial hand washing stations.

**Indicator:** Percentage of households with soap and water at a HW facility commonly used by family members.

# ACCELERATOR BEHAVIOR AND RELATED BEHAVIORS




#### Exclusive Breastfeeding

Suboptimum breastfeeding accounts for more than 800,000 child deaths globally each year. Existing data on feeding practices provide compelling evidence that interventions for improving exclusive breastfeeding and complementary feeding must be strengthened and expanded. Children in developing countries are poorly fed: only 36% of infants younger than six months were exclusively breastfed, and less than one-third of six to 23-monthold children met the minimum criteria for dietary diversity. Coverage data are lacking on key nutrition interventions. boxiv It is important to note that only 34% of infants younger than six months were exclusively breastfed in the 29 African

countries, and this rate declined to 17% among infants aged four to five months.<sup>boxv</sup>

Accelerator Behavior: Early initiation (within one hour) after delivery and exclusive breastfeeding for six months after birth.

Related Behaviors: (1) Mother's competence on continued breastfeeding and complementary foods (i.e., children age 6–23 months are fed adequate dietary diversity and meal frequency). (2) Educated households and community members, supportive of breastfeeding, and knowledgeable about opportunity costs and control of diseases.



#### Proven Interventions: boxvi, boxvii

(I) Train community members to form breastfeeding and maternal, infant, and young child nutrition support groups for mothers and other influential family members. (2) Assist community health workers/providers to integrate nutrition counseling and messages across the continuum and across sectors (e.g., WASH, Antenatal/Postnatal, PMTCT). (3) Align policy makers and donors in supporting "optimal practices" and friendliness of early breastfeeding, especially at birthing facilities and workplaces. (4) Involve community members such as men and other influencers (e.g. mothers-in-law) in behavior change activities.

#### Indicators:

- The percentage of mothers parenting last-born children born in the past two years who started breastfeeding within one hour of birth
- Proportion of infants 0-5 months of age who are fed exclusively with breast milk

# USAID's Approach in Priority Countries

USAID focuses on population-level behavior change efforts for the ten accelerator behaviors for maternal and child health. For each of the accelerator behaviors, USAID identifies proven behavior change approaches for individuals and caretakers as well as for communities and health providers. USAID has engaged in a

rigorous examination of the evidence to ensure the effectiveness of these approaches and of their ability to scale up and sustain population-level change. USAID-supported programs aim to achieve measureable public health impact and build on clear indicators and measures of behaviors rather than just knowledge or attitudes.

USAID is working with the Foundation for the National Institutes of Health and UNICEF to articulate a clear research agenda going forward to fill crucial evidence gaps in the field of population level behavior change for child and maternal health. Specific research areas address the sustainability of widespread change, the effectiveness of new technologies such as mHealth, and method to engage and support community level shifts in behaviors.



Percentage of population with access to improved sanitation. WHO/UNICEF Joint Monitoring Programme for Water Supply and Sanitation.

#### Global Context

Globally, diarrhea is a leading cause of death in children under five years of age, accounting for approximately 9% of deaths each year and an even higher percentage in the post-neonatal cohort. Diarrhea is a leading cause of malnutrition in children under five, and 45% of child mortality is linked to undernutrition. UNICEF estimates that 58% of deaths from diarrheal illnesses can be attributed to unsafe water and inadequate sanitation and hygiene practices. Evidence shows that interventions for improving the quantity and quality of domestic water supply, ensuring the use of improved sanitation and safe hygiene practices, can reduce diarrhea prevalence by one-third or more. The role of improved WASH

in health facilities for infection control is increasingly recognized as an important intervention for reducing postpartum maternal and neonatal sepsis.

#### High-Impact Interventions

USAID's Water and Development Strategy 2013–2018 provides a comprehensive overview of USAID's water and health objective. Key interventions include increased access to water supply and sanitation infrastructure, as well as increased adoption of evidence-based hygiene practices (household water treatment and safe storage of water, handwashing with soap, safe feces disposal, and food hygiene). While major infrastructure activities require concerted multisector efforts, including leveraged financing,

USAID health activities place significant emphasis on the behavioral components and household dimensions of WASH, especially sanitation and hand washing. WASH practices have been proven to reduce diarrhea rates by 30–40%.

- Increased access to water supply infrastructure: Increase access to safe drinking water in sufficient quantity and quality.
- Optimal handwashing: Handwashing with soap, carried out at critical times (before preparing food, eating, or feeding, after defecating, cleaning a baby, or changing a diaper), and supported by a designated handwashing station with water and soap.

- Treatment and safe storage of water for drinking: Treatment of water to remove pathogens by chlorination, boiling, solar disinfection, filtration, combined coagulation, flocculation, and disinfection. Storage of water in a clean and appropriate vessel with narrow neck, tap, and lid.
- Sanitation: Increased access to improved household sanitation including a functional sanitation supply chain. An at-scale approach includes a focus on strengthening national institutions, fostering strong private sector participation, and enabling behavior change, rather than merely building toilets.
- Food hygiene: Promotion of the World Health Organization's Five Keys to Safer Food: keeping food preparation areas clean, separating raw and cooked food, cooking food thoroughly, keeping foods at safe temperatures, and using safe water and raw materials.

#### Priority Actions for Wash

Individual, community, and societal enablers for improved WASH

I. Increase emphasis and investment in sanitation. Encourage at-scale national or sub-national sanitation interventions, using communal approaches such as Community-Led Total Sanitation and Sanitation Marketing. Investments must consider a focus on countries that are both off-track to meet the MDG for sanitation and with a high prevalence of both diarrhea and undernutrition, as well as how to reach the unserved and

- facilitate a comprehensive and functional sanitation supply chain with improved governance and engagement of the private sector.
- 2. Engage government. Different levels of government (national, provincial and district) should be included to strengthen their capacity and ownership of the WASH sector. By working with the relevant units within ministries including health, agriculture, water, public works, and education partners can work together with the ministries to develop multifaceted WASH interventions, including infrastructure, behavior change strategies, and an enabling policy and institutional environment.
- 3. Develop standardized messages and effective materials. Counseling materials should be based on consumer and field research or use existing messaging that is confirmed as appropriate for the audience. These materials should be grounded on formative research that recognizes current practices, beliefs, and facilitating and constraining factors.
- 4. Negotiate improved practices. Both health workers and nutrition and agricultural extension agents can be taught to work with mothers and others to assess the current WASH practices in the family, reinforce existing positive actions, and help identify a few actions to be improved.
- 5. Promote enabling technologies in conjunction with the private sector. Handwashing stations that have water and soap provide a visible

- cue to wash hands when leaving the latrine and before preparing food or eating. Similarly, many combinations of pit, slab, and superstructure provide hygienic sanitation that can be marketed and provided through the private sector.
- Integrate WASH into other health and non-health programs. Examples include HIV/AIDS, nutrition, education, neglected tropical diseases, and antenatal care platforms.

# USAID Approach in Priority Countries

USAID promotes the global vision to save lives and advance development through improvements in water supply, sanitation, and hygiene programs. USAID operates on the development hypothesis that WASH improvements have the greatest and most sustainable impact on health when a balance of the following three elements is achieved:

- Expanded access to hardware (e.g., water and sanitation infrastructure and hygiene commodities)
- 2. Required behavior changes for sustained improvements in water and sanitation access/service and hygiene practices (e.g., social marketing, community participation, counseling, school programs)
- 3. An improved enabling policy and institutional environment (e.g., supportive policies, capacity building, partnerships, financing, community mobilization).



# **CONCLUSION**

Two years ago, the world came together to issue a bold new call to action in maternal and child survival. Since that day, countries have launched national efforts, sharpened national strategies, and written scorecards to ensure that every maternal and child health investment is focused on saving lives.

In the past two years, we have seen many promising results.

The Saving Mothers, Giving Life partnership reduced maternal mortality by 30% in target districts in Uganda and 35% in target facilities in Zambia. Despite overwhelming odds, Ethiopia joined five other high-mortality, USAID priority countries in achieving MDG 4 early. In 2013 alone, USAID's health programs treated 3.2 billion liters of drinking water, supported vaccines against rotavirus and pneumococcus, protected 45 million people with a prevention measure against malaria, and helped 84 million women access modern contraception.

Despite these successes, on our current trajectory, we will not achieve the global goal of ending preventable child and maternal death by 2035. With 24 results-oriented, country-led action plans, we now take another important and coordinated step forward to bend the curve of progress and ensure no woman or child dies from causes we know how to prevent.

Ultimately, we can save I 5 million children and nearly 600,000 women by 2020 only if we work together to target and scale proven solutions and relentlessly measure our results. We remain steadfast in our commitment to saving lives in partnership with faith communities, civil society organizations, the private sector, and — most importantly — national, regional, and community leaders. Because when we save the life of a mother or her newborn, we transform not only the health of families and the strength of communities, but also the prosperity and stability of our global society.



# **ACKNOWLEDGEMENTS**

Acting on the Call: Ending Preventable Child and Maternal Deaths Report was developed by a team of dedicated staff at USAID, UNFPA, UNICEF, and IHME. We are grateful to our many colleagues who made the report a robust and timely document:

**USAID** staff included representatives from: Office of Afghanistan and Pakistan Affairs; Bureau for Africa; Bureau for Asia; Bureau for Global Health (GH) Office of Country Support: GH Office of Health, Infectious Diseases and Nutrition; GH Office of Health Systems; GH Office of Policy, Programs and Planning; GH Office of Population and Reproductive Health; Bureau for Latin American and the Caribbean: Bureau for Legislative and Public Affairs; Bureau for Management; Bureau for Policy, Planning and Learning; and Office of Budget and Resource Management; 24 USAID Missions

**UNFPA:** Rita Columbia, Jagdish Upadhyay

UNICEF: Agbessi Amouzou, Carlos Carrera, Mickey Chopra, Nita Dalmiya, Dinka del Sol, Patricia Doughty, Archaea Dwivedi, Rudolf Knippenberg, Colleen Murray, Holly Newby, Ngashi Ngongo, Katherine Rogers, Nina Schwalbe, Tessa Wardlaw, Danzhen You

**IHME:** Joseph Dieleman, Casey Graves, Chris Murray

Additionally, we would like to thank our peer reviewers for contributing generously of their time and expertise: Koki Agarwal (IHPIEGO), Mercy Ahun (GAVI), Robert Black (Johns Hopkins Bloomberg School of Public Health), Dan Campbell (FHI 360), Thomas Cherian (WHO), John Cleland (London School of Hygiene and Tropical Medicine), Agustin Conde-Agudelo (Consultant), Gary Darmstadt (Bill & Melinda Gates Foundation), Rebecca Fields (John Snow, Inc.), Orlando Hernandez (FHI 360), Libby Higgs (NIH/NIAID), Joseph Johnson (Save the Children), Gillian Mann (DflD), Patricia Mantey (FHI 360), Rafael Obregon (UNICEF), Vinod Paul (All India Institute of Medical Sciences), Robert Steinglass (John Snow, Inc.), Amy Tsui (Johns Hopkins Bloomberg School of Public Health), Jos Vandelaer (UNICEF), Silvio Waisbord (The George Washington University), Mary Nell Wegner (Harvard School of Public Health), Mark Young (UNICEF).

117

# ANNEX A: DATA SOURCES AND METHODOLOGY

Lives Saved "Best Performer" Data Sources and Methodology

#### **Data Sources:**

The information presented on the country pages comes from common, publicly available sources as described below. Sources were chosen to maximize ability to compare across countries in a single year, and based on common methodologies for estimation. Therefore, the numbers presented may vary from recently released data and/or from the official numbers used within countries.

#### Total Population, Population Under Five, Number of Births:

# http://www.census.gov/population/international/

The U.S. Census Bureau's International Database (IDB) estimates and projections (funded by USAID) are provided for each calendar year beyond an initial or base year, through 2050. The estimation and projection process is conducted by the statisticians and demographers of the US Census Bureau's International Programs Center, and involves data collection, data evaluation, parameter estimation, making assumptions about future change, and final projection of the population for each country. The Census Bureau begins the process by collecting demographic data from censuses, surveys, vital registration, and administrative records from a variety of sources. Available data are externally evaluated, with particular attention to internal and temporal consistency. The resulting body of data in the IDB exists for almost every country and is updated annually; these single year estimates reflect the demographic impact of sudden events,

such as earthquakes, wars, and refugee movements. The UN maintains the only other similar source of estimates for all countries, but updates its data less frequently; its estimates do not yet reflect the precise timing of sudden events.

\*The Census International Data Base did not have estimates for India, South Sudan or Yemen. For these countries data on total population and population under five from 2010 was taken from the UN Population Division http://esa.un.org/unpd/wpp/unpp/panel\_population.htm. Data on number of births was calculated using the underfive mortality rate and the number of under-five deaths (see sources below).

# Under-Five Mortality Rate and Under-Five Deaths:

#### http://www.childmortality.org/

Estimates produced by the Interagency Group for Child Mortality Estimation (IGME), comprising UNICEF, WHO, World Bank, and the U.N. Population Division. IGME is advised by leading academic scholars and independent experts in demography and biostatistics, who review mortality data, and publishes annual country level estimates of under-five mortality. To do so, IGME compiles all available national-level data on child mortality, including data from vital registration systems, population censuses, household surveys, and sample registration systems, and weights these data based on quality measures. In order to reconcile differences caused by estimation technique, error rates and overlapping confidence intervals, the Technical Advisory Group of the IGME

fits a smoothed trend curve to a set of observations and then uses that to predict a trend line that is extrapolated to a common reference year, in this case 2012.

#### Maternal Mortality Ratio:

From the recently released report: Trends in Maternal Mortality: 1990 to 2013. Estimates by WHO, UNICEF, UNFPA. The World Bank and the United Nations Population Division: www.who.int/reproductivehealth/ publications/monitoring/maternalmortality-2013/en/index.html The 2010 round of UN estimates (World Health Organization et al., 2010) provided an integrated evaluation of maternal mortality over the full interval from 1990 to 2008, utilizing all available data over this period. A key goal of this analysis was to create comparable estimates of the MMR and related indicators for 172 countries (or territories), with reference to 5-year time intervals centered on 1990, 1995. 2000, 2005, and 2008.

The methodology for 2013 estimates is similar to that for 2008 and 2010 estimates. However, given that the global database used for the current 2013 increased in country-years of data by five percent, estimates of total female deaths in the reproductive age group were updated, and the number of countries increased from 181 to 183, the current estimates should be used for interpretation of trends in maternal mortality from 1990 to 2013, rather than comparing to or extrapolating estimates from previously published estimates.

#### Lives Saved and "Best Performer" Methodology |xxxviiii

Accelerating coverage of key quality reproductive, maternal, newborn, child health, and nutrition interventions in the priority countries, with alignment across all actors, would result in 15 million fewer child deaths from 2012-2020 and 500,000 fewer maternal deaths, compared to current intervention coverage. The Lives Saved Tool (LiST), which has been used in a number of countries to identify priority interventions to accelerate child and maternal mortality reductions, was used to estimate the potential impact on lives saved.

The lives saved information on the country pages provides estimates for child and maternal lives that could be saved over current coverage rates. These lives saved are calculated by comparing different scenarios based on projected coverage rates of effective interventions. Coverage trends were projected from the historical rates by analyzing the trends in coverage of interventions and contraceptive prevalence for the period 1990 to 2010, from the nationallyrepresentative surveys that provide coverage data for these interventions.1 Country-specific projections of coverage changes were then developed for key maternal newborn and child health interventions from the most recent measurement to 2020. There were two variants of these projections. First, the "historical trend" projects coverage of the interventions based on the country-specific historical information. The second projection was the "best

performer''2 scenario where coverage change for each intervention was not based on the country data but rather based on the best performing country (within categories). This projection yields much higher scale up of coverage than the "historical trend" scenario but is limited to rates of coverage change that have been achieved in the past by countries at similar levels of development. In addition to estimated coverage change, for introduction and coverage of new vaccines we used the GAVI country-specific roll out plans. The information presented on the country pages reflects the "best performer" scenario since it allows analysis of expected impact vis-à-vis current coverage rates under optimal conditions. However, comparisons between "best performer" projections and historical projections were also used to understand the net effect of our efforts over and above current progress and are reflected in top-line messaging.

With this projection of coverage change, LiST was used to estimate under-five mortality reduction between 2012 and 2020 based on the changes in coverage and contraceptive prevalence rate (CPR). For each country four scenarios were created. One scenario modeled the impact of scaling both CPR and MNCH interventions to the "best performer" level; the "Family Planning only" scenario increased CPR and held MNCH interventions constant at current levels of coverage; the "MNCH only" scenario held CPR (and as result total fertility rate) constant and raised coverage of the

MNCH interventions; and a "no change"

scenario kept both CPR and MNCH

The LiST analysis presented here does not include components related to the relative cost to scale interventions. the quality of service delivery, or subnational differences in prioritization. These dimensions, therefore, must be considered along with other variables in determining programming priorities going forward.

#### Sharpening the Focus Data Sources and Methodology

In 2010, UNICEF launched an effort to refocus on equity and reorient its efforts toward reaching the disadvantaged and most deprived women, children and adolescents. This refocus was underpinned by the study "Narrowing the gaps to meet the Goals," a 15 country analysis that projected that an equity-focused approach to childsurvival and nutrition can indeed help accelerate progress for the deprived and hard-to-reach populations and be

interventions constant at their current level of coverage. Running these four scenarios in LiST enables estimation of the number of under-five deaths that would occur in a country from 2013 to 2020. Comparing the four scenarios allowed for estimations of the relative importance of family planning<sup>3</sup> and MNCH interventions under these "best performer" assumptions of change on the number of under-five deaths. In addition, for the MNCH interventions we are able to disaggregate the impact of different interventions on the reduction in under-five deaths.

 $<sup>^{\</sup>rm I}$  The surveys were primarily DHS, MIC, MIS and some AIS surveys. The surveys were reanalyzed to ensure that standard methods were used to measure coverage.

<sup>&</sup>lt;sup>2</sup> The "best performer" values were developed based on analyses of the full set of 75 countdown countries but stratified according to similar interventions type and level of baseline coverage to arrive at a "best performer" rate of change for each intervention within each country.

<sup>3</sup> Bangladesh, Nepal, and Indonesia were used as the reference countries for the demographic impact best performer model. For this reason, there will be no additional lives saved due to demographic impact in these countries.

more cost-effective than the current path. In 2011, UNICEF developed the "Monitoring of Results for Equity" as a framework to operationalize the equity vision through results-oriented programming, strengthened implementation management, and real-time decentralized monitoring of bottleneck reductions.

This framework included ten interrelated determinants, i.e., 'conditions' that are needed to increase the coverage of high-impact health and nutrition interventions for the disadvantaged populations. The ten determinants are organized in 4 broad categories: enabling environment, supply, demand and quality. The enabling environment refers to upstream social and political conditions, such as policies and legislation, financing and budget, management and coordination and social norms. The supply includes the availability of essential commodities, skilled human resources and geographical accessibility. The demand refers to the willingness and ability of target populations to use the services or adopt healthy behaviors. The quality includes the minimum standards for effectiveness. This approach has been adapted to different contests and used in conjunction with governments and partners.

#### The Bottleneck Analysis Methodology

The bottleneck analysis forms part of a broader equity analysis approach that includes six key steps. First, it identifies the populations of greatest deprivations using mortality, nutrition and coverage indicators. Second, it identifies the most effective interventions to equalize MCH outcomes between the least and most deprived populations. Third, it assesses and prioritizes the main bottlenecks

across the ten determinants of coverage described above that constrain coverage of the key interventions prioritized. Fourth, it undertakes an in-depth causality analysis to identify and prioritize the root causes of bottlenecks. Fifth, it prioritizes the most effective and context-specific solutions and identifies incentives to facilitate optimal implementation. Sixth, it establishes a system of real-time decentralized monitoring to track the reduction of bottlenecks and take timely corrective actions.

This analytical approach has been applied in the context of A Promise Renewed to child survival, Scaling Up Nutrition initiative, elimination of mother to child transmission of HIV. integrated management of childhood illnesses, maternal and neonatal care, and immunizations. The process has been led by national and sub-national managers with the participation of UN organizations, international NGOs and bilateral agencies. Depending on the context, the analysis has involved a triangulation of data from health information systems, household surveys, health facility surveys, and qualitative assessments through key informant interviews and focus group discussions with service providers and communities.

# Step 1. Gathering of required information on bottlenecks and strategies

The current analysis focuses on the 24 high priority countries identified by USAID that were grouped in three categories according to their under-five mortality rates (Table I in the report). A number of countries included in this report conducted the bottleneck analysis primarily in the deprived districts where the under-five mortality and burden of disease

were the highest. This information has been complemented by other country analyses that used somewhat different approaches (as described in this annex). As can be expected, the level of rigor of the sources used in this analysis varies sensibly across countries. In spite of the diversity of sources of information used, the comparative analysis across countries shows quite systematic trends and clear findings.

# Step 2. Mapping bottlenecks and strategies identified to the 10 determinant framework

For the purpose of aggregation and comparability, all the available information was reanalyzed and synthesized using the bottleneck analysis framework described above. Information was first categorized by the 7 main interventions analyzed (Table 2 in the report). The text for each country and health service was either copied directly from the source document or paraphrased to capture the key issues being identified. In some cases additional information was added by the panel or other UNICEF staff. including country office staff, based on personal knowledge of the country or program situation.

For each of the analyzed interventions, the available information was then organized by each of the 10 determinant. Some of the source documents used the 10 determinant framework (or some adaptation of it), while others used different conceptual frameworks for looking at health services. For example, the newborn reviews followed a seven item list mostly based on the WHO six elements of health services. In these cases the text was examined and placed into the appropriate category of the 10 determinant model used here. In

addition, many of the source documents listed greater or lesser problems under all or nearly all the 10 determinants.

# Step 3. Consolidation of information of bottlenecks and strategies by Delivery Platform

The information (bottlenecks and strategies) from each determinant for the 7 interventions was then consolidated and summarized into the 3 "delivery platforms" (Community-based interventions, Outreach/ Schedulable Services, Clinical services) as described in Table 2 of the report. Health services within a service platform were combined since they are expected to experience similar bottlenecks.

#### Step 4. Prioritization of bottlenecks

The purpose of a UNICEF bottleneck analysis, however, is to identify a relatively small number of key issues that are the most important factors preventing progress in the health service in question at present. Therefore lower priority issues were left out in our analysis. In general at most two of the four enabling determinants and three of the six supply/demand/quality factors were selected for each health service and each country. Sometimes only one or two key bottlenecks were selected if the source document clearly indicated they were the highest priority. In cases where it was not evidence from the source documents which of the issues represented the highest priority bottlenecks, additional information was sought (such as DHS reports that identify explicitly "reasons for non-use of services" reported by women). As a last resort the panel of UNICEF experts with hands-on experience

on the relevant countries provided its expert judgment as to which would be the most critical bottlenecks.

# Step 5. Identification of main causes of bottlenecks

The text describing the priority bottlenecks under the 10 determinants were reviewed and key ideas and recurring themes were identified. These were consolidated by the UNICEF panel into a limited number of "causes" for these bottlenecks. Each priority bottleneck by country and health service was then assigned to one or more of these "bottleneck causes" for that determinant depending on the text. In total 46 "bottleneck causes" were identified for the 10 determinants.

#### Step 6. Data presentation

The results are presented in Tables 4, 5 and 6 of the report summarized for three groups of countries (according to their under- five mortality rates). For each determinant/bottleneck cause, a three-letter code for each country is given under the column showing the service platform and country group, if that determinant was found to be a priority bottleneck for one or more of the health services included, and if that cause was found in the text for that determinant. Each group of countries has between seven and nine members. If a particular bottleneck cause was mentioned frequently then up to that number of countries will be listed in that cell. If only a few countries listed that cause as a priority, then the cell will have fewer entries or even none.

#### Step 7. Analysis

The text in the main chapter provides the results of the analysis. Explicit

emphasis was put in identifying "vertical" relations, which expressed plausible relationships between causes found in different determinants, as well as in identifying differences between different categories of countries.

#### **Data Sources**

Every Newborn Action Plan country consultations (2013): Afghanistan, DRC, Ethiopia, India, Indonesia, Nigeria, Pakistan, South Sudan, Uganda, Yemen.

Expanded Immunization Programme Situation Analyses (UNICEF, 2013): Afghanistan, Bangladesh, DRC, India, Kenya, Malawi, Nepal, Nigeria, Pakistan, Uganda, Vietnam.

Mass media campaigns, support to mothers groups, advocacy and community mobilization, the third in a Series of four papers about childhood pneumonia and diarrhea. www.thelancet.com. Published online April 12, 2013 http://dx.doi. org/10.1016/S0140-6736(13)60314-1. (I) vaccines to prevent pneumonia and diarrhea, (2) zinc, (3) ORS, (4) abx for pneumonia for the following countries: Bangladesh, India, Pakistan, Vietnam, Kenya, Nigeria and Zambia. Additional countries with information on abx for pneumonia, information was gathered for: Kenya, Ethiopia, Tanzania, Uganda, DRC and Niger.

 Country qualitative data were obtained from key informants representing countries that contribute 80% of the world's pneumonia and diarrhea deaths by the three work streams (see below). These work streams were funded and managed independently, although with extensive consultation among the project leaders; data for this review were combined post hoc.

- The Global Action Plan for Pneumonia (GAPP), spearheaded by WHO and UNICEF.
- The Diarrhea and Pneumonia
   Working Group (DPWG), cochaired
   by UNICEF and the Clinton Health
   Action Initiative.
- The Diarrhea Global Action Plan (DGAP), spearheaded by Aga Khan University, Pakistan is a collaboration between academic institutions (Boston University School of Public Health [MA, USA], Johns Hopkins Bloomberg School of Public Health [MD, USA], and the University of Toronto [Canada]) in consultation with WHO and UNICEF.

DHSS: UNICEF is supporting a number of countries through a process of District Health Systems Strengthening (DHSS) — an iterative process of decentralized monitoring, identification of bottlenecks and root causes, and corrective actions. The DHSS process is being used to address the main barriers to effective coverage of low-cost and high-impact facility maternal, newborn, and child health and community-based nutrition interventions targeting the main causes of child mortality amongst the most vulnerable populations.

- Mali: all districts of Kayes and Sikasso regions, February 2013.
- Zambia: Chiengi, Samtya, Luwingu, Mungwi.

- Malawi: Lilongwe, Karonga, Mzimba North, Mzimba South, Balaka, Chiradzulu, Phalombe, Mwanza, Nsanje.
- DRC: Mbanza Ngungu, Kenge, Tshilenge, Mikalay and Kiroche.

RMNCH landscape reports for: Ethiopia, Tanzania, Sierra Leone, Malawi, Uganda (May 2013 RMCNH bottleneck meeting).

A number of national reports, plans, and UNICEF country office documents were also consulted, including:

- Kenyan investment cases for Maternal, Newborn and Child Health: Technical Reports (Garissa, Turkana Counties, Kakamega), June 2013.
- Presentation on overview of key deprivations and experience with decentralised monitoring in Ghana. UNICEF 2013.
- Mid-term review of the national road map strategic plan to accelerate reduction in maternal newborn and child deaths in Tanzania (2008-2015). Ministry of Health and Social Welfare. January 2014.
- Yemen. Acceleration maternal and child health plan (2013-2015). 2013.
   43 pages. Draft.
- Bangladesh ARP preparation partner working meeting report, May 2013.
- Sénégal Plan d'action survie de l'enfant 2013-2015, June 2013.
- Indonesia. Child Survival & Development: Incorporating

Elements of MoRES into Decentralized Planning and Monitoring Systems UNICEF, 2014: Formative Evaluation of UNICEF'S Monitoring Results for Equity Systems (MoRES): Indonesia Country Report, Final Draft.

- Liberia Routine Immunization Coverage and Equity Improvement Plan. October 2013.
- DR Congo, Decentralized Monitoring for Action in the Democratic Republic of Congo. April 2013.
- Malawi. Bottlenecks analysis report for the high-impact SUN interventions in Mulanje. 2013.



# **ANNEX B: AWARD DATA**

### Tables on principal USAID awards by country

USAID is maximizing the health impact of every dollar invested by targeting resources towards countries with the highest need; demonstrable commitment to achieving sustainable health impacts; and the greatest potential to leverage U.S. Government programs, as well as those of other partners and donors. The USAID awards whose primary purpose is ending preventable child and maternal deaths are identified in this annex and include \$6 billion in aggregate remaining value (as of April 30th 2014, on a base of \$13 billion total estimated value). The awards represent currently active projects; many projects and partners have contributed to the progress to date and will be engaged again as we go forward. The awards have been grouped into the following categories: Behavior Change and Health System Strengthening, Service Delivery, Supply Chain and/or Commodities, and Other. Each bilateral award will also indicate the type of alignment towards ending preventable child and maternal deaths that have and will continue to take place in annual workplans. The alignment categories are:

# Scaling up of high-impact interventions (S):

- Sharpening programs to focus on expanded access of proven interventions or models to reach under-served geographic areas or additional populations groups.
- For example, focusing USAID
   programs on policy or systems-level
   interventions to increase reach
   through existing systems, and more
   strategic partnering or leveraging of
   existing or new actors.

#### Technical realignment (T):

- Shifting of programs to place greater emphasis on high-impact interventions.
- For example, adding new interventions to packages of services, or refining approaches to ensure that both supply and demand-related barriers to access are addressed; the choices made are informed by the local context; and focus is on quality and appropriate use of interventions.

#### Geographic realignment (G):

- Shifting of programs to focus more intensely on one or more geographic groups where scaling up interventions is expected to have a large impact.
- For example, shifting the focus to those geographic areas or populations where coverage is low or health status is particularly poor.

Finally, the award table includes the funding categories that have been obligated into the awards to date. Funding categories have been abbreviated to the following:

FP Family Planning

**HIV** HIV/AIDS

**TB** Tuberculous

MAL Malaria

MCH Maternal and Child Health

**NUT** Nutrition

WASH Water, Sanitation, and Hygiene

	TOTAL ESTIMATED VALUE	VALUE REMAINING (April 30, 2014)
AFGHANISTAN		
Behavior Change Communication and Health Systems Strengthening	_	_
Other	_	_
Service Delivery	\$236,455,840	\$46,168,930
Supply Chain/Commodities	\$24,499,936	\$6,147,690
Total	\$260,955,776	\$52,316,620
BANGLADESH		
Behavior Change Communication and Health Systems Strengthening	\$53,069,587	\$46,943,950
Other	\$32,453,695	\$14,163,448
Service Delivery	\$166,169,495	\$99,254,405
Supply Chain/Commodities	\$34,248,165	\$13,595,294
Total	\$285,940,942	\$173,957,097
DRC		
Behavior Change Communication and Health Systems Strengthening	\$21,500,000	\$11,971,822
Other	\$633,850	\$118,850
Service Delivery	\$139,767,129	\$40,385,915
Supply Chain/Commodities	\$25,000,000	\$17,625,000
Total	\$186,900,979	\$70,101,587
ETHIOPIA		
Behavior Change Communication and Health Systems Strengthening	_	_
Other	\$69,506,307	\$50,273,238
Service Delivery	_	_
Supply Chain/Commodities	_	_
Total	\$69,506,307	\$50,273,238
GHANA		
Behavior Change Communication and Health Systems Strengthening	\$10,500,000	\$10,500,000
Other	\$5,305,000	\$5,105,079
Service Delivery	_	_
Supply Chain/Commodities	_	_
Total	\$15,805,000	\$15,605,079
HAITI		
Behavior Change Communication and Health Systems Strengthening	\$42,655,811	\$19,640,329
Other	_	_
Service Delivery	\$95,849,069	\$68,071,273
Supply Chain/Commodities	_	_
Total	\$138,504,880	\$87,711,602

	TOTAL Estimated value	VALUE REMAINING (April 30, 2014)
INDIA		
Behavior Change Communication and Health Systems Strengthening	\$20,381,000	\$0
Other	_	_
Service Delivery	\$43,115,026	\$23,622,026
Supply Chain/Commodities	_	_
Total	\$63,496,026	\$23,622,026
INDONESIA		
Behavior Change Communication and Health Systems Strengthening	_	_
Other	\$19,986,100	\$11,315,299
Service Delivery	\$126,451,392	\$38,650,684
Supply Chain/Commodities	_	_
Total	\$146,437,492	\$49,965,983
KENYA		
Behavior Change Communication and Health Systems Strengthening	\$194,802,647	\$77,609,947
Other	_	_
Service Delivery	\$585,323,657	\$228,130,184
Supply Chain/Commodities	\$79,996,901	\$6,805,905
Total	\$860,123,205	\$312,546,036
LIBERIA		
Behavior Change Communication and Health Systems Strengthening	\$23,197,190	\$5,072,880
Other	_	_
Service Delivery	\$111,577,854	\$25,338,517
Supply Chain/Commodities	_	_
Total	\$134,775,044	\$30,411,397
MADAGASCAR		
Behavior Change Communication and Health Systems Strengthening	_	_
Other	\$4,000,000	\$1,940,000
Service Delivery	\$59,767,425	\$30,483,402
Supply Chain/Commodities	\$36,823,053	\$22,456,870
Total	\$100,590,478	\$54,880,272
MALAWI		
Behavior Change Communication and Health Systems Strengthening	\$24,000,000	\$13,556,000
Other	_	_
Service Delivery	\$65,000,000	\$46,206,704
Supply Chain/Commodities	_	
Total	\$89,000,000	\$59,762,704

	TOTAL Estimated value	VALUE REMAINING (April 30, 2014)
MOZAMBIQUE		
Behavior Change Communication and Health Systems Strengthening	\$21,257,019	\$3,482,831
Other	_	_
Service Delivery	\$42,532,824	\$993,727
Supply Chain/Commodities	\$700,000	\$0
Total	\$64,489,843	\$4,476,558
NEPAL		
Behavior Change Communication and Health Systems Strengthening	\$87,636,441	\$30,910,178
Other	\$10,000,000	\$0
Service Delivery	\$63,714,809	\$29,898,557
Supply Chain/Commodities	\$2,197,006	\$1,755,756
Total	\$163,548,256	\$62,564,491
NIGERIA		
Behavior Change Communication and Health Systems Strengthening	_	_
Other	_	_
Service Delivery	\$247,659,059	\$63,209,238
Supply Chain/Commodities	_	_
Total	\$247,659,059	\$63,209,238
PAKISTAN		
Behavior Change Communication and Health Systems Strengthening	\$46,383,904	\$29,383,904
Other	_	_
Service Delivery	\$118,790,485	\$86,982,467
Supply Chain/Commodities	_	_
Total	\$165,174,389	\$116,366,371
RWANDA		
Behavior Change Communication and Health Systems Strengthening	\$43,929,818	\$17,661,094
Other	\$35,065,756	\$10,206,960
Service Delivery	\$67,154,331	\$22,937,677
Supply Chain/Commodities	_	_
Total	\$146,149,905	\$50,805,732
SENEGAL		
Behavior Change Communication and Health Systems Strengthening	\$61,999,066	\$21,803,971
Other	_	_
Service Delivery	\$96,941,000	\$33,327,742
Supply Chain/Commodities	\$22,000,000	\$7,415,000
Total	\$180,940,066	\$62,546,713

	TOTAL Estimated value	VALUE REMAINING (April 30, 2014)
SOUTH SUDAN		
Behavior Change Communication and Health Systems Strengthening	_	_
Other	\$66,740,106	\$23,744,556
Service Delivery	\$85,000,000	\$52,522,733
Supply Chain/Commodities	\$39,409,689	\$22,277,009
Total	\$191,149,795	\$98,544,298
TANZANIA		
Behavior Change Communication and Health Systems Strengthening	\$49,999,000	\$25,262,000
Other	\$50,300,000	\$16,553,825
Service Delivery	\$139,353,465	\$50,551,468
Supply Chain/Commodities	_	_
Total	\$239,652,465	\$92,367,293
UGANDA		
Behavior Change Communication and Health Systems Strengthening	\$69,978,210	\$60,431,520
Other	\$70,654,635	\$30,172,481
Service Delivery	\$84,266,043	\$39,008,170
Supply Chain/Commodities	\$123,819,402	\$54,519,508
Total	\$348,718,290	\$184,131,679
YEMEN		
Behavior Change Communication and Health Systems Strengthening	\$23,500,000	\$16,648,238
Other	\$11,865,280	\$1,533,111
Service Delivery	_	_
Supply Chain/Commodities	_	_
Total	\$35,365,280	\$18,181,349
ZAMBIA		
Behavior Change Communication and Health Systems Strengthening	\$196,885,329	\$5,076,654
Other	_	_
Service Delivery	_	_
Supply Chain/Commodities	_	_
Total	\$196,885,329	\$5,076,654
GH BUREAU		
Behavior Change Communication and Health Systems Strengthening	\$977,691,536	\$535,377,704
Other	\$10,774,143	\$2,835,962
Service Delivery	\$4,642,848,727	\$2,939,327,369
Supply Chain/Commodities	\$3,129,238,563	\$916,289,575
Total	\$8,760,552,969	\$4,393,830,610

TOTAL: TOTAL ESTIMATED VALUE	\$13,092,321,776
TOTAL: VALUE REMAINING (APRIL 30, 2014)	\$6,133,254,629

### USAID Afghanistan

VENDOR	AWARD NUMBER	AWARD	
PRIMARY PURPOSE OF AWARD: SERVICE DELIVERY			
Partnership Contracts for Health Service (PCH) Program	306-08-IL-06	Government to Government	
PRIMARY PURPOSE OF AWARD: SUPPLY CHAIN/COMMODITIES			
Management Sciences For Health, Inc.	AID-306-A-00-11-00532	Cooperative Agreement	
TOTAL			

#### USAID Bangladesh

VENDOR	AWARD NUMBER	AWARD
PRIMARY PURPOSE OF AWARD: BEHAVIOR CHANGE COMMUNICATION AND HEAL	TH SYSTEMS STRENGTHENING	
Sesame Workshop	AID-388-A-13-00005	Cooperative Agreement
JHPIEGO Corporation	AID-388-LA-13-00004	Other
PRIMARY PURPOSE OF AWARD: OTHER		
Save The Children Federation Inc	AID-388-A-00-10-00034	Cooperative Agreement
Save The Children	AID-388-A-13-00006	Cooperative Agreement
Brac University	AID-388-F-12-00001	Grant
PRIMARY PURPOSE OF AWARD: SERVICE DELIVERY		
FHI 360	AID-388-A-13-00003	Cooperative Agreement
Food And Agriculture Organization Of The United Nations	AID-388-G-00-05-00055	Grant
Engenderhealth, Inc.	AID-388-LA-13-00002	Contract
Pathfinder International	AID-388-C-13-00002	Contract
World Bank Office OfThe Publisher	AID-388-IO-12-00001	Indefinite Quantity Contract
PRIMARY PURPOSE OF AWARD: SUPPLY CHAIN/COMMODITIES		
Social Marketing Company	AID-388-A-12-00003	Cooperative Agreement
Tetra Tech Dpk	AID-EPP-I-00-04-00035	Indefinite Quantity Contract
TOTAL		

		AWARD Dates		ALIGNMENT Categories	FUNDING CATEGORIES
TOTAL Estimated Value	VALUE REMAINING (APRIL 30, 2014)				
		START	END		
\$236,455,840	\$46,168,930	07-20-2008	01-31-2015	S	MCH, FP, NUT
\$24,499,936	\$6,147,690	08-29-2011	08-27-2015	S	MCH, FP
\$260,955,776	\$52,316,620				

		AWARD Dates		ALIGNMENT CATEGORIES	FUNDING Categories
TOTAL Estimated value	VALUE REMAINING (APRIL 30, 2014)				
		START	END		
\$3,100,000	\$2,210,654	07-01-2013	06-30-2016	S	MCH, NUT
\$49,969,587	\$44,733,296	09-24-2013	09-23-2017	S, G,T	MCH, FP, NUT
\$14,063,557	\$1,973,310	02-18-2010	02-17-2015	Т	MCH, FP
\$15,390,138	\$11,190,138	09-29-2013	09-28-2017	Т	MCH, FP
\$3,000,000	\$1,000,000	07-05-2012	07-04-2015	Т	MCH, FP,TB
\$9,000,000	\$5,610,000	07-01-2013	06-30-2016	S, G,T	NUT, MCH
\$14,422,998	\$1,352,846	06-22-2005	09-30-2015	S, G,T	MCH, NUT
\$20,000,000	\$16,243,817	10-01-2013	09-30-2017	S, G,T	MCH, FP
\$82,746,497	\$58,047,742	12-10-2012	12-09-2017	S, G,T	MCH, FP, NUT, TB
\$40,000,000	\$18,000,000	02-05-2012	12-31-2016	S,T	MCH, NUT,TB
\$15,000,000	\$7,925,203	07-26-2012	07-25-2016	S,T	MCH, FP, NUT, TB
\$19,248,165	\$5,670,091	12-21-2010	03-29-2015	S	MCH, FP
\$285,940,942	\$173,957,097				

USAID Democratic republic of congo

VENDOR	AWARD NUMBER	AWARD
PRIMARY PURPOSE OF AWARD: BEHAVIOR CHANGE COMMUNICATION AND HEALTH	SYSTEMS STRENGTHENING	
FHI 360	AID-660-LA-12-00001	Leader with Associate
PRIMARY PURPOSE OF AWARD: OTHER		
Catholic Relief Services	AID-660-A-12-00002	Cooperative Agreement
PRIMARY PURPOSE OF AWARD: SERVICE DELIVERY		
Management Sciences For Health. Inc	AID-OAA-A-10-00054	Cooperative Agreement
PRIMARY PURPOSE OF AWARD: SUPPLY CHAIN/COMMODITIES		
Population Services International	AID-623-A-12-00028	Cooperative Agreement
TOTAL		

#### USAID Ethophia

VENDOR	AWARD NUMBER		
PRIMARY PURPOSE OF AWARD: OTHER			
Ethiopian Medical Association	AID-663-A-13-00020	Cooperative Agreement	
Ethiopian Economics Association	AID-663-A-13-00023	Cooperative Agreement	
Confederation Of Ethiopian Trade Unions	AID-663-A-13-00026	Cooperative Agreement	
Rohi Weddu Pastoral Women Development Organization	AID-663-A-14-00002	Cooperative Agreement	
Consortium Of Reproductive Health Associations (CORHA)	AID-663-A-14-00003	Cooperative Agreement	
Whiz Kids Workshop Plc	AID-663-F-13-00002	Grant	
United Nations Children's Fund	AID-663-IO-14-00001	Indefinite Quantity Contract	
Family Health International	AID-663-LA-14-00001	Leader with Associate	
JHPIEGO Corporation	AID-663-A-12-00008	Cooperative Agreement	
Organization For Development In Action	AID-663-A-13-00022	Cooperative Agreement	
World Health Organization	AID-663-IO-11-00001	PIO	
TOTAL			

		AWARD Dates		ALIGNMENT Categories	FUNDING Categories
TOTAL ESTIMATED VALUE	VALUE REMAINING (APRIL 30, 2014)				
		START	END		
\$21,500,000	\$11,971,822	08-01-2012	07-31-2015	S	MAL, MCH, FP, WASH, HIV,TB
\$633,850	\$118,850	08-20-2012	08-19-2015	S	MCH
\$139,767,129	\$40,385,915	09-30-2010	09-29-2015	S,T, G	MAL, MCH, FP, WASH, HIV,TB
\$25,000,000	\$17,625,000	10-18-2012	10-17-2017	S,T	MAL
\$186,900,979	\$70,101,587				

		AWARD Dates		ALIGNMENT Categories	FUNDING CATEGORIES
		START	END		
\$929,629	\$629,629	09-29-2013	09-30-2016		FP
\$891,000	\$591,000	10-01-2013	09-30-2016		FP
\$864,358	\$664,358	10-01-2013	09-30-2016	S	FP
\$1,500,000	\$1,250,000	01-02-2014	12-31-2016	G	FP
\$881,320	\$681,320	03-17-2014	03-16-2017		FP
\$1,200,000	\$900,000	10-01-2013	09-30-2016		FP, MCH
\$2,140,000	\$1,140,000	12-10-2013	06-30-2015		FP, MCH
\$4,200,000	\$3,628,808	12-12-2013	12-11-2017	S,T	FP, MCH
\$55,000,000	\$40,088,123	05-18-2012	05-18-2017	S,T	MCH, FP, MAL, TB
\$900,000	\$700,000	10-01-2013	09-30-2016	G	FP
\$1,000,000	\$0	08-01-2011	07-31-2014	S	MCH
\$69,506,307	\$50,273,238				

### USAID Ghana

VENDOR	AWARD NUMBER	AWARD	
PRIMARY PURPOSE OF AWARD: BEHAVIOR CHANGE COMMUNICATION AND HEALTH S	YSTEMS STRENGTHENING		
USAID/Evaluate for Health	AID-641-Q-14-00001	Indefinite Quantity Contract	
PRIMARY PURPOSE OF AWARD: OTHER			
KNUST — Dept. of Community Health	641-AAIL-FY12-04	Government to Government	
Ghana Health Service Institutional Care Division - Clinical Labs Unit	641-AOIL-FY12-05	Government to Government	
Northern Regional Coordinating Council	641-A11-13-IL#07	Government to Government	
Central Gonja District Assembly	641-A11-13-IL#08	Government to Government	
East Mamprusi District Assembly	641-A11-13-IL#09	Government to Government	
Nanumba North District Assemly	641-A11-13-IL#10	Government to Government	
Nanumba South District Assembly	641-A11-13-IL#11	Government to Government	
TOTAL			

### USAID Haiti

VENDOR	AWARD NUMBER	AWARD
PRIMARY PURPOSE OF AWARD: BEHAVIOR CHANGE COMMUNICATION AND HEALTH	SYSTEMS STRENGTHENING	
Partners OfThe Americas Inc	AID-521-A-13-00007	Cooperative Agreement
Population Services International	AID-521-A-00-10-00006	Cooperative Agreement
Futures Group International, LIc	AID-521-C-13-00005	Contract
AECOM Water	AID-EDH-I-00-08-00024	Indefinite Quantity Contract
PRIMARY PURPOSE OF AWARD: SERVICE DELIVERY		
University Research Co., Llc SSQH-North	AID-521-C-13-00010	Contract
Pathfinder International SSQH South and Central	AID-521-C-13-00011	Contract
TOTAL		

		AWARD Dates		ALIGNMENT CATEGORIES	FUNDING Categories
TOTAL ESTIMATED VALUE	VALUE REMAINING (APRIL 30, 2014)				
		START	END		
\$10,500,000	\$10,500,000	04-22-2014	04-21-2019	Т	FP, MAL, WASH, MCH, HIV, NUT,
\$55,000	\$25,212	10-01-2012	06-30-2014	Т	FP
\$250,000	\$182,891	10-01-2012	09-30-2014	Т	MAL
\$1,000,000	\$979,283	09-01-2012	09-30-2017	G	NUT, WASH
\$1,000,000	\$978,036	07-29-2013	09-30-2017	G	NUT, WASH
\$1,000,000	\$980,394	07-29-2013	09-30-2017	G	NUT, WASH
\$1,000,000	\$980,743	07-29-2013	09-30-2017	G	NUT, WASH
\$1,000,000	\$978,519	07-29-2013	09-30-2017	G	NUT,WASH
\$15,805,000	\$15,605,079				

	AWARD Dates		ALIGNMENT CATEGORIES	FUNDING Categories	
TOTAL ESTIMATED VALUE	VALUE REMAINING (April 30, 2014)				
		START	END		
\$12,000,000	\$8,000,000	05-24-2013	05-23-2016	S	NUT
\$8,946,668	\$55,668	09-15-2010	03-14-2015	Т	HIV
\$7,801,700	\$5,677,218	02-25-2013	02-24-2017	S	HIV, MCH, FP, MAL
\$13,907,443	\$5,907,443	03-29-2012	03-28-2017	S	WASH
\$39,146,476	\$27,405,539	09-30-2013	09-29-2018	S	HIV, MCH, NUT
\$56,702,593	\$40,665,734	09-30-2013	09-29-2018	S	TB, MCH, FP, NUT
\$138,504,880	\$87,711,602				

### USAID India

VENDOR	AWARD NUMBER	AWARD	
PRIMARY PURPOSE OF AWARD: BEHAVIOR CHANGE COMMUNICATION	AND HEALTH SYSTEMS STRENGTHENING		
FHI 360	AID-386-TO-11-00001	Contract	
PRIMARY PURPOSE OF AWARD: SERVICE DELIVERY			
Population Foundation Of India	AID-386-A-00-09-00305	Cooperative Agreement	
IPE Global	AID-386-A-14-00001	Cooperative Agreement	
Water Health India Pvt. Ltd.	AID-386-A-14-00003	Cooperative Agreement	
Impact Foundation	AID-386-A-13-00002	Cooperative Agreement	
TOTAL			

### USAID Indonesia

VENDOR	AWARD NUMBER	AWARD	
PRIMARY PURPOSE OF AWARD: OTHER			
Indonesian International Education Foundation	AID-497-C-12-00004	Contract	
PRIMARY PURPOSE OF AWARD: SERVICE DELIVERY			
Research Triangle Institute	AID-497-A-10-00003	Cooperative Agreement	
Development Alternatives Inc	AID-497-C-11-00001	Contract	
JHPIEGO Corporation	AID-497-A-11-00014	Cooperative Agreement	
TOTAL			

A\ Di				ALIGNMENT Categories	FUNDING Categories
TOTAL ESTIMATED VALUE	VALUE REMAINING (APRIL 30, 2014)				
		START	END		
\$20,381,000	\$0	10-15-2010	12-12-2014	S, G,T	MCH, FP
\$10,778,627	\$349,627	10-01-2009	09-30-2015	S, G,T	MCH, FP
\$24,885,399	\$18,772,399	05-26-2014	05-25-2018	S, G,T	MCH, FP
\$451,000	\$0	05-14-2014	05-13-2015		MCH
\$7,000,000	\$4,500,000	03-04-2013	03-03-2018	S, G,T	MCH, FP
\$63,496,026	\$23,622,026				

				ALIGNMENT Categories	FUNDING CATEGORIES	
	TOTAL ESTIMATED VALUE	VALUE REMAINING (APRIL 30, 2014)				
			START	END		
	\$19,986,100	\$11,315,299	08-08-2012	08-07-2017	S, G,T	MCH,TB, FP
	\$32,754,989	\$5,410,991	09-30-2010	02-28-2015	G	MCH,TB, FP
	\$38,696,403	\$10,127,800	03-04-2011	03-03-2016	S, G,T	MCH,TB, FP
	\$55,000,000	\$23,111,893	09-20-2011	09-19-2016	S, G,T	MCH, FP
	\$146,437,492	\$49,965,983				

### USAID Kenya

VENDOR	AWARD NUMBER	AWARD
PRIMARY PURPOSE OF AWARD: BEHAVIOR CHANGE COMMUNICATION AND HEALTH	SYSTEMS STRENGTHENING	
Intrahealth International	AID-623-A-12-00011	Cooperative Agreement
Internews Network	AID-615-A-13-00002	Cooperative Agreement
ABT Associates	AID-623-TO-11-00005	Contract
Population Services International	AID-615-A-12-00002	Cooperative Agreement
Management Sciences For Health	AID-623-LA-10-00003	Contract
IBTCI	AID-623-TO   3-0002	Contract
University of North Carolina	AID-623-LA-12-00001	Contract
PRIMARY PURPOSE OF AWARD: SERVICE DELIVERY		
Program For Appropriate Technology In Health	AID-623-A-11-00002	Cooperative Agreement
Family Health International 360	AID-623-A-11-00007	Cooperative Agreement
JHPIEGO Corporation	AID-623-A-11-00008	Cooperative Agreement
Pathfinder	AID-623-A-11-00009	Cooperative Agreement
AMREF	AID-623-A-12-00015	Cooperative Agreement
Moi Teaching and Referral Hospital	AID-615-A-12-00001	Cooperative Agreement
Centre for Health Solutions	AID-615-A-13-00006	Cooperative Agreement
Family Health International 360	AID-623-A-00-08-00013	Cooperative Agreement
PRIMARY PURPOSE OF AWARD: SUPPLY CHAIN/COMMODITIES		
Management Sciences For Health. Inc.	AID-623-LA-11-00008	Contract
Kenya Medical Supplies Agency	615-IL-003-013 and 012	FARA
TOTAL		

### USAID Liberia

VENDOR	AWARD NUMBER	AWARD	
PRIMARY PURPOSE OF AWARD: BEHAVIOR CHANGE COMMUNICATION AND HEALTH SY	STEMS STRENGTHENING		
The School For International Training	AID-669-A-00-10-00057	Cooperative Agreement	
Global Communities	669-A-00-10-00087-00	Cooperative Agreement	
PRIMARY PURPOSE OF AWARD: SERVICE DELIVERY			
JSI Research and Training Institute,Inc.	AID-669-A-00-09-00001	Cooperative Agreement	
Ministry of Health and Social Welfare	669-FARA-AII-II-0I	Fixed Amount Reimbursement	
TOTAL			

		AWARD Dates		ALIGNMENT CATEGORIES	FUNDING Categories
TOTAL ESTIMATED VALUE	VALUE REMAINING (APRIL 30, 2014)				
		START	END		
\$40,000,000	\$19,232,424	02-24-2012	02-23-2017	S	FP
\$8,000,000	\$4,521,700	01-01-2013	12-31-2016	S	MCH, FP
\$32,802,647	\$17,809,082	06-01-2011	05-31-2016	S	MAL, MCH, FP
\$36,000,000	\$4,684,709	03-21-2012	03-20-2015	S	MAL, MCH, FP
\$20,000,000	\$2,630,554	04-16-2010	04-15-2015	S	FP
\$23,000,000	\$5,660,703	08-23-2013	08-22-2018	S	FP
\$35,000,000	\$23,070,775	10-31-2012	10-30-2017	S	MAL, FP
\$142,691,684	\$36,178,712	01-01-2011	12-31-2015	S, G	MAL, MCH, FP, NUT
\$94,744,448	\$39,744,448	01-01-2011	12-31-2015	G	MCH, FP, NUT
\$99,999,921	\$26,906,389	01-01-2011	12-31-2015	G	MCH, FP, NUT
\$61,000,000	\$0	01-01-2011	10-31-2014	G	MCH, FP
\$49,985,210	\$21,830,453	03-15-2012	03-14-2017	G	MCH, FP, NUT
\$74,900,000	\$49,316,165	03-17-2012	03-16-2017	G	MCH, FP
\$40,500,000	\$34,751,623	06-27-2013	06-26-2018	S	ТВ
\$21,502,394	\$19,402,394	03-14-2008	05-31-2014	S	NUT
\$24,996,901	\$6,805,905	04-01-2011	03-31-2016	S	MAL, FP
\$55,000,000	\$0	10-27-2012	10-26-2015	S	MCH, FP
\$860,123,205	\$312,546,036				

		AWARD Dates		ALIGNMENT Categories	FUNDING Categories
TOTAL ESTIMATED VALUE	VALUE REMAINING (APRIL 30, 2014)				
		START	END		
\$13,197,190	\$5,072,880	12-31-2009	12-27-2014	Т	MCH
\$10,000,000	\$0	02-01-2010	02-01-2015	Т	WASH
\$69,512,598	\$1,823,389	11-05-2008	10-31-2014	S, G,T	MCH, FP, MAL
\$42,065,256	\$23,515,128	09-16-2011	06-30-2015	G,T	MCH, FP, MAL
\$134,775,044	\$30,411,397				

### USAID Madagascar

VENDOR	AWARD NUMBER	AWARD	
PRIMARY PURPOSE OF AWARD: OTHER			
Institut Pasteur De Madagascar	AID-687-G-13-00003	Grant	
PRIMARY PURPOSE OF AWARD: SERVICE DELIVERY			
JSI Research and Training Institute,Inc.	AID-687-A-00-11-00013	Cooperative Agreement	
Management Sciences For Health, Inc.	AID-687-C-13-00001	Contract	
PRIMARY PURPOSE OF AWARD: SUPPLY CHAIN/COMMODITIES			
Population Services International	AID-687-A-13-00001	Cooperative Agreement	
TOTAL			

### USAID Malawi

VENDOR	AWARD NUMBER	AWARD	
PRIMARY PURPOSE OF AWARD: BEHAVIOR CHANGE COMMUNICATION AND HEALTH SY	STEMS STRENGTHENING		
John Hopkins University	AID 612-A-11-00001	Cooperative Agreement	
PRIMARY PURPOSE OF AWARD: SERVICE DELIVERY			
JHPIEGO Corporation	AID-612-A-11-00003	Cooperative Agreement	
TOTAL			

### USAID Mali

VENDOR	AWARD NUMBER	AWARD	
PRIMARY PURPOSE OF AWARD: BEHAVIOR CHANGE COMMUNIC	CATION AND HEALTH SYSTEMS STRENGTHENING		
EDC	AID-688-A-00-10-00167	Cooperative Agreement	
Non Profit Organisation	AID-688-F-13-00006	Grant	
PRIMARY PURPOSE OF AWARD: SERVICE DELIVERY			
ASDAP	AID-688-F-13-00003	Grant	
CARE USA	AID-688-A-13-00003	Cooperative Agreement	
Save The Children	AID-688-A-I 3-00004	Cooperative Agreement	
TOTAL			

		AWARD Dates		ALIGNMENT Categories	FUNDING CATEGORIES
TOTAL Estimated value	VALUE REMAINING (APRIL 30, 2014)				
		START	END		
\$4,000,000	\$1,940,000	10-01-2013	09-30-2018	Т	MCH, FP, MAL
\$34,999,935	\$11,215,052	05-23-2011	05-22-2016	S	MCH, FP, MAL
\$24,767,490	\$19,268,350	08-01-2013	07-31-2018	S	MCH, FP, MAL
\$36,823,053	\$22,456,870	01-01-2013	12-31-2017	S	MCH, FP, MAL
\$100,590,478	\$54,880,272				

		AWARD Dates		ALIGNMENT CATEGORIES	FUNDING Categories
TOTAL ESTIMATED VALUE	VALUE REMAINING (APRIL 30, 2014)				
		START	END		
\$24,000,000	\$13,556,000	09-16-2011	09-15-2016	S	MAL, FP, NUT, MCH
\$65,000,000	\$46,206,704	11-08-2011	11-06-2016	S	FP, MCH, MAL, NUT, HIV
\$89,000,000	\$59,762,704				

		AWARD Dates		ALIGNMENT CATEGORIES	FUNDING Categories
TOTAL ESTIMATED VALUE	VALUE REMAINING (APRIL 30, 2014)				
		START	END		
\$30,000,000	\$8,533,502	10-01-2010	09-30-2015	S,T	
\$1,500,000	\$908,940	10-01-2013	09-30-2016	Т	HIV, FP
\$1,500,000	\$500,000	12-14-2012	12-31-2015	S, G	MCH, NUT
\$9,997,313	\$7,997,313	10-01-2013	09-30-2018	S,T	NUT
\$9,894,427	\$7,438,590	10-01-2013	10-01-2013	S, G	NUT, MCH, MAL
\$52,891,740	\$25,378,345				

### USAID Mozambique

VENDOR	AWARD NUMBER	AWARD
PRIMARY PURPOSE OF AWARD: BEHAVIOR CHANGE COMMUNICATION AND HEALTH SY	STEMS STRENGTHENING	
Population Services International	AID-656-A-00-11-00107	Cooperative Agreement
Fundacao Manhica	AID-656-F-12-00001	Grant
PRIMARY PURPOSE OF AWARD: SERVICE DELIVERY		
Pathfinder International	AID-656-A-00-10-00104	Cooperative Agreement
JHPIEGO Corporation	AID-656-A-00-11-00097	Cooperative Agreement
PRIMARY PURPOSE OF AWARD: SUPPLY CHAIN/COMMODITIES		
CMAM	AID-656-013- PILFAR-14-022	Government to Government
TOTAL		

### USAID Nepal

VENDOR	AWARD NUMBER	AWARD
PRIMARY PURPOSE OF AWARD: BEHAVIOR CHANGE COMMUNICATION AND HEALT	H SYSTEMS STRENGTHENING	
RT I International	AID-367-C-13-00001	Contract
Family Health International	AID-367-C-10-00001	Contract
John Hopkins University Centre for Communication Programs	OAA-A-12-00058	Cooperative Agreement
Save The Children	AID-367-A-11-00004	Cooperative Agreement
Ministry of Health and Population	367-IL-0182	Government to Government
PRIMARY PURPOSE OF AWARD: OTHER		
Peace Corps	367-IAA-P-00-12-00001	Inter-agency agreement
PRIMARY PURPOSE OF AWARD: SERVICE DELIVERY		
Family Health International	AID-367-A-11-00005	Cooperative Agreement
Winrock International	AID-367-C-13-00004	Contract
DfID	N/A	D2D
Nepal CRS Company Pvt Ltd	AID-367-A-10-00002	Cooperative Agreement
PRIMARY PURPOSE OF AWARD: SUPPLY CHAIN/COMMODITIES		
Lifeline Nepal	AID-367-C-13-00005	Contract
TOTAL		

		AWARD Dates		ALIGNMENT Categories	FUNDING Categories
TOTAL ESTIMATED VALUE	VALUE REMAINING (APRIL 30, 2014)				
		START	END		
\$20,557,019	\$3,082,831	09-27-2011	09-26-2014	Т	MAL, MCH, FP, NUT, HIV
\$700,000	\$400,000	09-01-2012	10-31-2014	S	MCH
\$12,697,644	\$993,727	06-15-2010	07-14-2014	S	FP, HIV
\$29,835,180	\$0	04-13-2011	03-12-2015	S	MAL, MCH, FP, HIV
\$700,000		01-1-2014	12-31-2014		MCH
\$64,489,843	\$4,476,558				

		AWARD Dates		ALIGNMENT CATEGORIES	FUNDING Categories
TOTAL ESTIMATED VALUE	VALUE REMAINING (APRIL 30, 2014)				
		START	END		
\$18,253,072	\$13,579,322	12-17-2012	12-16-2017		FP, MCH
\$9,883,369	\$2,885,604	08-06-2010	08-05-2015	Т	FP, MCH, NUT, HIV
\$5,000,000	\$0	01-01-2014	09-1-2017	S	FP
\$46,000,000	\$14,445,252	08-30-2011	08-29-2016	S, G	FP, MCH, NUT
\$8,500,000	\$0	12-01-2012	12-01-2017	S	FP, MCH
\$10,000,000	\$0	12-16-2011	09-30-2016	S	MCH, NUT
\$27,500,000	\$14,172,541	09-30-2011	09-30-2016	Т	HIV, FP
\$20,414,809	\$13,786,016	02-14-2013	02-13-2018	T, G	NUT
\$10,000,000	\$0	09-01-2014	09-30-2018	S	FP
\$5,800,000	\$1,940,000	05-01-2010	04-30-2015	S, G	FP, MCH, NUT, HIV
\$2,197,006	\$1,755,756	09-26-2013	09-25-2018		FP
\$163,548,256	\$62,564,491				

### USAID Nigeria

VENDOR	AWARD NUMBER	AWARD	
PRIMARY PURPOSE OF AWARD: SERVICE DELIVERY			
JSI Research and Training Institute, Inc.	AID-620-A-00-09-00014	Cooperative Agreement	
FHI 360	AID-620-A-00-10-00017	Cooperative Agreement	
Society For Family Health	AID-620-A-11-00001	Cooperative Agreement	
Marie Stopes International Or Ganization Nigeria	AID-620-A-14-00001	Cooperative Agreement	
ABT Associates Inc.	AID-620-LA-11-00001	Cooperative Agreement	
TOTAL			

### USAID Pakistan

VENDOR	AWARD NUMBER	AWARD	
PRIMARY PURPOSE OF AWARD: BEHAVIOR CHANGE COMMUNICATION	ON AND HEALTH SYSTEMS STRENGTHENING		
John Hopkins University	AID-391-A-14-00002	Cooperative Agreement	
John Snow International	AID-391-A-13-00002	Cooperative Agreement	
PRIMARY PURPOSE OF AWARD: SERVICE DELIVERY			
Marie Stopes Society	AID-391-A-13-00007	Cooperative Agreement	
JHPIEGO Corporation	AID-391-LA-13-00001	Cooperative Agreement	
TOTAL			

		AWARD Dates		ALIGNMENT Categories	FUNDING Categories
TOTAL ESTIMATED VALUE	VALUE REMAINING (APRIL 30, 2014)				
		START	END		
\$85,453,015	\$2,209,256	08-12-2009	08-30-2015	S,T	MCH, FP, MAL
\$79,908,667	\$28,074,845	10-15-2010	09-30-2015	G	MAL
\$57,899,979	\$18,447,739	04-05-2011	04-04-2016	Т	MCH, FP, MAL
\$9,000,000	\$8,000,000	03-04-2014	03-03-2017		FP
\$15,397,398	\$6,477,398	08-22-2011	08-21-2016	Т	MCH, FP
\$247,659,059	\$63,209,238				

		AWARD Dates		ALIGNMENT CATEGORIES	FUNDING Categories
TOTAL ESTIMATED VALUE	VALUE REMAINING (APRIL 30, 2014)				
		START	END		
\$24,500,000	\$16,500,000	04-25-2014	01-24-2019	S	MCH, FP
\$21,883,904	\$12,883,904	04-03-2013	04-03-2018	S	MCH, FP
\$72,290,485	\$53,482,467	10-02-2013	10-01-2018	S	FP
\$46,500,000	\$33,500,000	02-05-2013	09-30-2017	S	MCH
\$165,174,389	\$116,366,371				

### USAID Rwanda

VENDOR	AWARD NUMBER	AWARD
PRIMARY PURPOSE OF AWARD: BEHAVIOR CHANGE COMMUNICATION AND HEALTH S	SYSTEMS STRENGTHENING	
Society For Family Health Rwanda	AID-696-A-13-00001	Cooperative Agreement
Management Sciences For Health, Inc.	AID-GHS-I-00-07-00006	Indefinite Quantity Contract
Primary Purpose of Award: Other		
Social And Scientific Systems, Inc.	AID-696-C-00-08-00118	Contract
DAI Washington	AID-696-C-12-00003	Contract
Global Communities	AID-696-A-11-00008	Cooperative Agreement
PRIMARY PURPOSE OF AWARD: SERVICE DELIVERY		
Family Health International 360	AID-696-A-13-00005	Cooperative Agreement
Chemonics International Inc	AID-696-C-12-00001	Contract
Caritas Rwanda	AID-696-A-12-00003	Cooperative Agreement
TOTAL		

### USAID Senegal

VENDOR	AWARD NUMBER	AWARD
PRIMARY PURPOSE OF AWARD: BEHAVIOR CHANGE COMMUNICATION AND	HEALTH SYSTEMS STRENGTHENING	
ADEMAS	AID-685-A-12-00002	Cooperative Agreement
National Cooperative Business Association	AID-685-A-00-11-00002	Cooperative Agreement
Primary Purpose of Award: Service Delivery		
Intrahealth International	AID-685-A-11-00003	Cooperative Agreement
Family Health International	AID-685-A-11-00004	Cooperative Agreement
Christian Childrens Fund Inc	AID-685-A-11-00005	Cooperative Agreement
MOH/National Malaria Control Program		Government to Government
MOH/National Malaria Control Program		Government to Government
University of Cheilh Anta Diop (UCAD)		Government to Government
MOH/Direction Reproductive Health and child Survival		Government to Government
PRIMARY PURPOSE OF AWARD: SUPPLY CHAIN/COMMODITIES		
ABT Associates Inc	AID-685-A-1 I -00002	Cooperative Agreement
TOTAL		

		AWARD Dates		ALIGNMENT CATEGORIES	FUNDING Categories
TOTAL Estimated value	VALUE REMAINING (APRIL 30, 2014)				
		START	END		
\$9,383,276	\$5,647,276	10-25-2012	10-24-2017	T, G	FP, NUT, HIV, MAL, MCH, WASH
\$34,546,542	\$12,013,818	11-03-2009	11-01-2014	T, G	FP, HIV, PMI, MCH
\$7,920,662	\$1,011,866	01-07-2008	07-30-2014		FP, NUT, HIV, MAL, MCH
\$14,850,000	\$4,900,000	04-30-2012	04-30-2017		HIV, FP, MCH
\$12,295,094	\$4,295,094	07-13-2011	07-12-2016	Т	NUT
\$7,500,000	\$5,300,000	10-01-2013	09-30-2016	S	MCH, FP, HIV
\$54,999,050	\$16,964,063	02-03-2012	09-30-2016	S	FP, NUTR, HIV, MAL, MCH, WASH
\$4,655,281	\$673,614	09-12-2012	09-11-2015	S	NUT, MCH, HIV
\$146,149,905	\$50,805,732				

		AWARD Dates		ALIGNMENT Categories	FUNDING Categories
TOTAL Estimated Value	VALUE REMAINING (APRIL 30, 2014)				
		START	END		
\$22,000,000	\$8,049,000	03-01-2012	09-30-2016	S	HIV, MAL, MCH, FP, NUT
\$39,999,066	\$13,754,971	11-01-2010	09-30-2015	S	NUT
\$32,000,000	\$9,861,000	10-01-2011	09-30-2016	S, G	HIV,TB, MAL, MCH, FP, NUT
\$22,000,000	\$8,408,742	10-01-2011	09-30-2016	S	HIV,TB, MAL, FP, NUT
\$40,000,000	\$15,058,000	10-01-2011	09-30-2016	S	OPHT,TB, MAL, MCH, FP, NUT
\$410,000	\$0	06-01-2012	05-31-2014	S	MAL
\$1,531,000	\$0	04-05-2013	04-04-2014	S	MAL
\$500,000	\$0	08-08-2013	08-07-2014		
\$500,000	\$0	08-08-2013	08-07-2014		FP, MCH
¢22,000,000	¢7.415.000	10.01.2011	00 20 2017	S	
\$22,000,000	\$7,415,000	10-01-2011	09-30-2016	5	HIV, MAL, MCH, FP, NUT
\$180,940,066	\$62,546,713				

#### USAID South Sudan

VENDOR	AWARD NUMBER	AWARD
PRIMARY PURPOSE OF AWARD: OTHER		
UNOPS	AID-668-A-12-00001	Cooperative Agreement
PRIMARY PURPOSE OF AWARD: SERVICE DELIVERY		
JHPIEGO Corporation	AID-668-LA-12-00003	Other
PRIMARY PURPOSE OF AWARD: SUPPLY CHAIN/COMMODITIES		
Abt Associates Inc.	AID-668-A-13-00001	Cooperative Agreement
Family Health International	AID-GHH-I-00-07-00043	Indefinite Quantity Contract
TOTAL		

#### USAID Tanzania

	1	
AWARD NUMBER	AWARD	
AND HEALTH SYSTEMS STRENGTHENING		
AID-621-A-00-10-00020	Cooperative Agreement	
AID-621-A-13-00006	Cooperative Agreement	
621-A-00-10-00032-00	Cooperative Agreement	
AID-621-A-00-11-00011	Cooperative Agreement	
AID-621-LA-13-00001	LWA	
AID-62 I - A-00-08-00023	Cooperative Agreement	
AID-621-A-13-00002	Cooperative Agreement	
AID-621-A-13-00007	Cooperative Agreement	
621-0011.01 IL	Implementation Letter	
621-0011.01 IL	Implementation Letter	
621-0011.01 IL	Implementation Letter	
IL # 45	Implementation Letter	
	AID-621-A-00-10-00020  AID-621-A-13-00006 621-A-00-10-00032-00  AID-621-A-00-11-00011 AID-621-A-00-08-00023 AID-621-A-13-00002 AID-621-A-13-00007 621-0011.01 IL 621-0011.01 IL	AND HEALTH SYSTEMS STRENGTHENING  AID-621-A-00-10-00020 Cooperative Agreement  AID-621-A-13-00006 Cooperative Agreement  621-A-00-10-00032-00 Cooperative Agreement  AID-621-A-00-11-00011 Cooperative Agreement  AID-621-LA-13-00001 LWA  AID-621-A-00-08-00023 Cooperative Agreement  AID-621-A-13-00002 Cooperative Agreement  AID-621-A-13-00007 Cooperative Agreement  621-0011.01 IL Implementation Letter  621-0011.01 IL Implementation Letter  621-0011.01 IL Implementation Letter

		AWARD Dates		ALIGNMENT Categories	FUNDING Categories
TOTAL Estimated value	VALUE REMAINING (APRIL 30, 2014)				
		START	END		
\$66,740,106	\$23,744,556	11-14-2011	11-13-2014	G	MAL, MCH, FP,TB, WASH
\$85,000,000	\$52,522,733	06-13-2012	06-12-2017	S	FP, MCH, MAL, HIV, WASH
\$24,946,525	\$20,502,885	12-05-2012	12-04-2017	Т	FP, MCH
\$14,463,164	\$1,774,124	12-01-2009	11-30-2014	Т	FP, MCH
\$191,149,795	\$98,544,298				

		AWARD Dates		ALIGNMENT Categories	FUNDING Categories
TOTAL ESTIMATED VALUE	VALUE REMAINING (APRIL 30, 2014)				
		START	END		
\$49,999,000	\$25,262,000	05-15-2010	05-14-2015	Т	MCH, FP
\$800,000	\$0	03-15-2013	03-14-2015	Т	FP
\$49,500,000	\$16,553,825	09-12-2010	09-11-2015	Т	MAL, FP, MCH
\$23,988,103	\$14,140,601	03-01-2011	02-28-2016	G	MAL, MCH
\$42,357,285	\$23,557,285	11-01-2012	10-31-2017	S,T, G	FP
\$40,000,000	\$3,214,381	09-24-2008	05-31-2014	S,T, G	MAL, MCH
\$9,643,231	\$4,957,231	12-01-2012	11-30-2014	S	FP
\$7,000,000	\$4,681,970	07-01-2013	06-30-2017	S, G	FP, MCH
\$6,554,545	\$0	03-23-2005	09-30-2014	S,T	MAL, FP, MCH
\$4,612,835	\$0	03-23-2005	09-30-2014	S,T	MAL, FP, MCH
\$3,197,466	\$0	03-23-2005	09-30-2014	S,T	MAL, FP, MCH
\$2,000,000	\$0	02-17-2012	09-30-2014		MAL
\$239,652,465	\$92,367,293				

#### USAID Uganda

VENDOR	AWARD NUMBER	AWARD	
PRIMARY PURPOSE OF AWARD: BEHAVIOR CHANGE COMMUNICATION AND	HEALTH SYSTEMS STRENGTHENING		
FHI 360	AID-617-A-13-00003	Cooperative Agreement	
PATH	AID-617-A-14-00004	Cooperative Agreement	
PRIMARY PURPOSE OF AWARD: OTHER			
Qed Group, Llc,The	AID-617-C-13-00007	Contract	
Cardno Emerging Markets USA, Ltd	AID-617-A-10-00003	Cooperative Agreement	
PRIMARY PURPOSE OF AWARD: SERVICE DELIVERY			
Hospice Africa Uganda	AID-617-A-00-05-00010	Cooperative Agreement	
Management Sciences For Health, Inc.	AID-623-A-13-00003	Cooperative Agreement	
Marie Stopes Uganda	AID-617-A-10-00004	Cooperative Agreement	
Plan USA	AID-617-A-12-00005	Cooperative Agreement	
PRIMARY PURPOSE OF AWARD: SUPPLY CHAIN/COMMODITIES			
Reco Industries Ltd	AID-617-A-12-00004	Cooperative Agreement	
Management Sciences For Health	AID-617-A-09-00003	Cooperative Agreement	
ABT Associates	AID-617-C-12-00004	Direct Award	
TOTAL			

		AWARD Dates		ALIGNMENT CATEGORIES	FUNDING Categories
TOTAL ESTIMATED VALUE	VALUE REMAINING (APRIL 30, 2014)				
		START	END		
\$49,997,475	\$44,049,255	06-21-2013	06-20-2018	S	MCH , FP, NUT, MAL, HIV
\$19,980,735	\$16,382,265	06-01-2014	05-31-2019		MCH , FP, NUT, MAL, HIV
\$15,664,617	\$9,293,083	06-24-2013	06-23-2018		MCH ,FP, NUT, MAL, HIV, Basic Education
\$54,990,018	\$20,879,398	04-01-2010	04-01-2016		MCH , FP, NUT, MAL, HIV
\$12,000,000	\$923,000	09-30-2008	09-30-2015	T, G	HIV
\$12,275,135	\$8,842,170	01-02-2013	12-31-2017	S,T	TB, HIV
\$9,990,908	\$316,682	05-21-2010	05-20-2015	S, G	FP
\$50,000,000	\$28,926,318	08-01-2012	08-01-2017	S	MCH , FP, NUT, MAL, HIV
\$22,000,000	\$15,725,834	08-07-2012	08-06-2017	S	NUT, HIV
\$37,832,647	\$9,846,735	07-17-2009	10-31-2014	3	MCH , FP, NUT, MAL, HIV
\$63,986,755	\$28,946,939	06-26-2012	06-23-2017	S, G	MAL
\$348,718,290	\$184,131,679				

#### USAID Yemen

VENDOR	AWARD NUMBER	AWARD	
PRIMARY PURPOSE OF AWARD: BEHAVIOR CHANGE COMMUNICATION AND HEALTH	SYSTEMS STRENGTHENING		
JHPIEGO Corporation	AID-279-LA-14-00006	Associate Award	
PRIMARY PURPOSE OF AWARD: OTHER			
International Business And Technical Consultants	AID-RAN-I-00-09-00016	Indefinite Quantity Contract	
TOTAL			

#### USAID Zambia

LAMDIA			
VENDOR	AWARD NUMBER	AWARD	
PRIMARY PURPOSE OF AWARD: BEHAVIOR CHANGE COMMUNICATION AND HEALTH SYS	STEMS STRENGTHENING		
Abt Associates Inc	AID-GHS-I-00-07-00003	Indefinite Quantity Contract	
Chemonics International Inc	AID-GHS-I-00-07-00004	Indefinite Quantity Contract	
Population Services International	AID-GHH-I-00-07-00062	Indefinite Quantity Contract	
TOTAL			

		AWARD Dates		ALIGNMENT Categories	FUNDING Categories
TOTAL Estimated value	VALUE REMAINING (APRIL 30, 2014)				
		START	END		
\$23,500,000	\$16,648,238	03-01-2014	02-28-2019	S,T	MCH, FP
\$11,865,280	\$1,533,111	05-01-2010	09-30-2014		MCH, FP
\$35,365,280	\$18,181,349				

		AWARD Dates		ALIGNMENT CATEGORIES	FUNDING CATEGORIES
TOTAL Estimated value	VALUE REMAINING (APRIL 30, 2014)				
		START	END		
\$88,092,613	\$3,458,164	06-15-2010	12-13-2014	S,T	MCH, FP, MAL, NUT, HIV
\$43,337,946	\$140,265	07-08-2010	12-13-2014	Т	MCH, FP, MAL, NUT, HIV
\$65,454,770	\$1,478,225	08-01-2009	09-30-2014	Т	MCH, FP, MAL, NUT, HIV
\$196,885,329	\$5,076,654				

#### USAID Bureau for Global Health

VENDOR	AWARD NUMBER	AWARD
RIMARY PURPOSE OF AWARD: BEHAVIOR CHANGE COMMUNICATION AND HEALTH	SYSTEMS STRENGTHENING	
ohns Hopkins University	OAA-A-12-00058	Cooperative Agreement
nternational Center for Research on Women	OAA-A-10-00071	Cooperative Agreement
Population Council, Inc.	AID-OAA-E-10-00002	Cooperative Agreement
	OAA-A-10-00040	Cooperative Agreement
ABT Associates, Inc.	OAA-A-12-00080	Cooperative Agreement
University of North Carolina	GHA-A-00-08-00003	Cooperative Agreement
CF MACRO, INC	OAA-C-13-00095	Contract
utures Group International, LLC	OAA-A-10-00067	Cooperative Agreement
Population Reference Bureau, Inc.	OAA-A-10-00009	Cooperative Agreement
ohns Hopkins University	OAA-A-13-00068	Cooperative Agreement
J.S. Bureau of the Census	GHA-T-00-08-00002	Interagency Agreement
Primary Purpose of Award: Other		
Woodrow Wilson Center	OAA-A-10-00010	Cooperative Agreement
Georgetown University School of Continuing Studies	OAA-A-10-00073	Cooperative Agreement
RIMARY PURPOSE OF AWARD: SERVICE DELIVERY		
World Health Organization (WHO)	GHA-G-00-09-00003	Grant
Georgetown University School of Continuing Studies	OAA-A-13-00083	Cooperative Agreement
Population Council, Inc.	OAA-A-13-00087	Cooperative Agreement
Georgetown University School of Continuing Studies	OAA-A-10-00066	Cooperative Agreement
ntrahealth International, Inc.	GPO-A-00-09-00006	Cooperative Agreement
Marie Stopes Health Clinic	OAA-A-10-00059	Cooperative Agreement
Population Services International	OAA-A-10-00030	Cooperative Agreement
ABT Associates, Inc.	GPO-A-00-09-00007	Cooperative Agreement
Management Sciences for Health, Inc.	OAA-A-11-00015	Cooperative Agreement
Pathfinder International	OAA-A-11-00024	Cooperative Agreement
SI Research and Training Institute, Inc.	OAA-A-12-00047	Cooperative Agreement
United Nations Children's Fund (UNICEF)	GHA-G-00-07-00007	Grant
PATH	OAA-A-12-00057	Task Order
nternational Federation of Red Cross and Red Crescent Society	GHA-G-00-08-00006	Grant
NGENDERHEALTH, INC.	OAA-A-14-00013	Cooperative Agreement
World Health Organization (WHO)	AAG-G-00-97-00019	Grant
United Nations Children's Fund (UNICEF)	AAG-G-00-97-00021	Grant
World Vision, Inc	OAA-A-12-00031	Cooperative Agreement
HPIEGO Corporation	GHS-A-00-08-00002	Cooperative Agreement

		AWARD Dates		ALIGNMENT CATEGORIES	FUNDING Categories
TOTAL ESTIMATED VALUE	VALUE REMAINING (APRIL 30, 2014)				
		START	END		
\$98,999,944	\$75,892,594	09-26-2012	09-25-2017	S,T, G	FP, MAL, MCH
\$3,792,924	\$1,382,924	09-30-2010	09-29-2015	S, 1, C	FP FP
\$5,000,000	\$745,000	09-30-2010	09-29-2015	S	FP
\$100,000,000	\$63,452,757	09-30-2010	09-29-2015	S,T, G	MCH
\$199,702,730	\$151,723,708	09-30-2012	09-29-2017	S,T	TB, MAL, AI, NTD, MCH, FP, NUT
\$181,000,000	\$10,254,131	08-15-2008	08-14-2014	S, G	TB, MAL, AI, NTD, MCH, FP, NUT
\$25,000,000	\$21,290,667	09-09-2013	09-08-2018	S,T	TB, MAL, AI, NTD, MCH, FP, NUT
\$249,995,938	\$155,007,694	09-30-2010	09-29-2015	S,T, G	AI, MCH, FP
\$19,400,000	\$2,592,998	08-31-2010	08-30-2015	Т	FP
\$40,000,000	\$34,900,000	09-11-2013	09-10-2018	Т	FP
\$54,800,000	\$18,135,232	03-31-2008	09-30-2016	S,T	MCH, FP
\$5,277,035	\$2,133,035	09-27-2010	09-26-2015	Т	FP
\$5,497,108	\$702,927	09-30-2010	09-29-2015	Т	FP
\$425,000,000	\$99,557,907	09-11-2009	09-30-2016	S,T	TB, MAL, AI, NTD, MCH, FP, NUT, HIV
\$19,794,023	\$15,814,023	10-01-2013	09-30-2018	Т	FP
\$69,427,198	\$64,251,198	10-01-2013	09-30-2018	S,T	FP
\$5,527,906	\$1,587,906	09-30-2010	09-29-2015	Т	FP
\$300,000,000	\$249,891,148	09-30-2009	09-29-2015	S,T, G	FP
\$43,714,980	\$4,089,163	09-30-2010	09-29-2015	Т	FP
\$39,877,031	\$7,463,011	09-30-2010	09-29-2015	Т	FP
\$94,999,702	\$8,973,921	09-30-2009	09-29-2014	S,T, G	TB, MAL, AI, NTD, MCH, FP, NUT
\$198,935,961	\$128,294,245	09-25-2011	09-24-2016	S,T, G	FP
\$230,000,000	\$184,444,464	09-30-2011	09-29-2016	S,T, G	FP
\$210,494,494	\$187,025,654	10-1-2012	09-30-2017	S,T, G	FP
\$300,000,000	\$184,392,383	09-28-2007	09-29-2015	S,T	MCH, NUT
\$49,834,507	\$34,357,010	09-30-2012	09-29-2017	S,T, G	MAL
\$43,683,000	\$35,398,000	09-30-2008	09-30-2018	S,T	MAL
\$74,490,086	\$70,586,414	12-12-2013	12-11-2018	T,G	MCH, FP
\$436,394,601	\$263,712,376	09-30-1996	09-30-2022	S,T	MCH
\$250,000,000	\$114,757,865	09-30-1997	09-30-2022	S,T	MCH
\$38,000,000	\$23,975,000	09-30-2012	09-29-2017	S,T, G	MCH
\$600,000,000	\$297,613,408	09-30-2008	09-29-2014	S,T, G	MCH, FP

### USAID Bureau for Global Health

VENDOR	AWARD NUMBER	AWARD	
JHPIEGO Corporation	OAA-A-14-00028	Cooperative Agreement	
GAIN	GHA-G-00-06-00002	Grant	
JSI Research and Training Institute, Inc.	OAA-A-11-00031	Cooperative Agreement	
FHI 360	OAA-A-12-00005	Cooperative Agreement	
Johns Hopkins University	GHS-A-00-09-00004	Cooperative Agreement	
JHPIEGO Corporation	OAA-A-11-00050	Cooperative Agreement	
University Research Co, LLC	GHS-A-00-09-00015	Cooperative Agreement	
University Research Co, LLC	OAA-A-12-00101	Cooperative Agreement	
PRIMARY PURPOSE OF AWARD: SUPPLY CHAIN/COMMODITIES			
	Various	Contract	
John Snow, Inc.	OAA-TO-10-00064	Contract	
FHI 360	OAA-A-10-00060	Cooperative Agreement	
WOMANCARE Global International	OAA-A-13-00088	Cooperative Agreement	
Population Council, Inc.	OAA-A-13-00075	Cooperative Agreement	
Eastern Virginia Medical School	OAA-A-10-00068	Cooperative Agreement	
International Partnership for Microbicides, Inc.	OAA-A-11-00029	Cooperative Agreement	
Eastern Virginia Medical School	OAA-A-11-00064	Cooperative Agreement	
Population Council, Inc.	GPO-A-00-04-00019	Cooperative Agreement	
ENGENDERHEALTH, Inc.	GPO-A-00-08-00007	Cooperative Agreement	
John Snow, Inc.	OAA-TO-11-00012	Task Order	
ABT Associates, Inc.	GHN-I-00-09-00013	Multi-Award IQC	
RTI	GHN-I-00-09-00012	Multi-Award IQC	
ABT Associates, Inc.	OAA-TO-11-00039	Task Order	
Johns Hopkins University	GHS-A-00-09-00014	Cooperative Agreement	
PATH	OAA-A-11-00051	Cooperative Agreement	
United States Pharmacopeia	GHS-A-00-09-00003	Cooperative Agreement	
Management Sciences for Health, Inc.	OAA-A-11-00021	Cooperative Agreement	
TOTAL:			

		AWARD Dates		ALIGNMENT CATEGORIES	FUNDING Categories
TOTAL Estimated value	VALUE REMAINING (APRIL 30, 2014)				
		START	END		
\$500,000,000	\$485,085,000	03-17-2014	03-16-2019	S,T, G	FP, NUT, MAL, MCH
\$35,000,000	\$12,140,962	09-29-2006	09-29-2015	S,T	NUT
\$199,524,645	\$168,441,893	10-01-2011	09-30-2016	S,T, G	NUT
\$203,167,189	\$141,501,619	02-08-2012	02-07-2017	S,T, G	NUT
\$17,000,000	\$2,100,932	09-30-2009	09-30-2014	S,T	MCH
\$24,999,917	\$15,467,948	10-01-2011	09-30-2016	S,T	MCH
\$47,999,457	\$12,466,137	09-30-2013	09-30-2014	S,T	TB, MAL, AI, NTD MCH, FP, NUT
\$184,984,030	\$125,937,781	09-30-2012	09-29-2017	S,T, G	TB, MAL, AI, NTD MCH, FP, NUT
\$654,915,295	\$197,697,951	09-30-1990	09-29-2018	S	FP
\$150,000,000	\$3,080,893	09-30-2010	09-29-2014	S	FP
\$3,098,356	\$1,608,356	09-30-2010	09-29-2015	T	FP
\$21,275,062	\$20,275,062	10-01-2013	09-30-2018	T	FP
\$20,454,317	\$17,254,317	10-01-2013	09-30-2018	T	FP
\$4,999,876	\$1,988,626	09-30-2010	09-29-2015	T	FP, HIV
\$2,000,000	\$685,000	09-30-2011	09-29-2016	T	FP, HIV
\$2,000,000	\$678,750	09-30-2011	09-29-2016	T	FP
\$137,250,000	\$1,915,000	07-01-2004	06-30-2015	T	FP
\$240,000,000	\$190,333,630	09-24-2008	09-23-2014	S,T, G	FP
\$976,766,481	\$241,601,326	03-28-2011	09-30-2015	S, 1, C	MAL
\$188,869,333	\$1,318,429	08-11-2011	08-10-2015	G	MAL
\$106,403,641	\$6,649,095	09-30-2009	09-29-2014	G	MAL
\$188,869,333	\$1,318,429	08-11-2011	08-10-2015	G	MAL
\$100,000,000	\$69,858,000	09-30-2009	09-29-2014	S,T, G	MCH
\$24,410,411 \$110,000,000	\$14,241,661 \$62,416,135	10-01-2011 09-18-2009	09-30-2016	S,T S,T, G	FP, MCH, NUT TB, MAL, AI, NTE MCH, NUT
\$197,926,458	\$83,368,915	09-23-2011	09-22-2016	S,T,G	TB, MAL, AI, NTC
\$8,760,552,969	\$4,393,830,610				

# REFERENCES

- <sup>1</sup> Glass R, Guttmacher AE, Black RE. Ending Preventable Child Death in a Generation. *JAMA*. 2012; 308(2): 141-142.
- Bustreo F, Say L, Koblinsky M, Pullum TW, Temmerman M, Pablos-Méndez A. Ending preventable maternal deaths: the time is now. *The Lancet Global Health* 2013. http://dx.doi.org/10.1016/S2214-109X(13)70059-7 (accessed June 10, 2014).
- WHO. Global Health Expenditures Database. World Health Organization, 2014. http://www.who.int/health-accounts/ghed/en/ (accessed June 10, 2014).
- <sup>™</sup> Vandelaer J et al. Reaching Every District (RED) approach: a way to improve immunization performance. WHO Bulletin. Mar 2008; 86(3): A–B.
- V Randive B et al. India's Conditional Cash Transfer Programme (the JSY) to Promote Institutional Birth: Is There an Association between Institutional Birth Proportion and Maternal Mortality? PLoS One 2013; 8(6): e67452. http:// www.ncbi.nlm.nih.gov/pmc/articles/ PMC3694862/ (accessed June 10, 2014).
- vi UNICEF, WHO, The World Bank, United Nations Population Division.. Levels and trends in child mortality report 2013. New York: UNICEF, 2013.
- vii WHO. Global Health Observatory Data Repository. World Health Organization, 2013. http://apps.who.int/ghodata (accessed June 10, 2014).
- viii March of Dimes, PMNCH, Save the Children, WHO. Born Too Soon: The Global Action Report on Preterm Birth. Geneva: World Health Organization, 2012.

- i× Lee ACC, Katz J, Blencowe H, et al. Born too small: national and regional estimates of term and preterm small-for-gestational-age in 138 low-income and middle-income countries in 2010. Lancet Global Health 2010; 1(1): e26-e36.
- \*Wall SN, Lee AC, Niermeyer S, et al. Neonatal resuscitation in low-resource settings: what, who, and how to overcome challenges to scale up? *International Journal of Gynecology & Obstetrics* 2009; 107 Suppl 1: S47–62, S3–4.
- xi WHO. Global Health Observatory Data Repository. World Health Organization, 2013. http://www.who. int/gho/child\_health/en/index.html (accessed June 10, 2014).
- xii Every Newborn Action Plan, 2014.
- wiii WHO Recommendations on Postnatal Care of the Mother and Newborn. 2013. http://apps.who. int/iris/bitstream/10665/97603/ 1/9789241506649\_eng.pdf
- xiv Every Newborn Action Plan, 2014.
- \*\* UNICEF. State of the World's Children 2013. Geneva: UNICEF, 2013. http://www.unicef.org/sowc2013/ (accessed June 10, 2014).
- wi Bhutta et al. Can available interventions end preventable deaths in mothers, newborn babies, and stillbirths, and at what cost? *The Lancet*, Early Online Publication, 20 May 2014, doi:10.1016/S0140-6736(14)60792-3.
- xvii Bhutta et al., for The Lancet Newborn Interventions Review Group, The Lancet Every Newborn Study Group, "Can available interventions

- end preventable deaths in mothers, newborn babies, and stillbirths, and at what cost?", The Lancet, Early Online Publication, 20 May 2014, doi:10.1016/S0140-6736(14)60792-3.
- viii UNAIDS. Global Report: UNAIDS report on the global AIDS epidemic 2013. Geneva: UNAIDS, 2013. http://www.unaids.org/en/media/unaids/contentassets/documents/epidemiology/2013/gr2013/unaids\_global\_report\_2013\_en.pdf (accessed lune 10, 2014).
- xix Special analysis detailed in The Lancet Every Newborn Series.
- \*\* Bhutta et al., for The Lancet Newborn Interventions Review Group, The Lancet Every Newborn Study Group, "Can available interventions end preventable deaths in mothers, newborn babies, and stillbirths, and at what cost?", The Lancet, Early Online Publication, 20 May 2014, doi:10.1016/S0140-6736(14)60792-3.
- wi Blencowe H, Cousens S, Oestergaard M, Chou D, Moller AB, Narwal R, Adler A, Garcia CV, Rohde S, Say L, Lawn JE. National, regional and worldwide estimates of preterm birth rates in the year 2010 with time trends since 1990 for selected countries: a systematic analysis and implications. *The Lancet* June 9 2012; 379(9832): 2162–72.
- xxii USAID analysis, 2014.
- Requejo JH, Bryce J, Victora C, Deixel A. Accountability for maternal, newborn and child survival: The 2013 Update. Geneva: World Health Organization; 2013.

- voiv United Nations, Population Division. The World Population Prospects the 2012 revision. New York, 2013. http://apps.who.int/immunization\_monitoring/data/gs\_gloprofile.pdf?ua=1 (accessed June 10, 2014).
- \*\*\* GAVI 2012 Estimate: http://www.gavialliance.org/results/goal-level-indicators/health-systems-goal-indicators/
- vaccine\_action\_plan/en/

  vaccine\_action\_plan/en/

  vaccine\_action\_plan/en/

  vaccine\_action\_plan/en/
- who.int/immunization\_monitoring/ Global\_Immunization\_Data\_ v2.pdf?ua=1 (accessed June 10, 2014).
- position paper: Weekly Epidemiological Record 2012; 87(14): 129-144. http://www.who.int/wer/2012/wer8714.pdf (accessed June 10, 2014).
- Rotavirus vaccines: WHO position paper. Weekly Epidemiological Record 2013; 88(5): 49-64. http://www.who.int/wer/2013/wer8805.pdf (accessed June 10, 2014).
- <sup>∞∞</sup> Countdown to 2015 report
- <sup>2004</sup> Bhutta ZA, Das JK, Walker N, et al. Interventions to address deaths from childhood pneumonia and diarrhea equitably: what works and at what cost? *Lancet* 2013; 381:1417-29.
- xxxiii Integrated Global Action Plan for Pneumonia and Diarrhea (GAPP-D). http://www.who.int/woman\_child\_ accountability/news/gappd\_2013/en/

- www.everywomaneverychild.org/ resources/un-commission-on-life-savingcommodities/recommendations
- Black RE, Victora CG, Walker SP, Bhutta ZA, Christian P, de Onis M, Ezzati M, et al. Maternal and Child Nutrition Study Group. Maternal and child undernutrition and overweight in low-income and middle-income countries. *Lancet* 2013, 382(9890), 427–451.
- World Health Organization, The World Bank. Levels and trends in child malnutrition. Joint child malnutrition estimates. 2012; New York, NY: United Nations International Children's Fund; Geneva: World Health Organization; Washington, DC: World Bank.
- MF, Walker N, Horton S, et al. Maternal and Child Nutrition Study Group. Evidence-based interventions for improvement of maternal and child nutrition: what can be done and at what cost? *Lancet* 2013, 382(9890), 452–477.
- World Health Organization, The World Bank. Levels and trends in child malnutrition. Joint child malnutrition estimates. New York, NY: United Nations International Children's Fund; Geneva: World Health Organization; Washington, DC: World Bank, 2012.
- World Health Organization, World Food Programme, United Nations Children's Fund. Preventing and controlling micronutrient deficiencies in populations affected by an emergency. Geneva: World Health Organization, 2007.

- Black RE, Victora CG, Walker SP, Bhutta ZA, Christian P, de Onis M, Ezzati M, et al. Maternal and Child Nutrition Study Group. Maternal and child undernutrition and overweight in low-income and middle-income countries. *Lancet*, 382 (9890), 427–451.
- <sup>№</sup> Brabin BJ, Hakimi M, Pelletier D. An analysis of anemia and pregnancy-related maternal mortality. *The Journal of Nutrition* 2013,131(2), 6045–6155.
- xii Grantham-McGregor S, Ani, C. A review of studies on the effect of iron deficiency on cognitive development in children. *The Journal of Nutrition* 2001, 131(2S-2), 649S–666S.
- Wiii Black RE, Victora CG, Walker SP, Bhutta ZA, Christian P, de Onis M, Ezzati M, et al. Maternal and Child Nutrition Study Group. Maternal and child undernutrition and overweight in low-income and middle-income countries. *Lancet* 2013, 382(9890), 427–451.
- xiiii United Nations Children's Fund. The State of the World's Children, 1998: Focus on Nutrition. http://www.unicef. org/sowc98/ (accessed December 2013)
- xiiv Black RE, Allen LH, Bhutta ZA, Caulfield LE, de Onis M, Ezzati M, et al. Maternal and Child Undernutrition Study Group. Maternal and child undernutrition: global and regional exposures and health consequences. Lancet 2013; 371 (9608): 243–260.

- <sup>xlv</sup> Guerra S, Sartini C, Mendez M, Morales E, Guxens M, Basterrechea M, Sunyer J. Maternal prepregnancy obesity is an independent risk factor for frequent wheezing in infants by age 14 months. *Paediatric Perinatal Epidemiology* 2013, 27(1), 100–108.
- whi Daniels, MC, Adair LS. Growth in young Filipino children predicts schooling trajectories through high school. *The Journal of Nutrition* 2004, 134(6), 1439–1446.
- vivi Victora CG, Adair L, Fall C, Hallal PC, Martorell R, Richter L. Maternal and Child Undernutrition Study Group. Maternal and child undernutrition: consequences for adult health and human capital. *Lancet* 2008, 371 (9609), 340–357.
- xivii Lartey, A. Maternal and child nutrition in Sub-Saharan Africa: challenges and interventions. *The Proceedings of the Nutrition Society* 2008, 67(1): 105–108.
- xlix Coleman I. Women and the global economy. Yale Journal of International Affairs 2011, 6(1), 25–31.
- <sup>1</sup> Black RE, Victora CG, Walker SP, Bhutta ZA, Christian P, de Onis M, Ezzati M, et al. Maternal and Child Nutrition Study Group. Maternal and child undernutrition and overweight in low-income and middle-income countries. *Lancet* 2013, 382(9890), 427–451.
- <sup>II</sup> Bhutta ZA, Das JK, Rizvi A, Gaffey MF, Walker N, Horton S, et al. Maternal and Child Nutrition Study Group. Evidence-based interventions for improvement of maternal and child nutrition: what can be done and at what cost? *Lancet* 2013, 382(9890), 452–477.
- Trends in Maternal Mortality: 1990–2013, WHO 2014.

- Stanton ME, Brandes N. A New perspective on Maternal III-health and Its Consequences. *Journal of Health, Population and Nutrition*, 2012: 30(2).
- iv Say, et al. Global causes of maternal death: a WHO systematic analysis. The *Lancet*, May 6, 2014.
- <sup>IV</sup> As an example of pregnancy-related health risk, pregnancies may end in induced abortion, miscarriage, or stillbirth. One study of 165,000 pregnancies in Bangladesh found that pregnancies that end in any of these three outcomes are associated with a significant increased risk of maternal death. See Rahman, M., DaVanzo, I., and Razzague, A. (2010) The role of pregnancy outcomes in maternal mortality rates in two areas of Matlab, Bangladesh. International Perspectives on Sexual and Reproductive Health 36, 170-177. As a second example, a study of DHS datasets from 47 countries on the number of children per woman (parity) and child mortality, found a "statistically significant association between high parity and child mortality." "Children of high completed fertility mothers have a statistically significant increased risk of death compared to children of low completed fertility mothers at every birth order even after controlling for available confounders."The authors concluded, "With each unit increase in the birth order, a larger proportion of births at the population level belongs to mothers with these adverse characteristics correlated with high fertility. Hence it appears as if mortality rates go up with increasing parity, but not for physiological reasons." Kozuki, N., et. al., (2013) Residual confounding explains the association between high parity and child mortality. BMC Public

Health 13 (Suppl 3): S5.

- Wi Stenberg K, et al. Advancing social and economic development by investing in women's and children's health: a new global investment framework, *The Lancet* 2014: 383: 1333–1354.
- A. Maternal deaths averted by contraceptive use: an analysis of 172 countries. *The Lancet* 2012; 380: 111–125.
- Wiii The recommendation for spacing births from the WHO birth spacing technical consultation is: "After a live birth, the recommended interval before attempting the next pregnancy is at least 24 months in order to reduce the risk of adverse maternal. perinatal and infant outcomes." A birthto-pregnancy interval of 24 months is the approximate equivalent of 33 months between births (adding nine months for gestation), or almost three years between births (a three year birth-to-birth interval). The USAID Demographic and Health Surveys gather data on birth-to-birth intervals. Many researchers design their studies to gather birth-to-pregnancy data. This technical brief uses these terms as they are reported in the studies themselves. Report of a WHO Technical Consultation on Birth Spacing, Geneva, Switzerland, 13-15 June, 2005.
- lix Demographic Impact Analysis Using the Lives Saved Tool, Neff Walker et al., Johns Hopkins Bloomberg School of Public health, 2014. Rutstein, S., Winter R. The effects of fertility behavior on child survival and child nutritional status: evidence from the demographic and health surveys, 2006 to 2012. DHS Analytical Studies, No. 37; Cleland, J. et. al. (2012) Contraception and health, The Lancet 380, 149-156; Stover, J., Ross J. (2010) How increased contraceptive use

has reduced maternal mortality. *Maternal Child Health* J 2014; 14: 687–695.

- <sup>k</sup> Cleland J. et al. (2012) Contraception and health. *The Lancet* 380, 149–156; and Conde-Agudelo, A., et. al., (2006) Birth spacing and risk of adverse perinatal outcomes: a meta-analysis. *JAMA* 295, 1809–1823.
- ki Rutstein S. Further evidence of the effects of preceding birth intervals on neonatal, infant, and under-five years mortality and nutritional status in developing countries: evidence from the Demographic and Health Surveys, DHS Working Paper No. 41, 2008.
- hii Fotso J, Cleland J, Mberu B, Mutua M, Elungata P. Birth spacing and child mortality: an analysis of prospective data from the Nairobi urban health and demographic surveillance system, *J Biosoc Sci* 2013; 45: 779–798.
- pregnancy spacing on infant and child mortality in Matlab, Bangladesh: how they vary by the type of pregnancy outcome that began the interval, *Population Studies: A Journal of Demography* 2008; 62: 131–154.
- kiv Ross J, Winfrey W. Contraceptive use, intention to use, and unmet need during the extended postpartum period. *International Family Planning Perspectives* 2001; 27(1).
- Rutstein S, Winter R. (2014) The effects of fertility behavior on child survival and child nutritional status: evidence from the demographic and health surveys, 2006 to 2012. DHS Analytical Studies 2014; 37.

- wi Rutstein S. (2008) Further evidence of the effects of preceding birth intervals on neonatal, infant, and underfive years mortality and nutritional status in developing countries: evidence from the Demographic and Health Surveys, DHS Working Paper No. 41, Table 3: under-five mortality rates by duration of preceding birth-to-conception interval, for 43 countries.
- wii You D, Anthony D. Generation 2025 and beyond: the critical importance of understanding demographic trends for children of the 21st century, *UNICEF Occasional Papers* No. 1, 2012.
- USAID's High Impact Practices in Family Planning, visit: http://www.fphighimpactpractices.org
- bix The behavior change enabler: a template for accelerating the impact of behavior change in USAID-supported MCH programs in 24 priority countries, USAID, 2014. In press.
- World Health Organization (WHO), The United Nations Children's Fund (UNICEF). Ending Preventable Child Deaths from Pneumonia and Diarrhoea by 2025:The Integrated Global Action Plan for the Prevention and Control of Pneumonia and Diarrhoea (GAPPD). Geneva, Switzerland:World Health Organization, 2013. http://www.who.int/maternal\_child\_adolescent/documents/global\_action\_plan\_pneumonia\_diarrhoea/en/
- higgs ES, Goldberg AB, Labrique AB, Cook SH, Schmid C, Cole CF, Obregon RA. Understanding the Role of mHealth and Social/Transmedia for Behavior Change Interventions to Enhance Child Survival and Development in Low-and Middle-

- Income Countries: An Evidence Review. Journal of Health Communication International Perspectives 2014. In Press.
- bodi Jamison DT, et al. Disease Control Priorities in Developing Countries. 2nd Edition. World Bank, Washington, DC. Cited in UNICEF. (2012). Pneumonia and diarrhoea: Tackling the deadliest diseases for the world's poorest children. http://www.childinfo.org/files/Pneumonia\_Diarrhoea\_2012.pdf
- handwashing with soap on diarrhea risk in community: a systematic review. The Lancet 2003; 3: 275–281. http://www.sciencedirect.com/science/article/pii/S1473309903006066
- handwashing on child health: a randomized controlled trial. The Lancet Jul. 16–22 2005; 366(9481): 225–33. http://www.ncbi.nlm.nih.gov/pubmed/16023513
- box Curtis V et al. Planned, motivated and habitual hygiene behavior: an eleven country review. Health Education Research 24(4): 655–73. doi: 10.1093/her/cyp002. Epub Mar. 13, 2009. http://www.sswm.info/sites/default/files/reference\_attachments/CURTIS%20et%20al%202009%20 Planned,%20motivated,%20habitual%20 hygiene.pdf
- bowi Stanton BF and Clemens JD. An educational intervention for altering water-sanitation behaviors to reduce childhood diarrhea in urban Bangladesh. II. A randomized trial to assess the impact of the intervention on hygienic behavior and rates of diarrhea.

  Am J Epidemiol Feb. 1987; 125(2): 292–301. http://aje.oxfordjournals.org/content/125/2/292.abstract

hygiene practices: a comparison of questionnaires with direct observations in rural Zaïre. *Trop Med Int Health* Nov. 1997; 2(11): 1015–21. http://onlinelibrary.wiley.com/doi/10.1046/j.1365-3156.1997.d01-180.x/pdf

bovviii Biran A. et al. Comparing the performance of indicators of handwashing practices in rural Indian households. *Trop Med Int Health* 2008; 13(2): 278–85. http://www.ncbi.nlm.nih.gov/pubmed/18304276

book Danquah LO. Measuring hand washing behaviour: methodological and validity issues: paper presented at the South Asia Hygiene Practitioners Workshop; Dhaka, Bangladesh; February 1–4, 2010. http://www.wsscc.org/sites/default/files/publications/4\_danquah\_measuring\_handwashing\_behaviour\_bangladesh\_2010.pdf

the gap between hand washing knowledge and practices in Bangladesh: a cross-sectional comparative study. BMC Public Health 2013: 13:89. http://www.biomedcentral.com/1471-2458/13/89

bood Biran A, Tabyshalieva A, Salmorbekova Z. Formative research for hygiene promotion in Kyrgyzstan. Health Policy Plan 2005; 20(4): 213–22. http://heapol.oxfordjournals.org/ content/20/4/213.long

Luby SP, Halder AK, Tronchet C, Akhter S, Bhuiya A, Johnston RB. Household characteristics associated with HWS in rural Bangladesh. Am J Trop Med Hyg 2009; 81 (5): 882–887. http:// www.aitmh.org/content/81/5/882.long Undernutrition and Overweight in Low and Middle Income Countries. *The Lancet* June 6, 2013. http://dx.doi.org/10.1016/S0140-6736(13)60937-X

boosiv Lutter C et al. Undernutrition, Poor Feeding Practices, and Low Coverage of Key Nutrition Interventions. *Pediatrics* 2011; 128(6): e1418-e1427. http://pediatrics.aappublications.org/content/128/6/e1418.full.

Behaviors: Evidence from Two Decades of Intervention Research. Nov. I, 1999. LINKAGES Project. http://www.linkagesproject.org/media/publications/Technical%20Reports/ImprovBFBehav.pdf

Lutter C et al. Key principles to improve programmes and interventions in complementary feeding. *Maternal and Child Nutrition* 2013, 9(Suppl. 2): 101–115. http://onlinelibrary.wiley.com/doi/10.1111/mcn.12087/pdf

interventions for improvement of maternal and child nutrition: What can be done and at what cost? *The Lancet* 2013; 382 (9890): 452-477. http://www.thelancet.com/journals/lancet/article/PIIS0140-6736(13)60996-4/fulltext

lK, Bryce J. Patterns in coverage of maternal, newborn, and child health interventions: projections of neonatal and under-5 mortality to 2035. *The Lancet* 2013; 382: 1029–1038.



### Contributors





