

# Environmental Mitigation & Monitoring Plans (EMMPs)



GEMS Environmental Compliance-ESDM Training Series

Tanzania • February 2017

#### SESSION OBJECTIVES

- Understand the USAID requirement for ongoing mitigation and monitoring of environmental impacts
- Learn how to "operationalize" IEE and EA conditions as part of project implementation
- Discuss adapting IEE/EA conditions in response to specific field activities and environments
- Review format and preparation of the Environmental Mitigation and Monitoring Plan (EMMP) via case study

#### CONGRATULATIONS...

## WE ARE ALL EXPERTS IN EIA AND USAID ENVIRONMENTAL PROCEDURES!

- Now, we must apply our knowledge of impact assessment and mitigation in a real project setting
  - IEEs (and EAs) are useless unless the conditions environmental management criteria—they establish are implemented!
  - USAID Environmental Procedures therefore require implementation

#### USAID REQUIREMENTS ARE SPECIFIC

#### Life of Project Environmental Compliance:

- Environmental considerations must be taken into account in activity planning.
- No activities may be implemented without approved Reg. 216 environmental documentation.
- Any resulting mitigation and monitoring conditions are:
  - I. written into contract instruments.
  - 2. implemented, and this implementation is monitored

#### USAID IS REQUIRED TO IMPLEMENT AND MONITOR IEE/EA CONDITIONS.

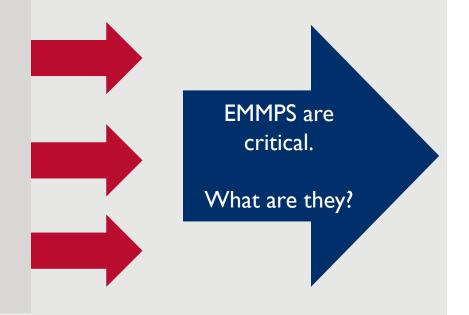
#### What does the ADS say?

Team Leaders and Activity
Managers or COR/AORs must
actively manage and monitor
compliance with any IEE/EA
conditions, modifying or ending
activities not in compliance.
(ADS 202.3.6, 204.3.4 and
303.2.f)

#### IMPLEMENTATION OF IEE/EA CONDITIONS

Practically, implementation & monitoring of mit. & mon. conditions requires that:

- I. USAID communicates applicable IEE/EA conditions to the IP\*
- A Complete Environmental
   Mitigation and Monitoring Plan
   (EMMP) exists
- 3. Project workplans and budgets integrate the EMMP
- 4. Project reporting tracks implementation of the EMMP



\*Except Title II partners, who write their own IEEs.



Carry over only those activities with conditions (e.g. "negative determination with conditions")

2/24/2017

6

#### THE EMMP: A SIMPLE TOOL

#### Basic EMMP template (see EMMP

template provided in training materials)

#### AN EMMP SETS OUT:

- ALL the mitigation measures required by the IEE or EA
- Indicators or criteria for monitoring their implementation
   & effectiveness
- who is responsible for mitigation and monitoring

Carry over from the IEE only those activities with conditions (e.g., "negative determination with conditions") To determine if mitigation is in place and effective

(e.g., visual inspection for leakage around pit latrine; sedimentation at stream crossing, etc.)

For mitigation, and for monitoring and reporting.

(may differ)

Activity	Adverse Impacts	Mitigation Measure	Monitoring Indicators/ Criteria	Monitoring & Reporting Schedule	Responsible Party(ies)

If well specified, excerpt directly from the IEE;
If not well specified in IEE, define in better detail

(e.g., monitor weekly, report in quarterly reports and more frequently under specified conditions)

#### THE EMMP: A FLEXIBLE TOOL

More sophisticated EMMP formats can include:

- I. Budgeting information
  - How much will a mitigation or monitoring measure cost?
  - What is the LOE involved?
- 2. A Monitoring Log section
  - Where mitigation implementation information or monitoring results are recorded
- 3. Other Suggestions?

We will review an EMMP format with these features

## An effective EMMP is specific + realistic

- The EMMP must specify practical mitigation measures
- The EMMP often "translates" IEE conditions that are written in very general terms
- Implementing these conditions requires first translating them into specific mitigation actions

HOW DO WE DO THIS?



For example, WASH-related IEE conditions might state:

"wells shall be sited to minimize the possibility of contamination."

Or even more generally:

"wells shall be sited consistent with good practices."

#### EMMPS BUILD ON STANDARDS & BEST PRACTICE


Determining specific mitigation actions starts with review of appropriate standards or best practice guidance

For our well siting example:

Identify and adopt siting criteria from relevant resources

- The specific mitigation action/ measure in the FMMP is:
  - -"Compliance with project well-siting criteria"—attach this criteria to the EMMP and make a checklist for use by field teams and Monitoring & Evaluation (M&E) staff

#### **HOST-COUNTRY STANDARDS**








USAID SECTOR ENVIRONMENTAL GUIDELINES



## BEST PRACTICE GUIDANCE: WELL SITING CRITERIA

MINIMUM distances from potential sources of contamination for well siting:

- 45m from a preparation or storage area for agrochemicals, fuels, or industrial chemicals
- 25m from cesspools, leaching pits, and dry wells
- 15m from a buried sewer, septic tank, subsurface disposal field, grave animal or poultry yard or building, latrine pit, or other contaminants that may drain into the soil
- More than 45m from a septic tank leach field



LET'S DISCUSS
ANOTHER EXAMPLE:

#### **HEALTH SERVICES CAPACITY & POLICY**

#### IEE stipulates that:

"Capacity building and policy development support to public health delivery and management systems must involve all feasible efforts to assure that these systems:

- address and support proper waste management (including handling, labeling, treatment, storage, transport and disposal of medical waste);
- address and support the capacity of medical facilities for waste management;
- prioritize environmental health considerations."

## To "translate" these IEE conditions, the EMMP will need to:

- identify an appropriate waste management standard; and
- specify what is <u>realistic</u>, given that the project will not have direct control over these systems

## IEE Category: Direct healthcare service delivery: HIV/AIDS and TB services

# Provide service delivery support for HIV/AIDS and TB care, including technical assistance of health care workers and/or delivery agents

Activity

#### **Recommended Determination**

Negative Determination, subject to the following conditions:

- Integrate all feasible efforts to assure that improved healthcare services:
  - Address and support proper waste management (including handling, labeling, treatment, storage, transport and disposal of medical waste)

#### HOW ARE EMMPS BEING REQUIRED?

#### Three mechanisms:

- Technical direction from COR or AOR
- Required by contract/agreement

MORE ABOUT THIS...

 Required by Multi-Year Assistance Program (MYAP) guidance (Title II only)

A key "lesson learned" from 40 years of world-wide EIA experience ... implementation of environmental conditions requires EMMPs that are incorporated in workplans and budgets

#### USAID REQUIREMENTS ARE SPECIFIC PART II

#### LOP Environmental Compliance:

- Environmental considerations must be taken into account in activity planning.
- No activities may be implemented without approved Reg. 216 environmental documentation.
- Any resulting mitigation and monitoring conditions are:
  - I. written into contract instruments.
  - 2. implemented, and this implementation is monitored

USAID IS REQUIRED TO WRITE IEE/EA CONDITIONS INTO AWARDS.

#### WHAT DOES THE ADS SAY?

ADS requires

"incorporating... mitigative measures identified in IEEs [and] EAs into implementation instruments for programs, projects, activities or amendments."

(204.3.4.a.6; also 303.3.6.3e)

#### CURRENT BEST PRACTICE EXCEEDS REQUIREMENT

USAID is increasingly using best-practice environmental compliance language that goes beyond the ADS minimum

New awards and significant modifications are requiring that:

- The partner verifies current and planned activities annually against the scope of the RCE/IEE/EA
- The necessary mechanisms and budget for partner implementation of IEE/EA conditions are in place

#### And new solicitations require that

Proposals address qualifications and proposed approaches to compliance/ ESDM for environmentally complex activities.

To assure that projects do not "creep" out of compliance as activities are modified and added to over their life

#### **SPECIFICALLY:**

- Complete EMMP exists/is developed
- Workplans and budgets integrate the EMMP
- Project reporting tracks EMMP implementation

#### SOURCE OF BEST-PRACTICE LANGUAGE

# Environmental Compliance: Language for Use in Solicitations and Awards (ECL)

- An ADS "Additional Help" document
- Easy step-by-step guidance and "boilerplate" language
- For RFAs/ RFPs/ agreements/ grants/ contracts
- Optional ...
   but its use is strongly encouraged

#### Environmental Compliance: Language for Use in Solicitations and Awards

#### ABOUT THIS LANGUAGE

The following recommended language is for use by Cognizant Technical Officers (CTOs), Activity Managers, Contracting Officers (COs), Mission Environmental Officers (MEOs), Program Officers, BEOs), and other USAID staff involved in solicitations, awards, and activity design and management.

Its purpose is to ensure adequate time is provided for environmental review and that environmental factors and mitigative measures identified in approved environmental impact assessment documentation are incorporated in the design and approval of each program and activity before the Operating Unit, Team, Activity Manager or CTO makes an irreversible commitment of resources for the program or activity. It also is intended to help improve application of USALD's environmental procedures (22 CFR 216 or Regulation 216') to create more sustainable and successful implementation of activities, projects and programs.

- By explicitly enumerating the environmental compliance responsibilities of project implementers, use of this recommended language can help ensure that environmental compliance requirements stemming from the Regulation 216 process are fully integrated into project designs, workplans, and implementation of activities.
- Use of the language also alerts USAID staff and implementing partners early on to the need for a budget to implement environmental compliance measures and to the importance of providing sufficient Regulation 216 technical capacity to implement, monitor, and report on environmental compliance. Doing so is intended to ensure that compliance is maintained throughout design and implementation—over the entire life of a project or program.
- Further, the language contributes to mainstreaming of environmental concerns by integrating
  environmental compliance into USAID's typical project design and implementation processes.

The language can be used in any type of procurement instrument (contracts, cooperative agreements, grants, etc.). Although not explicitly required by ADS 305 for Host Country Contracts, this language also can be used for Host Country solicitations and in Implementation Letters and is especially appropriate when contracting for construction services and technical or professional services.

For greatest benefit, Technical Teams and other USAID staff should review and discuss the recommended language during project design, and modify it, as may be necessary, so it is well-integrated with the program description. Together the CTO, CO, and MEO should identify where and which language to insert based on the type of solicitation and award. For activities that are designed and managed out of AIDW ashington (in Pillar or Regional Bureaus), the BEO would serve a similar technical role as the MEO does at the Mission level. The MEO, REA, BEO, or other trained staff may be able to provide staff training or guidance, if necessary, on use of the language in solicitations and contracting documents.

2

Available from: www.usaid.gov/policy/ads/200/204sac.pdf

Full text of 22 CFR 216 can be found at <a href="http://www.usaid.gov/our\_work/environment/compliance/reg216.pdf">http://www.usaid.gov/our\_work/environment/compliance/reg216.pdf</a>

#### ECL PROMOTES COMPLIANCE + ESDM, AND ...

#### **BENEFITS BOTH MISSION STAFF & PARTNERS:**

#### **USAID MISSION STAFF**

Assures that environmental monitoring and reporting is integrated into routine activity monitoring and reporting; reduces the cost and effort of USAID verification/oversight.

Avoids the effort, costs and loss of good will that come from imposing "corrective compliance" measures after implementation has started.

#### **IMPLEMENTING PARTNERS**

Provides clarity regarding environmental compliance responsibilities

Prevents "unfunded mandates"—
requirements to implement mitigation
and monitoring after activity has
commenced and without additional
budget.

Missions and centrally funded programs are increasingly using the ECL. Partners should expect that future solicitations and awards will incorporate ECL-based environmental compliance language.

#### **HOW ARE EMMPS APPROVED?**

- EMMP must be approved by the project COR or AOR
- EMMP is usually submitted and approved with the project workplan or Performance Management Plan (PMP)
- EMMP may also be submitted with the project IEE (typical for Title II partner MYAP IEEs)
- Sometimes additional review by the MEO or REA



## EMMP EXAMPLE: IRRIGATION REHABILITATION

#### PROJECT BRIEFING:


System reconstructed in early 1980s

Abstracts water from high- level river source and irrigates 140 Ha (2 parcels; valley & hillside lands)

One dam is made of brush, straw, soil, and stone

Other dam is made of stone and soil

Water source is low in salts; risk of soil salinization is minimal



## EMMP EXAMPLE: IRRIGATION REHABILITATION

#### PROJECT BRIEFING:

Existing canals used for many purposes: irrigation, bathing, drinking water, laundry...

At end of the dry season, not enough water for all plots

During heavy rains, canals fill with sediment from hillside erosion—result: not enough water for all plots

No adjacent wetland nor critical wildlife habitat



## EMMP EXAMPLE: IRRIGATION REHABILITATION

#### PROJECT BRIEFING:

- Canals are hand made and carry open water from upstream
- Roads are in poor condition difficult to get crops out
- System maintenance committee is not functional
- Allocation: land registration to receive irrigation water was done in early 1980s; no new plots can be registered (but theft from the system is possible)



THERE ARE MANY BASELINE ISSUES THAT ARE NOT IMPACTS OF THE REHABILITATION, BUT SHOULD BE ADDRESSED IN THE EMMP

## EXCERPT OF IMPACTS/BASELINE ISSUES AND MITIGATIONS

## EMMP EXAMPLE: IRRIGATION REHABILITATION

SUB-ACTIVITY OR COMPONENT	DESCRIPTION OF ADVERSE IMPACT/BASELINE ISSUE	MITIGATION MEASURES	#		
Dam & primary canals re-construction	Flooding of irrigated areas/ damage to system during high-flow events	Design so that excess of water won't damage systems (excess flow diversion, removable dam etc)			
/replacement & subsequent	Soil erosion from hillsides and secondary/tertiary canals	Install & properly operate flow regulation structures for secondary canals			
operation		Protect upper slope with fruit trees (mangoes, citrus, avocado) and native forest trees			
	Water losses (from evaporation and	Line primary canals with concrete			
	leaching but also from canal blockage from dirt, debris etc)	Train water committee on heavy rain after-maintenance			
	Health issue (drinking irrigation water because it appears cleaner)	Community education on water quality/use/management Water committee to enforce use restrictions			
	Water contamination from animals, construction	Provide separate water points for construction washing stations and animal watering			
	Social impact of inequality of water use increasing # of people using the water	-Existing water committee reinforcement -Land Registration			
Road rehabilitation:	Increased Deforestation (due to increased ease of access)	Work with local officials to control deforestation	9		
bridges & drainage works	Increased sedimentation from enhanced road drainage	Sedimentation control (silt screen and hay bails- local weeds)	10		

#### AND FINALLY...THE EMMP ITSELF

(USES A TITLE II FORMAT THAT INCLUDES A MONITORING RESULTS LOG.)



## EXCERPT OF EMMP AND MONITORING LOG

## EMMP EXAMPLE: IRRIGATION REHABILITATION

MITIGATION MEASURE	RESPONSIBLE PARTY	MONITORING SCHEME			EST. COST	MONITORING LOG		
		INDICATORS	DATA SOURCE/ METHOD	HOW OFTEN		DATE	RESULT	FOLLOW- UP
2. Install & properly operate canallevel flow regulation structures	Project agricultural technician	<ul> <li># of doors and other flow-control structures installed</li> <li>% of Ha. under flow control</li> <li>% of secondary &amp; tertiary canals showing significant erosion damage after each growing season</li> </ul>	Reports Field visit	Quarterly				
3. Protect upper slope with fruit (mangoes, citrus, avocado) and forest trees	Project agricultural technician	# of trees planted and survived  • % of at-risk upper slope land protected  • total m3 of sediment removed from canals over each rainy season.	Reports Field visit Comparison with baseline information	Quarterly /Annual				
4. Line primary canals with concrete	Engineering Contractor	<ul><li>% of primary canals lined with concrete.</li><li># of additional hectares irrigated</li></ul>	Reports Field visit Comparison with baseline information	Quarterly				25

